

# 2019 CATALOG & PRICE GUIDE



# HOSHIZAKI. BEYOND STRONG.

EFFECTIVE: January 1, 2019 | REVISED: February 19, 2019

### ICE EQUIPMENT

### REFRIGERATION

ICE MACHINE MODEL CODE & USAGE GUIDE	3	SUSHI CASES	41
TYPES OF ICE	4	STEELHEART FEATURES & BENEFITS	42
CUBER SERIES	5	REFRIGERATION MODEL CODE	43
Undercounter Cubers with Built-In Bins	6-7		
KM <i>Edge</i> Crescent Cubers	8 -14	STEELHEART SERIES	45
KM <i>Edge</i> & KM Crescent Cubers (Dispenser)	15	Upright Refrigerators & Freezers 45	-48
KM <i>Edge</i> Low Profile Crescent Cubers	16	Oprigit Horitgoratoro & 17002010	.0
KM <i>Edge</i> Crescent Cubers - Serenity Series	17-18	Compact Undercounter Refrigerator	49
IM Square Cubers	19	Undercounter Refrigerators & Freezers 50	-52
FLAKER / CUBELET SERIES	20	Undersounter Defrigerators with Drawers	53
Undercounter Flakers with Built-In Bins	20-21	Undercounter Refrigerators with Drawers	55
Flakers	21-22	Undercounter Freezers with Drawers	54
Undercounter Cubelet Ice Machines		Worldon Defrigerators 9 Francisco	EC
with Built-In Bins	23	Worktop Refrigerators & Freezers 55	-56
Cubelet Ice Machines	23-25	Worktop Refrigerators & Freezer with Drawers 57	-59
Cubelets - Serenity Series	26	Prep Tables - Sandwich Top Refrigerators 60	)-61
DISPENSER SERIES	27	Prep Tables - Sandwich Top Refrigerators with Drawers	62
DCM Series	27-28		
DCM Opti-Serve™ Series	28-30	Prep Tables - Mega Top Refrigerators 63	-64
DB Series	30	Prep Tables - Mega Top Refrigerators with Drawers 65	5-66
DKM Series, DM Series	31	Trop radios integration ignition with Branois	
		Prep Tables - Pizza Refrigerators	67
ICE STORAGE BINS	32-33	Prep Tables - Pizza Refrigerators with Drawers	68
DISPENSER STANDS	34	Drawer / Door Combinations	69
HCD ICE BAGGING SYSTEM	34	Refrigerated Equipment Stands	70
TOP KIT MATRIX	35	BACK BAR REFRIGERATION 71	-74
REMOTE CONDENSER SERIES	36-38	GLASS DOOR MERCHANDISERS	75
WATER FILTRATION	39	REFRIGERATION ACCESSORIES	76
OZONE DEVICE	40		

Terms and Conditions Specifications are subject to change without notice. All rights reserved by HOSHIZAKI AMERICA, INC.



#### HOSHIZAKI, BEYOND STRONG.

It's the promise of reliability... and the peace of mind that comes with it. It's performing beyond expectations...with relentless durability and sustainability. It's knowing that we've already thought about your future and can endure at the next level.





#### HEADQUARTERS FOR THE AMERICAS

**HOSHIZAKI AMERICA**, **INC.**, with corporate headquarters in Peachtree City, Georgia, and a second manufacturing facility in Griffin, Georgia, operates some of the most automated production facilities in the industry. Using state-of-the-art technology, every HOSHIZAKI unit is run-tested at each factory, and undergoes rigorous quality performance tests. HOSHIZAKI offers advanced training seminars at our headquarters and basic training programs across the country for both service representatives and customers.





### DID YOU KNOW?

- **HOSHIZAKI** is the world's largest manufacturer of commercial ice equipment, employing over 11,800 people.
- **HOSHIZAKI** is the world's largest manufacturer of commercial refrigerated food service equipment with sales of over \$2.5 billion serving customers in 60 nations.
- HOSHIZAKI operates plants worldwide including two in the USA, three in Japan, one each in England and China.
- In expansion to a full-service kitchen equipment company, **HOSHIZAKI** acquired Lancer Corporation in 2006, GRAM Commercial A/S in 2008, and both Jackson and Macom in 2013.
- HOSHIZAKI is certified in ISO-9001 and ISO-14001
  - being the first and only food service equipment manufacturer to achieve ISO-14001.

• HOSHIZAKI was awarded "Partner Of The Year - Sustained Excellence" by Energy Star.





# WARRANTY

### EFFECTIVE: January 1, 2019

Supersedes all previous price lists

### TERMS and CONDITIONS

Prices are F.O.B. Factory. All prices and specifications are subject to change without notice. HOSHIZAKI reserves the right to determine point of shipment.

**TERMS:** Terms are such as the Company may extend to the purchaser.

**LOST OR DAMAGED SHIPMENTS:** Whenever seller shall deliver or cause to be delivered to a common carrier any goods ordered by consignee, whether the particular common carrier shall have been designated in the shipping instructions of the consignee or not, seller shall not be responsible for any delays or damage in shipment and the common carrier to which seller shall deliver goods shipped to the consignee is hereby declared to the agent of the consignee. Therefore it is the responsibility of the consignee to file claim with the carrier for lost or damaged shipments.

#### WARRANTY

All units to be free from manufacturing defects, covered by:

#### KM / KMEdge Series Cubers / IM Series Cubers / DKM Ice Machine & Dispenser and DB / DM Hotel / Motel Dispensers

3-Year - Parts & Labor on entire machine & DB / DM Dispenser

5-Year - Parts & Labor on Evaporator, Parts on Compressor, Air-Cooled Condenser Coil

#### AM-50 Series Cubers & C-80 Flakers

2-Year - Parts & Labor on entire machine

#### Flakers and Cubelet Ice Machines, DCM Ice & Water Dispensers

3-Year - Parts & Labor on entire machine.

5-Year - Parts on Compressor and Air-Cooled Condenser Coil

#### **Bins & Water Dispensers**

3-Year - Parts & Labor on Slope Front Bins

5-Year - Parts & Labor on Large Upright Bin Models

#### **Countertop Refrigerated Display Cases**

1-Year - Parts & Labor on entire machine

2-Year - Parts & Labor on Compressor, Evaporator, Air-Cooled Condenser

5-Year - Parts on Compressor, Air-Cooled Condenser

#### **Accessories**

90 Day - Parts only

1-Year - HS-5061 Drain Pump (Beckett Brand) - Parts & Labor

1-Year - Water Filter System & Replaceable Elements

#### Warranty

Warranty valid in United States, Canada, Puerto Rico, & U.S. Territories only. Contact Factory for warranty in other countries. Refer to manufacturer's full warranty for complete details. Suggested List Prices are intended only as a guide. This does not restrict the price seller may establish due to market conditions.

### AGENCY LISTINGS and MARKS

















# ICE MACHINE MODEL NUMBER IDENTIFICATION CODE



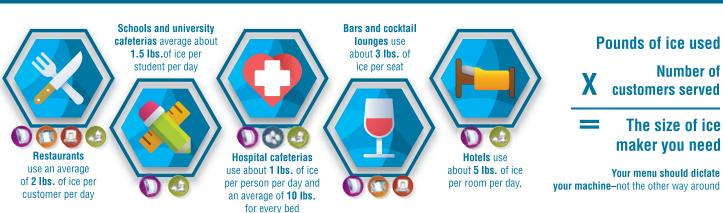
	<u>F - 450 M A</u>	<u>J</u>	<u>-</u> (C)
Series Identification - KM /D/H/L/S DKM AM F C / FS / FD DCM IM	Crescent Ice Machine Crescent Ice Machine/Dispenser "Top Hat" Ice Machine Flaker Ice Machine Cubelet Ice Machine Cubelet Ice Machine/Dispenser Square Cube Ice Machine		denotes Cubelet Ice Machine
•	hours —		<u>F-450MAJ-C</u>
Configuration ————B M S	Icemaker with Built-In Storage Modular Icemaker Stackable Icemaker		Flaker 450 lbs./24-hrs.
A W R L	Air-Cooled Condenser Water-Cooled Condenser Remote Air-Cooled Condenser Low Side / Serenity Series		Modular Air-Cooled Series Modification (J) Single Phase
Series Modification –	Changes and improvements noted by next letter of the alphabet		Cubelet Ice
Electrical Phase ——			





# **HOW MUCH ICE DO YOU NEED?**

Before choosing an ice maker, take a look at how many customers you serve and what type of ice you will need





# TYPES OF ICE

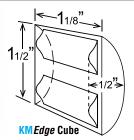


### Crescent Cube - Individual, hard, clear, crescent shape

#### **Ice Equipment Models:**

KM KMD
KML KMS
KMH DKM models



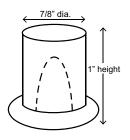


### "Top Hat" Cube - Individual, hard, clear, round shape

**Ice Equipment Models:** 

AM models





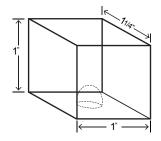


### Square Cube - Individual, hard, clear, square shape

**Ice Equipment Models:** 

IM models







### Cubelet - Chewable, soft, light, small pellet shape

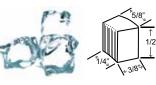
#### **Ice Equipment Models:**

C

FD-C

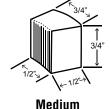
F-C FS-C

DCM models



Mini

Small



iliali i



**Ice Equipment Models:** 

F models



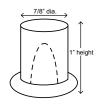




# CUBER SERIES



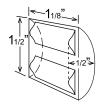
### Features & Benefits of the AM Cuber



- · Attractive stainless steel finish
- Individual top-hat style cubes eliminates clumping and allow for easy filling of glass
- AM Series Cubers were designed with fewer moving parts, which contribute to its long life and dependability
- Compact size (less than 34 inches), undercounter design, swing style reversible door, and UL approval for outdoor use, expand the possibilities where this machine can be installed
- Front in and front out airflow allows unit to be built into cabinetry without additional ventilation
- Ice making compartment can be easily disassembled for cleaning
- Door system is designed to accommodate custom cabinetry
- ADA Compliant



### Features & Benefits of the KM Cuber



#### **KM** EDGE DESIGN

- Benefits include increased productivity and energy savings, even in harsh water conditions
- The KMEdge Cuber Series features an attractive stainless steel finish with the simplest ice making system in the industry
- The exclusive dual-sided stainless steel evaporator has oval-shaped copper refrigerant tubing for the most efficient heat exchange
- HOSHIZAKI's evaporator design freezes the purest water, washing most of the minerals and impurities down the drain; resulting in individual, crystal clear crescent cubes
- Not affected by caustic water, therefore no plating to peel or flake and no plastic to crack



 CycleSaver<sup>™</sup> design allows production of the same amount of ice in half the cycles of other ice machines. Fewer moving parts and cycles means dependability, longer machine life and energy savings!



 EverCheck™ control board sounds an audible warning when service is needed



• Contains H-GUARD Plus® Antimicrobial Agent





### CUBER Self Contained

### AM-50BAJ







### Undercounter AM Cubers with Built-In Bins

Dimensions: 14 7/8"W X 22 5/8"D X 33 1/2"H The ADA compliant machine dimensions are 147/8"W x 225/8"D x 311/2" H

Self-Contained Bin Storage Capacity Up to 22 Lbs.

Model Number	Condenser	Lbs. of Ice per 24 hours 90°A / 70°W	Lbs. of Ice per 24 hours 70°A / 50°W	Electrical	kWh per 100 Lbs.	Shipping Weight	List F.O.B. Griffin
AM-50BAJ	Air-Cooled	35	51	115V/60/1	10.4	97 Lbs.	\$3,690
AM-50BAJ-DS <sup>†</sup>	Air-Cooled	35	51	115V/60/1	10.4	97 Lbs.	\$3,840
AM-50BAJ-AD*	Air-Cooled	34	55	115V/60/1	9.9	99 Lbs.	\$3,920
AM-50BAJ-ADDS*†	Air-Cooled	34	55	115V/60/1	9.9	99 Lbs.	\$4,020

DS Door Reversal Part (Order as a Service Part) Accessories: HS-0229

HS-5061 Drain Pump (Beckett Brand) 1 Year Warranty - Parts & labor (Order as Accessory) \$620 HS-0182 \$242 Side Trim Kit HS-2133 2" Top Spacer Kit available \$175 H9320-51 Recommended Water Filtration - Single Configuration \$365







UL approved for outdoor use

†DS Models - Wood Door System (Designed to accommodate custom cabinetry)

\*ADA compliant

### KM-80BAJ





### Undercounter KMEdge Cuber with Built-In Bin

Dimensions: 17 3/4"W X 24"D X 39"H (6" Legs Included)

**Self-Contained Bin Storage** Capacity Up to 38 Lbs.<sup>†</sup>

\$620

\$365

Model Number	Condenser	Lbs. of Ice per 24 hours 90°A / 70°W	Lbs. of Ice per 24 hours 70°A / 50°W	Electrical	kWh per 100 Lbs.	Shipping Weight	List F.O.B. Griffin
KM-80BAJ*	Air-Cooled	60	86	115V/60/1	7.95	123 Lbs.	\$3,290

Drain Pump (Beckett Brand) 1 Year Warranty - Parts & labor (Order as Accessory) **H9320-51** Recommended Water Filtration - Single Configuration











†Rated in accordance with AHRI Standard 820(I-P). Capacity based on 100% of total volume x 30 lb/ft3 average density of ice.

\*ENERGY STAR qualified

### KM-115BAJ





### Undercounter KMEdge Cuber with Built-In Bin

Dimensions: 23 3/4"W X 24"D X 39"H (6" Legs Included)

Self-Contained Bin Storage Capacity Up to 53 Lbs.†

Model Number	Condenser	Lbs. of Ice per 24 hours 90°A / 70°W	Lbs. of Ice per 24 hours 70°A / 50°W	Electrical	kWh per 100 Lbs.	Shipping Weight	List F.O.B. Griffin
KM-115BAJ*	Air-Cooled	102	116	115V/60/1	8.1	146 Lbs.	\$3,700

Drain Pump (Beckett Brand) 1 Year Warranty - Parts & labor (Order as Accessory)

**H9320-51** Recommended Water Filtration - Single Configuration

\$620 \$365











\*Rated in accordance with AHRI Standard 820(I-P). Capacity based on 100% of total volume x 30 lb/ft3 average density of ice.

\*ENERGY STAR qualified





### **KM-160B** J





### Undercounter KMEdge Cuber with Built-In Bin

Dimensions: 23 3/4"W X 28 1/4"D X 39"H (6" Legs Included)

Self-Contained Bin Storage Capacity Up to 78 Lbs.†

Model Number	Condenser	Lbs. of Ice per 24 hours 90°A / 70°W	Lbs. of Ice per 24 hours 70°A / 50°W	Electrical	kWh per 100 Lbs.	Shipping Weight	List F.O.B. Griffin
KM-160BAJ	Air-Cooled	130	162	115V/60/1	8.3	159 Lbs.	\$4,140
KM-160BWJ	Water-Cooled	147	157	115V/60/1	6.2	163 Lbs.	\$4,140

Accessories: H9320-51 Recommended Water Filtration - Single Configuration

\$365









†Rated in accordance with AHRI Standard 820(I-P). Capacity based on 100% of total volume x 30 lb/ft³ average density of ice.

#### KM-230BAJ





### Undercounter KMEdge Cuber with Built-In Bin

Dimensions: 24"W X 28"D X 39"H (6" Legs Included)

Self-Contained Bin Storage Capacity Up to 80 Lbs.†

Model Number	Condenser	Lbs. of Ice per 24 hours 90°A / 70°W	Lbs. of Ice per 24 hours 70°A / 50°W	Electrical	kWh per 100 Lbs.	Shipping Weight	List F.O.B. Griffin
KM-230BAJ	Air-Cooled	165	230	115V/60/1	7.78	165Lbs.	\$4,490

Accessories: H9320-51 Recommended Water Filtration - Single Configuration

\$365









†Rated in accordance with AHRI Standard 820(I-P). Capacity based on 100% of total volume x 30 lb/ft3 average density of ice.

### KM-300B J





### Undercounter KMEdge Cuber with Built-In Bin

Dimensions: 30"W X 28"D X 39"H (6" Legs Included)

Self-Contained Bin Storage Capacity Up to 100 Lbs.†

Model Number	Condenser	Lbs. of Ice per 24 hours 90°A / 70°W	Lbs. of Ice per 24 hours 70°A / 50°W	Electrical	kWh per 100 Lbs.	Shipping Weight	List F.O.B. Griffin
KM-300BAJ	Air-Cooled	210	295	115V/60/1	7.02	187 Lbs.	\$5,150
KM-300BWJ	Water-Cooled	230	265	115V/60/1	4.90	187 Lbs.	\$5,150

Accessories: H9320-51 Recommended Water Filtration - Single Configuration

\$365









†Rated in accordance with AHRI Standard 820(I-P). Capacity based on 100% of total volume x 30 lb/ft³ average density of ice.



### KM-350M\_J





### **KM***Edge* X Series Cubers

Ice Machine Dimensions: 22"W X 27 3/8"D X 28"H

Model Number	Condenser	Lbs. of Ice per 24 hours 90°A / 70°W	Lbs. of Ice per 24 hours 70°A / 50°W	Electrical	kWh per 100 Lbs.	Shipping Weight	List F.O.B. Griffin
KM-350MAJ*	Air-Cooled	393	489	115V/60/1	5.4	145 Lbs.	\$5,070
KM-350MWJ	Water-Cooled	383	414	115V/60/1	4.9	146 Lbs.	\$5,070

Accessories: H9320-51 Recommended Water Filtration - Single Configuration

**HS-5426** Tamper Proof Kit - Air Cooled Units **HS-5427** Tamper Proof Kit - Water Cooled Units

**—** • •



















\$432 \$432

Dimensions shown in W x D x H include Bins. See TOP KIT MATRIX (pg 35) for top kit options based on bin size.

### **KM-515MAH-E**





### **KM***Edge* Cubers

Ice Machine Dimensions: 22"W X 27 3/8"D X 30 5/16"H

Model Number	Condenser	Lbs. of Ice per 24 hours 90°A / 70°W	Lbs. of Ice per 24 hours 70°A / 50°W	Electrical	kWh per 100 Lbs.	Shipping Weight	List F.O.B. Griffin
KM-515MAH-E	Air-Cooled	185	233	220-240/50/1	7.1	79 Kg.	\$5,750

Accessories: H9320-51 Recommended Water Filtration - Single Configuration

\$365









"E" suffix designates 50 hertz models

\*ENERGY STAR qualified











22 x 32 1/2 x 76 5/16 30 x 32 1/2 x 76 5/16 44 x 32 1/2 x 76 5/16 48 x 32 1/2 x 76 5/16 52 x 32 1/2 x 76 5/16



### KM-520M\_J





### **KM***Edge* X Series Cubers

Ice Machine Dimensions: 22"W X 27 3/8"D X 28"H

Model Number	Condenser	Lbs. of Ice per 24 hours 90°A / 70°W	Lbs. of Ice per 24 hours 70°A / 50°W	Electrical	kWh per 100 Lbs.	Shipping Weight	List F.O.B. Griffin
KM-520MAJ*	Air-Cooled	480	556	115V/60/1	4.7	151 Lbs.	\$5,750
KM-520MWJ	Water-Cooled	444	474	115V/60/1	4.7	150 Lbs.	\$5,750
KM-520MRJ*†	Remote A-C	495	547	115V/60/1	4.8	142 Lbs.	\$5,650

Accessories: H9320-52 Recommended Water Filtration - Twin Configuration

**HS-5426** Tamper Proof Kit - Air Cooled Units **HS-5427** Tamper Proof Kit - Water Cooled Units

















\$625

\$432

Dimensions shown in W x D x H include Bins. See TOP KIT MATRIX (pg 35) for top kit options based on bin size.

### **KM-660M** J



### **KM***Edge* X Series Cubers

Ice Machine Dimensions: 22"W X 27 3/8"D X 28"H

Model Number	Condenser	Lbs. of Ice per 24 hours 90°A / 70°W	Lbs. of Ice per 24 hours 70°A / 50°W	Electrical	kWh per 100 Lbs.	Shipping Weight	List F.O.B. Griffin
KM-660MAJ	Air-Cooled	562	630	115V/60/1	5.4	176 Lbs.	\$6,680
KM-660MWJ	Water-Cooled	668	669	115V/60/1	4.3	150 Lbs.	\$6,680
KM-660MRJ†	Remote A-C	602	646	115V/60/1	5.6	142 Lbs.	\$6,460
Model Number	Condenser	Kgs. of Ice per 24 hours 32°A / 21°W	Kgs. of Ice per 24 hours 21°A / 10°W	Electrical	kWh per 45 Kgs.	Shipping Weight	List F.O.B. Griffin
KM-660MAJ-E	Air-Cooled	262	280	220-240/50/1	4.9	68 Kg.	\$6,680

Accessories: H9320-52 Recommended Water Filtration - Twin Configuration

**HS-5426** Tamper Proof Kit - Air Cooled Units **HS-5427** Tamper Proof Kit - Water Cooled Units









†Use URC-5F Condenser for Remote Air-Cooled Unit

\*ENERGY STAR qualified

"E" suffix designates 50 hertz models











\$432



### KM-901M\_J



### **KM***Edge* Cubers

Ice Machine Dimensions: 30"W X 27 3/8"D X 32 1/2"H

Ф		
	Total Villa	
	344	١

Model Number	Condenser	Lbs. of Ice per 24 hours 90°A / 70°W	Lbs. of Ice per 24 hours 70°A / 50°W	Electrical	kWh per 100 Lbs.	Shipping Weight	List F.O.B. Griffin
KM-901MAJ	Air-Cooled	753	905	208-230V/60/1	5.0	260 Lbs.	\$8,730
KM-901MWJ	Water-Cooled	870	950	208-230V/60/1	4.5	249 Lbs.	\$8,730
KM-901MRJ*	Remote A-C	853	904	208-230V/60/1	4.5	250 Lbs.	\$8,630
KM-901MRJ3*	Remote A-C	830	927	208-230/60/3	5.4	258 Lbs.	\$8,730

Recommended Water Filtration - Twin Configuration

HS-5245 Tamper Proof Kit - Air Cooled Units Tamper Proof Kit - Water Cooled Units HS-5246

















\$485

\$485

<sup>†</sup>Use URC-14F Condenser for Remote Air-Cooled Unit

Dimensions shown in W x D x H include Bins. See TOP KIT MATRIX (pg 35) for top kit options based on bin size.

### KM-1100M\_J





### **KM***Edge* Cubers

Ice Machine Dimensions: 30"W X 27 3/8"D X 32 1/2"H

Model Number	Condenser	Lbs. of Ice per 24 hours 90°A / 70°W	Lbs. of Ice per 24 hours 70°A / 50°W	Electrical	kWh per 100 Lbs.	Shipping Weight	List F.O.B. Griffin
KM-1100MAJ	Air-Cooled	935	1087	208-230V/60/1	4.9	290 Lbs.	\$10,100
KM-1100MWJ	Water-Cooled	1006	1073	208-230V/60/1	4.0	280 Lbs.	\$10,100
KM-1100MRJ	Remote A-C	1030	1156	208-230V/60/1	4.5	272 Lbs.	\$10,000
Model Number	Condenser	Kgs. of Ice per 24 hours 32°A / 21°W	Kgs. of Ice per 24 hours 21°A / 10°W	Electrical	kWh per 45 Kgs.	Shipping Weight	List F.O.B. Griffin
KM-1100MAJ50	Air-Cooled	356	464	220-240V/50/1	5.7	136 Kg.	\$10,100

Accessories: H9320-52 Recommended Water Filtration - Twin Configuration


Tamper Proof Kit - Air Cooled Units HS-5245 HS-5246 Tamper Proof Kit - Water Cooled Units



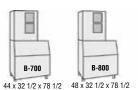


†Use URC-14F Condenser for Remote Air-Cooled Unit

"50" suffix designates 50 hertz models









\$625 \$485

\$485



### KM-1301S\_J



### **KM***Edge* Cubers

Ice Machine Dimensions: 48"W X 27 3/8"D X 27 3/8"H



Model Number	Condenser	Lbs. of Ice per 24 hours 90°A / 70°W	Lbs. of Ice per 24 hours 70°A / 50°W	Electrical	kWh per 100 Lbs.	Shipping Weight	List F.O.B. Griffin
KM-1301SAJ	Air-Cooled	1301	1365	208-230V/60/1	4.27	338 Lbs.	\$11,160
KM-1301SWJ	Water-Cooled	1230	1247	208-230V/60/1	3.76	335 Lbs.	\$11,160
KM-1301SRJ	Remote A-C	1260	1400	208-230V/60/1	4.28	339 Lbs.	\$11,040
KM-1301SAJ3*	Air-Cooled	1350	1427	208-230V/60/3	3.95	338 Lbs.	\$11,270
KM-1301SWJ3	Water-Cooled	1355	1360	208-230V/60/3	3.25	335 Lbs.	\$11,270
KM-1301SRJ3*	Remote A-C	1330	1433	208-230V/60/3	3.83	339 Lbs.	\$11,160
Model Number	Condenser	Kgs. of Ice per 24 hours 32°A / 21°W	Kgs. of Ice per 24 hours 21°A / 10°W	Electrical	kWh per 45 Kgs.	Shipping Weight	List F.O.B. Griffin
KM-1301SAJ-E	Remote A-C	501	624	220-240/50/1*	4.5	154 Kgs.	\$11,740

Accessories: H9320-53 Recommended Water Filtration - Triple Configuration

HS-5252 Tamper Proof Kit - Air Cooled Units

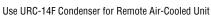
HS-5253 Tamper Proof Kit - Water Cooled Units \$870 \$535 \$535











"E" suffix designates 50 hertz models

\*ENERGY STAR qualified







Dimensions shown in W x D x H include Bins. See TOP KIT MATRIX (pg 35) for top kit options based on bin size.

### KM-1340M J



### **KM***Edge* Cubers

Ice Machine Dimensions: 30"W X 27 3/8"D X 41 1/2"H



Model Number	Condenser	Lbs. of Ice per 24 hours 90°A / 70°W	Lbs. of Ice per 24 hours 70°A / 50°W	Electrical	kWh per 100 Lbs.	Shipping Weight	List F.O.B. Griffin
KM-1340MAJ	Air-Cooled	1089	1275	208-230V/60/1**	4.81	315 Lbs.	\$11,490
KM-1340MWJ	Water-Cooled	1280	1323	208-230V/60/1**	3.6	315 Lbs.	\$11,490
KM-1340MRJ	Remote A-C	1177	1371	208-230V/60/1**	4.54	289 Lbs.	\$11,390
KM-1340MRJ3*	Remote A-C	1266	1428	208-230V/60/3*	4.16	289 Lbs.	\$11,490

Accessories: \*\*HS-5030 Transformer Kit - 4 wire to 3 wire (eliminates need for dedicated neutral)

H9320-52 Recommended Water Filtration - Twin Configuration

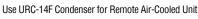
\$165 \$625











\*ENERGY STAR qualified









30 x 32 1/2 x 87 1/2 44 x 32 1/2 x 87 1/2 48 x 32 1/2 x 87 1/2 52 x 32 1/2 x 87 1/2 Dimensions shown in W x D x H include Bins. See TOP KIT MATRIX (pg 35) for top kit options based on bin size.



### **KM-1601MRJ**



### **KM***Edge* Cubers

Ice Machine Dimensions: 30"W X 27 3/8"D X 41 5/8"H

Model Number	Condenser	Lbs. of Ice per 24 hours 90°A / 70°W	Lbs. of Ice per 24 hours 70°A / 50°W	Electrical	kWh per 100 Lbs.	Shipping Weight	List F.O.B. Griffin
KM-1601MRJ	Remote A-C	1550	1594	208-230V/60/1**	4.35	316 Lbs.	\$13,550
KM-1601MRJ3	Remote A-C	1550	1653	208-230V/60/3	4.09	316 Lbs.	\$13,660

Accessories: \*\*HS-5030 Transformer Kit - 4 wire to 3 wire (eliminates need for dedicated neutral)
H9320-52 Recommended Water Filtration - Twin Configuration

\$165 \$625







Use URC-22F Condenser for Remote Air-Cooled Unit







30 x 32 1/2 x 87 1/2 44 x 32 1/2 x 87 1/2

2 48 x 32 1/2 x 87 1/2

52 x 32 1/2 x 87 1/2

Dimensions shown in W x D x H include Bins. See TOP KIT MATRIX (pg 35) for top kit options based on bin size.

### KM-1601S J



### **KM***Edge* Cubers

Ice Machine Dimensions: 48"W X 27 3/8"D X 27 3/8"H



Model Number	Condenser	Lbs. of Ice per 24 hours 90°A / 70°W	Lbs. of Ice per 24 hours 70°A / 50°W	Electrical	kWh per 100 Lbs.	Shipping Weight	List F.O.B. Griffin
KM-1601SAJ	Air-Cooled	1433	1513	208-230V/60/1**	4.24	315 Lbs.	\$13,270
KM-1601SWJ	Water-Cooled	1650	1660	208-230V/60/1**	3.30	360 Lbs.	\$13,270
KM-1601SRJ*	Remote A-C	1600	1640	208-230V/60/1**	3.96	350 Lbs.	\$13,160
KM-1601SAJ3	Air-Cooled	1414	1513	208-230V/60/3	4.40	315 Lbs.	\$13,370
KM-1601SWJ3	Water-Cooled	1660	1671	208-230V/60/3	3.32	360 Lbs.	\$13,500
KM-1601SRJ3	Remote A-C	1600	1635	208-230V/60/3	4.14	350 Lbs.	\$13,370

Accessories: \*\*HS-5030 Transformer Kit - 4 wire to 3 wire (eliminates need for dedicated neutral)
H9320-52 Recommended Water Filtration - Twin Configuration

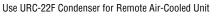
**HS-5252** Tamper Proof Kit - Air Cooled Units **HS-5253** Tamper Proof Kit - Water Cooled Units \$165 \$625 \$535 \$535











\*ENERGY STAR qualified







48 x 32 1/2 x 73 3/8 48 x 32 1/2 x 101 3/4 52 x 32 1/2 x 73 3/8 52 x 32 1/2 x 101 3/4



\$165

\$625

\$600

\$600

### KM-1900S J



### **KM***Edge* Cubers

Ice Machine Dimensions: 48"W X 27 3/8"D X 36 7/16"H



Model Number	Condenser	Lbs. of Ice per 24 hours 90°A / 70°W	Lbs. of Ice per 24 hours 70°A / 50°W	Electrical	kWh per 100 Lbs.	Shipping Weight	List F.O.B. Griffin
KM-1900SAJ*	Air-Cooled	1675	1875	208-230V/60/1**	3.9	415 Lbs.	\$14,160
KM-1900SWJ	Water-Cooled	1875	1880	208-230V/60/1**	3.2	415 Lbs.	\$14,160
KM-1900SRJ*	Remote A-C	1700	1933	208-230V/60/1**	3.9	415 Lbs.	\$14,040
KM-1900SAJ3*	Air-Cooled	1675	1865	208-230V/60/3	3.9	415 Lbs.	\$14,330
KM-1900SWJ3	Water-Cooled	1875	1880	208-230V/60/3	3.2	415 Lbs.	\$14,330
KM-1900SRJ3*	Remote A-C	1700	1933	208-230V/60/3	3.9	415 Lbs.	\$14,270

Accessories:

Transformer Kit - 4 wire to 3 wire (eliminates need for dedicated neutral)

Recommended Water Filtration - Twin Configuration H9320-52

HS-5254 Tamper Proof Kit - Air Cooled Units

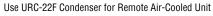
HS-5255 Tamper Proof Kit - Water Cooled Units



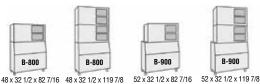








\*ENERGY STAR qualified



Dimensions shown in W  $\times$  D  $\times$  H include Bins. See TOP KIT MATRIX (pg 35) for top kit options based on bin size.

### KM-2200S\_J3





### **KM***Edge* Cubers

Ice Machine Dimensions: 48"W X 27 3/8"D X 36 7/16"H

Model Number	Condenser	Lbs. of Ice per 24 hours 90°A / 70°W	Lbs. of Ice per 24 hours 70°A / 50°W	Electrical	kWh per 100 Lbs.	Shipping Weight	List F.O.B. Griffin
KM-2200SWJ3	Water-Cooled	2200	2221	208-230V/60/3	3.11	440 Lbs.	\$17,820
KM-2200SRJ3*	Remote A-C	2075	2206	208-230V/60/3	3.75	440 Lbs.	\$17,720

Accessories: H9320-52 Recommended Water Filtration - Twin Configuration

Tamper Proof Kit - Water Cooled Units HS-5255









Use URC-22F Condenser for Remote Air-Cooled Unit \*ENERGY STAR qualified







\$625

\$600

 $48 \times 32 \ 1/2 \times 82 \ 7/16 \qquad 48 \times 32 \ 1/2 \times 119 \ 7/8 \qquad 52 \times 32 \ 1/2 \times 82 \ 7/16 \qquad 52 \times 32 \ 1/2 \times 119 \ 7/8$ 



### KM-2600S\_J3



### **KM***Edge* Cubers

Ice Machine Dimensions: 48"W X 27 3/8"D X 36 7/16"H



Model Number	Condenser	Lbs. of Ice per 24 hours 90°A / 70°W	Lbs. of Ice per 24 hours 70°A / 50°W	Electrical	kWh per 100 Lbs.	Shipping Weight	List F.O.B. Griffin
KM-2600SWJ3	Water-Cooled	2480	2482	208-230V/60/3	3.6	440 Lbs.	\$19,510
KM-2600SRJ3*	Remote A-C	2580	2617	208-230V/60/3	3.61	440 Lbs.	\$18,730

Accessories: H9320-53 Recommended Water Filtration - Triple Configuration Tamper Proof Kit - Water Cooled Units

\$870 \$600

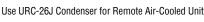


\*ENERGY STAR qualified















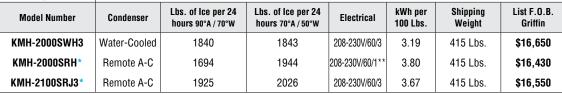
Dimensions shown in W x D x H include Bins. See TOP KIT MATRIX (pg 35) for top kit options based on bin size.

### KMH-2000S H



### **KM Cubers**

Ice Machine Dimensions: 36"W X 40"D X 36 7/16"H



Accessories: \*\*HS-5030 Transformer Kit - 4 wire to 3 wire (eliminates need for dedicated neutral) \$165 H9320-52 Recommended Water Filtration - Twin Configuration \$625









Use URC-22F Condenser for Remote Air-Cooled Unit

\*ENERGY STAR qualified

### KMD-410M\_H





### **KM Cubers**

Ice Machine Dimensions: 22"W X 24"D X 24"H

Model Number	Condenser	Lbs. of Ice per 24 hours 90°A / 70°W	Lbs. of Ice per 24 hours 70°A / 50°W	Electrical	kWh per 100 Lbs.	Shipping Weight	List F.O.B. Griffin
KMD-410MAH	Air-Cooled	324	415	115-120V/60/1	5.8	161 Lbs.	\$5,390
KMD-410MWH	Water-Cooled	382	440	115-120V/60/1	4.3	163 Lbs.	\$5,390

Accessories: H9320-51 Recommended Water Filtration - Single Configuration

\$365











22 x 30 1/2 x 35 3/8

22 x 32 1/2 x 68 1/8





### KMD-460M J





### **KM Cubers**

Ice Machine Dimensions: 30"W X 24 1/4"D X 22 1/8"H

Model Number	Condenser	Lbs. of Ice per 24 hours 90°A / 70°W	Lbs. of Ice per 24 hours 70°A / 50°W	Electrical	kWh per 100 Lbs.	Shipping Weight	List F.O.B. Griffin
KMD-460MAJ	Air-Cooled	400	489	115-120V/60/1	5.5	170 Lbs.	\$5,750
KMD-460MWJ	Water-Cooled	472	487	115-120V/60/1	4.1	170 Lbs.	\$5,750

Accessories: H9320-51 Recommended Water Filtration - Single Configuration

\$365











22 x 30 1/2 x 34

Dimensions shown in W x D x H include Bins. See TOP KIT MATRIX (pg 35) for top kit options based on bin size

### **KMD-530M**





### **KM***Edge* Cubers

Ice Machine Dimensions: 30"W X 24  $^{1/4}$ "D X 22  $^{1/8}$ "H

Model Number	Condenser	Lbs. of Ice per 24 hours 90°A / 70°W	Lbs. of Ice per 24 hours 70°A / 50°W	Electrical	kWh per 100 Lbs.	Shipping Weight	List F.O.B. Griffin	
KMD-530MAH	Air-Cooled	462	553	115-120V/60/1	5.7	170 Lbs.	\$5,970	
KMD-530MWH	Water-Cooled	520	540	115-120V/60/1	4.4	170 Lbs.	\$5,970	
KMD-530MRH	Remote A-C	488	560	115-120V/60/1	5.8	170 Lbs.	\$5,860	

Accessories: H9320-51 Recommended Water Filtration - Single Configuration

\$365







Use URC-5F Condenser for Remote Air-Cooled Unit







30 x 32 1/2 x 68 1/8

Dimensions shown in W x D x H include Bins. See TOP KIT MATRIX (pg 35) for top kit options based on bin size.

### KMD-860M J





### **KM***Edge* Cubers

Ice Machine Dimensions: 30"W X 24 5/8"D X 28"H

Model Number	Condenser	Lbs. of Ice per 24 hours 90°A / 70°W	Lbs. of Ice per 24 hours 70°A / 50°W	Electrical	kWh per 100 Lbs.	Shipping Weight	List F.O.B. Griffin
KMD-860MAJ	Air-Cooled	665	855	208-230V/60/1	5.16	248 Lbs.	\$8,300
KMD-860MWJ	Water-Cooled	862	940	208-230V/60/1	3.90	258 Lbs.	\$8,300
KMD-860MRJ	Remote A-C	850	967	208-230V/60/1	5.05	256 Lbs.	\$8,190

Accessories: H9320-52 Recommended Water Filtration - Twin Configuration

\$625







Use URC-9F Condenser for Remote Air-Cooled Unit







30 x 30 1/2 x 39 5/8 48 x 32 1/2 x 74



# **CUBER** Low Profile

### **KML-325M** J





### Low Profile KMEdge Cubers

Ice Machine Dimensions: 30"W X 27 3/8"D X 22"H

Model Number	Condenser	Lbs. of Ice per 24 hours 90°A / 70°W	Lbs. of Ice per 24 hours 70°A / 50°W	Electrical	kWh per 100 Lbs.	Shipping Weight	List F.O.B. Griffin
KML-325MAJ	Air-Cooled	300	380	115V/60/1	5.72	185 Lbs.	\$4,790
KML-325MWJ	Water-Cooled	355	385	115V/60/1	4.51	185 Lbs.	\$4,790

Accessories: H9320-51 Recommended Water Filtration - Single Configuration

\$365













Dimensions shown in W x D x H include Bins. See TOP KIT MATRIX (pg 35) for top kit options based on bin size.

### KML-500M\_J





### Low Profile KMEdge Cubers

Ice Machine Dimensions: 30"W X 27 3/8"D X 22"H

Model Number	Condenser	Lbs. of Ice per 24 hours 90°A / 70°W	Lbs. of Ice per 24 hours 70°A / 50°W	Electrical	kWh per 100 Lbs.	Shipping Weight	List F.O.B. Griffin
KML-500MAJ	Air-Cooled	400	442	115V/60/1	5.55	185 Lbs.	\$5,460
KML-500MWJ	Water-Cooled	515	543	115V/60/1	4.33	185 Lbs.	\$5,460

Accessories: H9320-51 Recommended Water Filtration - Single Configuration

\$365













Dimensions shown in W x D x H include Bins. See TOP KIT MATRIX (pg 35) for top kit options based on bin size.

### KML-700M\_J





### Low Profile KMEdge Cubers

Ice Machine Dimensions: 30"W X 27 3/8"D X 26"H

Model Number	Condenser	Lbs. of Ice per 24 hours 90°A / 70°W	Lbs. of Ice per 24 hours 70°A / 50°W	Electrical	kWh per 100 Lbs.	Shipping Weight	List F.O.B. Griffin
KML-700MAJ*	Air-Cooled	572	658	115V/60/1	5.16	220 Lbs.	\$6,700
KML-700MWJ*	Water-Cooled	730	756	115V/60/1	3.61	220 Lbs.	\$6,700
KML-700MRJ*	Remote A-C	643	742	115V/60/1	4.70	220 Lbs.	\$6,600

Accessories: H9320-51 Recommended Water Filtration - Single Configuration

\$365











**B-250** 30 x 32 1/2 x 59 3/8





### **CUBER** Serenity



### KMS-822MLJ





### KM*Edge* Cuber

Ice Machine Dimensions: 22"W X 24 5/8"D X 28"H

Model Number	Condenser	Lbs. of Ice per 24 hours 90°A / 70°W	Lbs. of Ice per 24 hours 70°A / 50°W	Electrical	kWh per 100 Lbs.	Shipping Weight	List F.O.B. Griffin
KMS-822MLJ using 1 Phase Remote Condenser <sup>†</sup>	Remote A-C	770	851	115V/60/1*	5.3	150 Lbs.	\$7,590

Accessories

HS-5062 Extension bracket for freestyle application
 H9320-52 Recommended Water Filtration - Twin Configuration

\$142 \$625





NSE

Designed for use on Beverage Dispensers

†Use SRK-10J Condenser for Remote Air-Cooled Unit (sold separately)

\*115V supply for the KMS Ice maker is supplied from the SRK remote condenser

IBD 4500 22" 22 x 30 1/2 x 35 3/8

See TOP KIT MATRIX (pg 35) for top kit options based on bin size



### KMS-830MLH





### **KM** Cuber

Ice Machine Dimensions: 30"W X 16 1/2"D X 29"H

1000							
Model Number	Condenser	Lbs. of Ice per 24 hours 90°A / 70°W	Lbs. of Ice per 24 hours 70°A / 50°W	Electrical	kWh per 100 Lbs.	Shipping Weight	List F.O.B. Griffin
KMS-830MLH using 1 Phase Remote Condenser <sup>†</sup>	Remote A-C	700	820	115V/60/1*	5.50	137 Lbs.	\$8,000

Accessories: H9320-51 Recommended Water Filtration - Single Configuration

\$365







Designed for use on Beverage Dispensers

†Use SRK-8H Condenser for Remote Air-Cooled Unit (sold separately)

\*115V supply for the KMS Ice maker is supplied from the SRK remote condenser



### KMS-1122MLJ





### KM*Edge* Cuber

Ice Machine Dimensions:  $22\text{"W} \times 18^{1/8}\text{"D} \times 31^{-1/4}\text{"H}$ 

Model Number	Condenser	Lbs. of Ice per 24 hours 90°A / 70°W	Lbs. of Ice per 24 hours 70°A / 50°W	Electrical	kWh per 100 Lbs.	Shipping Weight	List F.O.B. Griffin
KMS-1122MLJ using 1 Phase Remote Condenser <sup>†</sup>	Remote A-C	1075	1151	115V/60/1*	4.2	152 Lbs.	\$8,530
KMS-1122MLJ using 3 Phase Remote Condenser <sup>†</sup>	Remote A-C	1100	1151	115V/60/3*	4.05	152 Lbs.	\$8,530

Accessories: H9320-52 Recommended Water Filtration - Twin Configuration

\$625







Designed for use on Beverage Dispensers

†Use SRK-12J or SRK-12J3 Condenser for Remote Air-Cooled Unit (sold separately)

\*115V supply for the KMS Ice maker is supplied from the SRK remote condenser





# **CUBER** Serenity

### KMS-1402MLJ





### **KM***Edge* Cuber

Ice Machine Dimensions: 30"W X 24"D X 28"H

The second secon							
Model Number	Condenser	Lbs. of Ice per 24 hours 90°A / 70°W	Lbs. of Ice per 24 hours 70°A / 50°W	Electrical	kWh per 100 Lbs.	Shipping Weight	List F.O.B. Griffin
KMS-1402MLJ using 1 Phase Remote Condenser <sup>†</sup>	Remote A-C	1400	1501	115V/60/1*	4.3	178 Lbs.	\$8,550
KMS-1402MLJ using 3 Phase Remote Condenser <sup>†</sup>	Remote A-C	1325	1325	115V/60/3*	4.55	178 Lbs.	\$8,550

Accessories: H9320-52 Recommended Water Filtration - Twin Configuration

\$625







†Use SRK-15J or SRK-15J3 Condenser for Remote Air-Cooled Unit (sold separately)
\*115V supply for the KMS Ice maker is supplied from the SRK remote condenser

**Lancer FS30** 30 x 30 1/2 x 39 5/8

See TOP KIT MATRIX (pg 35) for top kit options based on bin size.

### KMS-2000MLJ





### **KM***Edge* Cuber

Ice Machine Dimensions: 30"W X 24"D X 32 7/8"H

Model Number	Condenser	Lbs. of Ice per 24 hours 90°A / 70°W	2/1 houre 70°A	Electrical	kWh per 100 Lbs.	Shipping Weight	List F.O.B. Griffin
<b>KMS-2000MLJ</b> using 1 Phase Remote Condenser <sup>†</sup>	Remote A-C	1850	1926	208-230V/60/1*	4.50	206 Lbs.	\$10,580
KMS-2000MLJ using 3 Phase Remote Condenser <sup>†</sup>	Remote A-C	1900	1938	208-230V/60/3*	4.30	206 Lbs.	\$10,580

Accessories: H9320-53 Recommended Water Filtration - Triple Configuration

\$870







†Use SRK-20J or SRK-20J3 Condenser for Remote Air-Cooled Unit (sold separately)
\*208-230V supply for the KMS Ice maker is supplied from the SRK remote condenser

**Lancer FS30** 30 x 30 1/2 x 39 5/8

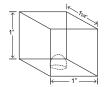
See TOP KIT MATRIX (pg 35) for top kit options based on bin size.



### Features & Benefits of the IM Square Cuber



- **HOSHIZAKI IM Square Cubers** utilize an ice making system that has an automatic rinse cycle, which means each ice cycle is made with fresh water protecting the integrity and flavor of the drink.
- A closed water circuit offers the ultimate contamination protection, by reducing the number of points at which impurities can enter the ice making process.
- A stainless steel exterior with integrated door handles provides a hygienic and high quality finish (Self contained unit only)



- Removable door gaskets prevent any heat and contamination from entering the bin making the product easy to clean and maintain. (Self contained unit only)
- Easily cleanable air filter extends the life of the ice machine
- HOSHIZAKI IM Square Cubers are electronically controlled for consistent quality of ice
- Natural foaming agent insulates the bin and preserves the quality and consistency of the ice produced longer than any other machine available saving energy and money

# IM-200BAB



### IM Square Cuber with Built-In Bin

Dimensions:  $39^{1/2}$  W X  $23^{5/8}$  D X  $33^{1/2}$  H (including 6" legs)

Self-Contained Bin Storage Capacity Up to 75 Lbs.†

Model Number	Condenser	Lbs. of Ice per 24 hours 90°A / 70°W	Lbs. of Ice per 24 hours 70°A / 50°W	Electrical	kWh per 100 Lbs.	Shipping Weight	List F.O.B. Griffin
IM-200BAB	Air-Cooled	155	186	115V/60/1	8.2	198 lbs.	\$6,180

Accessories: H9320-51 Recommended Water Filtration - Single Configuration

\$365









†Rated in accordance with AHRI Standard 820(I-P). Capacity based on 100% of total volume x 30 lb/ft³ average density of ice.

### IM-500SAA





### **IM Square Cuber**

Ice Machine Dimensions: 44"W X 27 5/8"D X 21 3/4"H

Model Number	Condenser	Lbs. of Ice per 24 hours 90°A / 70°W	Lbs. of Ice per 24 hours 70°A / 50°W	Electrical	kWh per 100 Lbs.	Shipping Weight	List F.O.B. Griffin
IM-500SAA*	Air-Cooled	435	500	115V/60/1	5.45	220 Lbs.	\$7,730

Accessories: S-25691 Stacking Kit (Order as Accessory)
H9320-51 Recommended Water Filtration - Single Configuration

n \$365



















\*ENERGY STAR qualified

44 x 32 1/2 x 67 3/4 44 x 32 1/2 x 89 1/2 48 x 32 1/2 x 67 3/4 48 x 32 1/2 x 89 1/2 52 x 32 1/2 x 67 3/4 52 x 32 1/2 x 89 1/2

Dimensions shown in W x D x H include Bins. See TOP KIT MATRIX (pg 35) for top kit options based on bin size.



# FLAKER Self Contained

### Features & Benefits of the Flaker / Cubelet Series



- Most models are available in both flaked and cubelet (nugget-style) ice
- The internal auger design produces the highest quality ice with fewer repairs and less down time
- The freezing cylinder is made from cast stainless steel
- The industry's only greaseless bearing design improves life of the machine

 HOSHIZAKI Flaker and Cubelet ice machines have electric water inlet valves and an automatic purge of water from the reservoir for cleaner operation and longer bearing life



· Infrared bin control is standard and factory installed




#### **FLAKED ICE USAGE GUIDE**

**Establishment Approximate Daily Usage** 

Restaurant 1.5 lbs. ice per seat Salad Bar/Seafood Display 30 lbs. ice per ft3

Hospital

**Patient Care** 10 lbs. ice per bed Cafeteria 1 lb. ice per seat **Nursing Home** 6 lbs. per bed



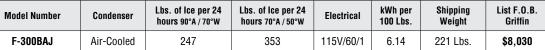
### F-300BAJ



### Undercounter FLAKER with Built-In Bin

Dimensions: 36"W X 24 1/4"D X 39 1/4"H (6" Legs Included)

Self-Contained Bin Storage Capacity Up to 110 Lbs.<sup>†</sup>



Accessories:

LP-6 LEG Four 6" Stainless Steel Legs Package available (optional) H9320-51 Recommended Water Filtration - Single Configuration

\$219 \$365







Four 6" Legs Package (LP-6P LEG) included

†Rated in accordance with AHRI Standard 820(I-P). Capacity based on 100% of total volume x 30 lb/ft3 average density of ice.

#### F-330BAJ



# Undercounter **FLAKER** with Built-In Bin

**Self-Contained Bin Storage** Dimensions: 24"W X 26"D X 39"H (6" Legs Included) Capacity Up to 80 Lbs. Lbs. of Ice per 24 Lbs. of Ice per 24 Shipping List F.O.B. Condenser **Flectrical** hours 90°A / 70°W hours 70°A / 50°W 100 Lbs. Weight Griffin Air-Cooled 332 115V/60/1 5.91 178 Lbs. \$7,370

**Model Number** 

F-330BAJ

Accessories: LP-6 LEG Four 6" Stainless Steel Legs Package available (optional) H9320-51 Recommended Water Filtration - Single Configuration

\$219 \$365







Four 6" Legs Package (LP-6P LEG) included

†Rated in accordance with AHRI Standard 820(I-P). Capacity based on 100% of total volume x 30 lb/ft3 average density of ice.

# FLAKER



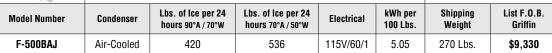
#### F-500BAJ



### Undercounter FLAKER with Built-In Bin

Dimensions: 38"W X 29"D X 42"H (6" Legs Included)

Self-Contained Bin Storage Capacity Up to 170 Lbs.<sup>†</sup>



Accessories: LP-6 LEG Four 6" Stainless Steel Legs Package available (optional)
Recommended Water Filtration - Single Configuration

\$219 \$365







Four 6" Legs Package (LP-6P LEG) included

†Rated in accordance with AHRI Standard 820(I-P). Capacity based on 100% of total volume x 30 lb/ft3 average density of ice.

#### F-450MAJ





### **FLAKER**

Ice Machine Dimensions: 22"W X 27 3/8"D X 22"H

Model Number	Condenser	Lbs. of Ice per 24 hours 90°A / 70°W	Lbs. of Ice per 24 hours 70°A / 50°W	Electrical	kWh per 100 Lbs.	Shipping Weight	List F.O.B. Griffin
F-450MAJ*	Air-Cooled	395	492	115V/60/1	4.94	170 Lbs.	\$6,880

Accessories: H9320-51 Recommended Water Filtration - Single Configuration

\$365







\*Not recommended for dispensing applications













Dimensions shown in W x D x H include Bins. See TOP KIT MATRIX (pg 35) for top kit options based on bin size.

### F-801M .





### **FLAKERS**

Ice Machine Dimensions: 22"W X 27 3/8"D X 26"H

Model Number	Condenser	Lbs. of Ice per 24 hours 90°A / 70°W	Lbs. of Ice per 24 hours 70°A / 50°W	Electrical	kWh per 100 Lbs.	Shipping Weight	List F.O.B. Griffin
F-801MAJ*	Air-Cooled	566	751	115V/60/1	4.5	205 Lbs.	\$8,650
F-801MWJ	Water-Cooled	605	680	115V/60/1	3.9	205 Lbs.	\$8,820

Accessories: HS-2120 Cutter head for finer flaked ice

**H9320-51** Recommended Water Filtration - Single Configuration

\$185 \$365





















\*ENERGY STAR qualified

30 x 32 1/2 x 59 3/8 22 x 32 1/2 x 72 30 x 32 1/2 x 72 44 x 32 1/2 x 72 48 x 32 1/2 x 72 52 x 32 1/2 Dimensions shown in W x D x H include Bins. See TOP KIT MATRIX (pg 35) for top kit options based on bin size



# FLAKER

### F-1002M J





### **FLAKERS**

Ice Machine Dimensions: 22"W X 27 3/8"D X 26"H

Model Number	Condenser	Lbs. of Ice per 24 hours 90°A / 70°W	Lbs. of Ice per 24 hours 70°A / 50°W	Electrical	kWh per 100 Lbs.	Shipping Weight	List F.O.B. Griffin
F-1002MAJ	Air-Cooled	758	980	115V/60/1	4.36	210 Lbs.	\$10,710
F-1002MWJ	Water-Cooled	833	955	115V/60/1	3.57	205 Lbs.	\$10,710
F-1002MRJ	Remote A-C	722	907	115V/60/1	4.1	210 Lbs.	\$10,600
F-1002MLJ	N/A	797	1028	115V/60/1	1.51	205 Lbs.	\$9,450

Accessories: HS-2120

Cutter head for finer flaked ice

**H9320-51** Recommended Water Filtration - Single Configuration

\$185 \$365















Use URC-5F Condenser for Remote Air-Cooled Unit

 $22 \times 32 \ 1/2 x 71 \ 15/16 \ \ 30 \times 32 \ 1/2 x 71 \ 15/16 \ \ 44 \times 32 \ 1/2 x 71 \ 15/16$ Dimensions shown in W x D x H include Bins. See TOP KIT MATRIX (pg 35) for top kit options based on bin size.

### F-1501M\_J





### **FLAKERS**

Ice Machine Dimensions: 30"W X 27  $^{3/8}$ "D X 34  $^{7/16}$ "H

Model Number	Condenser	Lbs. of Ice per 24 hours 90°A / 70°W	Lbs. of Ice per 24 hours 70°A / 50°W	Electrical	kWh per 100 Lbs.	Shipping Weight	List F.O.B. Griffin
F-1501MAJ	Air-Cooled	1154	1543	208-230V/60/1**	4.0	325 Lbs.	\$13,570
F-1501MWJ	Water-Cooled	1410	1624	208-230V/60/1**	3.20	325 Lbs.	\$13,600
F-1501MRJ	Remote A-C	1370	1705	208-230V/60/1**	3.44	325 Lbs.	\$13,470

Accessories: H9320-51 Recommended Water Filtration - Single Configuration

\$365

















Use URC-14F Condenser for Remote Air-Cooled Unit

30 x 32 1/2 x 79 1/4 44 x 32 1/2 x 79 1/4 48 x 32 1/2 x 79 1/4 52 x 32 1/2 x 79 1/4 Dimensions shown in W x D x H include Bins. See TOP KIT MATRIX (pg 35) for top kit options based on bin size.

### F-2001M\_J





### **FLAKERS**

Ice Machine Dimensions: 30"W X 27 1/2"D X 34 7/16"H

Model Number	Condenser	Lbs. of Ice per 24 hours 90°A / 70°W	Lbs. of Ice per 24 hours 70°A / 50°W	Electrical	kWh per 100 Lbs.	Shipping Weight	List F.O.B. Griffin
F-2001MWJ	Water-Cooled	1840	2043	208-230V/60/1**	3.19	342 Lbs.	\$18,630
F-2001MRJ	Remote A-C	1660	2073	208-230V/60/1**	3.81	360 Lbs.	\$18,630
F-2001MRJ3	Remote A-C	1675	2098	208-230V/60/3*	3.90	360 Lbs.	\$18,730
F-2001MLJ	Air-Cooled	1733	2280	115V/60/1	0.6	250 Lbs.	\$16,790

Accessories: H9320-51 Recommended Water Filtration - Single Configuration

\$365















Use URC-22F Condenser for Remote Air-Cooled Unit

30 x 32 1/2 x 79 1/4 44 x 32 1/2 x 79 1/4 48 x 32 1/2 x 79 1/4 52 x 32 1/2 x 79 1/4 Dimensions shown in W x D x H include Bins. See TOP KIT MATRIX (pg 35) for top kit options based on bin size.



### CUBELET Self Contained

### C-80BAJ



### Undercounter **CUBELET** with Built-In Bin

Dimensions: 14  $^{7/8}$ "W X 22  $^{5/8}$ "D X 33  $^{1/2}$ "H The ADA compliant machine dimensions are 147/8"W x 225/8"D x 311/2"H

Self-Contained Bin Storage Capacity Up to 22 Lbs.

Model Number	Condenser	Lbs. of Ice per 24 hours 90°A / 70°W	Lbs. of Ice per 24 hours 70°A / 50°W	Electrical	kWh per 100 Lbs.	Shipping Weight	List F.O.B. Griffin
C-80BAJ	Air-Cooled	45	80	115V/60/1	17.3	130 Lbs.	\$5,360
C-80BAJ-DS†	Air-Cooled	45	80	115V/60/1	17.3	130 Lbs.	\$5,360
C-80BAJ-AD*	Air-Cooled	45	80	115V/60/1	17.3	130 Lbs.	\$5,360
C-80BAJ-ADDS*†	Air-Cooled	45	80	115V/60/1	17.3	130 Lbs.	\$5,630

Accessories: HS-0229 -DS Door Reversal Part (Available as a Service Part)

HS-5061 Drain Pump (Beckett Brand) 1 Year Warranty - Parts & labor

\$620 Side Trim Kit \$242 HS-0182 HS-2133 2" Top Spacer Kit available \$175 **H9320-51** Recommended Water Filtration - Single Configuration







UL approved for outdoor use

†-DS Models - Wood Door System (Designed to accommodate custom cabinetry)

\*ADA compliant

### F-330BAJ-C

-DS shown with

**Custom Cabinetry** 





### Undercounter **CUBELET** with Built-In Bin

Dimensions: 24"W X 26"D X 39"H (6" Leas Included)

Self-Contained Bin Storage Capacity Up to 80 Lbs.†

Model Number	Condenser	Lbs. of Ice per 24 hours 90°A / 70°W	Lbs. of Ice per 24 hours 70°A / 50°W	Electrical	kWh per 100 Lbs.	Shipping Weight	List F.O.B. Griffin
F-330BAJ-C	Air-Cooled	214	288	115V/60/1	7.3	178 Lbs.	\$7,430

Accessories: LP-6 LEG Four 6" Stainless Steel Legs Package available (optional)

**H9320-51** Recommended Water Filtration - Single Configuration

\$219 \$365







Four 6" Legs Package (LP-6P LEG) included

†Rated in accordance with AHRI Standard 820(I-P). Capacity based on 100% of total volume x 30 lb/ft3 average density of ice.

#### F-450MAJ-C





### **CUBELET**

Ice Machine Dimensions: 22"W X 27 3/8"D X 22"H

Model Number	Condenser	Lbs. of Ice per 24 hours 90°A / 70°W	Lbs. of Ice per 24 hours 70°A / 50°W	Electrical	kWh per 100 Lbs.	Shipping Weight	List F.O.B. Griffin
F-450MAJ-C*	Air-Cooled	316	412	115V/60/1	6.10	170 Lbs.	\$6,960

Accessories: H9320-51 Recommended Water Filtration - Single Configuration

\$365







\*Not recommended for dispensing applications













30 x 32 1/2 x 55 3/8 22 x 32 1/2 x 68 30 x 32 1/2 x 68 44 x 32 1/2 x 68

48 x 32 1/2 x 68



# CUBELET

#### F-801M J-C





### **CUBELET**

Ice Machine Dimensions: 22"W X 27 3/8"D X 26"H

Model Number	Condenser	Lbs. of Ice per 24 hours 90°A / 70°W	Lbs. of Ice per 24 hours 70°A / 50°W	Electrical	kWh per 100 Lbs.	Shipping Weight	List F.O.B. Griffin
F-801MAJ-C*	Air-Cooled	532	690	115V/60/1	5.00	205 Lbs.	\$9,010
F-801MWJ-C	Water-Cooled	580	632	115V/60/1	4.13	205 Lbs.	\$9,020

Accessories: H9320-51 Recommended Water Filtration - Single Configuration

\$365



















\*ENERGY STAR qualified

30 x 32 1/2 x 59 3/8 22 x 32 1/2 x 72 30 x 32 1/2 x 72 Dimensions shown in W x D x H include Bins. See TOP KIT MATRIX (pg 35) for top kit options based on bin size.

### F-1002M\_J-C





### **CUBELET**

Ice Machine Dimensions: 22"W X 27 3/8"D X 26"H

Model Number	Condenser	Lbs. of Ice per 24 hours 90°A / 70°W	Lbs. of Ice per 24 hours 70°A / 50°W	Electrical	kWh per 100 Lbs.	Shipping Weight	List F.O.B. Griffin
F-1002MAJ-C	Air-Cooled	726	890	115V/60/1	4.57	210 Lbs.	\$10,830
F-1002MWJ-C	Water-Cooled	703	790	115V/60/1	3.8	210 Lbs.	\$10,830
F-1002MRJ-C	Remote A-C	680	821	115V/60/1	4.94	210 Lbs.	\$10,780

Accessories: H9320-51 Recommended Water Filtration - Single Configuration


\$365





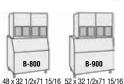












Dimensions shown in W x D x H include Bins. See TOP KIT MATRIX (pg 35) for top kit options based on bin size.

### F-1501M\_J-C





### **CUBELET**

Ice Machine Dimensions: 30"W X 27 3/8"D X 34 7/16"H

Model Number	Condenser	Lbs. of Ice per 24 hours 90°A / 70°W	Lbs. of Ice per 24 hours 70°A / 50°W	Electrical	kWh per 100 Lbs.	Shipping Weight	List F.O.B. Griffin
F-1501MAJ-C	Air-Cooled	1020	1327	208-230V/60/1**	4.61	325 Lbs.	\$13,620
F-1501MWJ-C	Water-Cooled	1218	1376	208-230V/60/1**	3.76	325 Lbs.	\$13,620
F-1501MRJ-C	Remote A-C	1125	1335	208-230V/60/1**	4.35	315 Lbs.	\$13,510

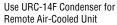
Accessories: H9320-51 Recommended Water Filtration - Single Configuration

\$365

















# CUBELET



### F-2001MRJ-C





### **CUBELET**

Ice Machine Dimensions: 30"W x 27 1/2"D x 34 7/16"H

Model Number	Condenser	Lbs. of Ice per 24 hours 90°A / 70°W	Lbs. of Ice per 24 hours 70°A / 50°W	Electrical	kWh per 100 Lbs.	Shipping Weight	List F.O.B. Griffin
F-2001MRJ-C	Remote A-C	1500	1832	208- 230V/60/1**	4.35	360 Lbs.	\$19,120

Accessories: H9320-51 Recommended Water Filtration - Single Configuration

\$365







Use URC-22F Condenser for Remote Air-Cooled Unit









30 x 32 1/2 x 79 1/4 44 x 32 1/2 x 79 1/4 48 x 32 1/2 x 79 1/4

Dimensions shown in W x D x H include Bins. See TOP KIT MATRIX (pg 35) for top kit options based on bin size.

### FD-650M H-C





### **CUBELET**

Ice Machine Dimensions: 22"W X 24"D X 26"H

Model Number	Condenser	Lbs. of Ice per 24 hours 90°A / 70°W	Lbs. of Ice per 24 hours 70°A / 50°W	Electrical	kWh per 100 Lbs.	Shipping Weight	List F.O.B. Griffin
FD-650MAH-C	Air-Cooled	474	650	115V/60/1	5.35	205 Lbs.	\$8,220
FD-650MWH-C	Water-Cooled	532	615	115V/60/1	3.81	205 Lbs.	\$8,220
FD-650MRH-C*	Remote A-C	476	590	115V/60/1	4.75	205 Lbs.	\$8,120

Accessories: H9320-51 Recommended Water Filtration - Single Configuration

\$365











Use URC-5F Condenser for Remote Air-Cooled Unit





Dimensions shown in W x D x H include Bins. See TOP KIT MATRIX (pg 35) for top kit options based on bin size.

### FD-1002M J-C





\*ENERGY STAR qualified

### **CUBELET**

Ice Machine Dimensions: 22"W X 24"D X 26"H

Model Number	Condenser	Lbs. of Ice per 24 hours 90°A / 70°W	Lbs. of Ice per 24 hours 70°A / 50°W	Electrical	kWh per 100 Lbs.	Shipping Weight	List F.O.B. Griffin
FD-1002MAJ-C	Air-Cooled	726	890	115V/60/1	4.57	210 Lbs.	\$11,490
FD-1002MRJ-C	Remote A-C	680	821	115V/60/1	4.94	210 Lbs.	\$11,310

Accessories: H9320-51 Recommended Water Filtration - Single Configuration

\$365







Use URC-5F Condenser for Remote Air-Cooled Unit







# CUBELET Serenity

### FS-1001MLJ-C





### **CUBELET**

Ice Machine Dimensions: 30"W X 11"D X 26"H

Model Number	Condenser	Lbs. of Ice per 24 hours 90°A/70°W   70°A/50°W	Electrical	kWh per 100 Lbs. 90°A/70°W   70°A/50°W	Shipping Weight	List F.O.B. Griffin
FS-1001MLJ-C	Remote A-C	720   851	115V/60/1	5.07   4.29	166 Lbs.	\$10,160

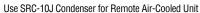
Accessories: H9320-51 Recommended Water Filtration - Single Configuration

\$365











### FS-1022MLJ-C





### **CUBELET**

Ice Machine Dimensions: 22"W X 16 1/2"D X 26"H

Model Number	Condenser	Lbs. of Ice per 24 hours 90°A/70°W   70°A/50°W	Electrical	kWh per 100 Lbs. 90°A/70°W   70°A/50°W	Shipping Weight	List F.O.B. Griffin
FS-1022MLJ-C	Remote A-C	730   889	115V/60/1	5.10 <sub> </sub> 3.93	150 Lbs.	\$10,160

Accessories: H9320-51 Recommended Water Filtration - Single Configuration

\$365







Use SRC-10J Condenser for Remote Air-Cooled Unit



### FS-1500MLJ-C





### **CUBELET**

Ice Machine Dimensions: 30"W X 16  $^{1/2}$ "D X 33"H

Model Number	Condenser	Lbs. of Ice per 24 hours 90°A / 70°W   70°A / 50°W	Electrical	kWh per 100 Lbs. 90°A/70°W   70°A/50°W	Shipping Weight	List F.O.B. Griffin
FS-1500MLJ-C	Remote A-C	1125   1386	115V/60/1	4.75   3.67	222 Lbs.	\$12,770

Accessories: H9320-51 Recommended Water Filtration - Single Configuration

\$365







Use SRC-14J Condenser for Remote Air-Cooled Unit





### Features & Benefits of HOSHIZAKI Dispensers

- Attractive stainless steel exterior provides long life and easy maintenance
- KM*Edge* dispensers feature a built-in insulated storage bin
- Three dimensional agitation prevents clumping and assists in delivering ice conveniently
- DKM Hotel Dispenser features the industry's only one-piece design and is 35% quieter than other hotel dispensers
- DB Series accommodates KM Series & KMEdge cubers
- DCM Series dispenses easy to chew cubelet ice and water
- HOSHIZAKI's DCM Opti-Serve™ Series offers hands-free dispensing and helps eliminate the possibility of cross-contamination
- · All dispensers feature built-in ice storage capacity

#### DCM-270BAH **CUBELET** Ice & Water Dispenser Ice Machine/Dispenser Dimensions: Ice Bin Storage Capacity 16 9/16"W X 24 1/8"D X 31 11/16"H (4" Legs Included) Up to 10 Lbs.† Lbs. of Ice per 24 Lbs. of Ice per 24 kWh per **Shipping** List F.O.B. Condenser Electrical **Model Number** 100 Lbs. hours 90°A / 70°W hours 70°A / 50°W Weight Griffin DCM-270BAH Air-Cooled 215 282 115V/60/1 7.6 170 Lbs \$7,650 Accessories: LP-4 LEG Four 4" Stainless Steel Legs Package available (optional) \$197 SD-270 **Equipment Stand** \$1,250 HS-2070 Seismic Wall Mount Kit \$175 HS-2104 Wall Mount Kit \$810 H9320-51 Recommended Water Filtration - Single Configuration \$365 Counter-Top Floor Model with 4" Legs 16 9/16 x 24 1/8 x 31 11/16 with Optional Stand 16 9/16 x 24 1/8 x 66 7/8 Four 4" Legs included †Rated in accordance with AHRI Standard 820(I-P) Capacity based on 100% of total volume x 30 lb/ft3 average density of ice.

DCM-300BAH

### **CUBELET** Ice & Water Dispenser

Ice Machine/Dispenser Dimensions: 26"W X 22 1/2"D X 40"H

**Ice Bin Storage Capacity** Up to 40 Lbs.†

Model Number	Condenser	Lbs. of Ice per 24 hours 90°A / 70°W	Lbs. of Ice per 24 hours 70°A / 50°W	Electrical	kWh per 100 Lbs.	Shipping Weight	List F.O.B. Griffin
DCM-300BAH	Air-Cooled	232	321	115V/60/1	6.84	240 Lbs.	\$9,770

Accessories: LP-6P LEG Four 6" Painted Legs Package available

Four 6" Stainless Steel Legs Package available LP-6 LEG

SD-500 **Equipment Stand** 

Lea Kits: HS-2066 Seismic Wall Mount Kit HS-2071

Leg Seismic Kit

H9320-51 Recommended Water Filtration - Single Configuration



Counter-Top Counter-Top with Optional 6" Legs 26 x 22 1/2 x 40 26 x 22 1/2 x 46 WxDxH WxDxH



with Optional Stand 26 x 22 1/2 x 72 1/2 WxDxH

\$207 \$219

\$1,350

\$185

\$391

\$365

Unit supplied without legs

†Rated in accordance with AHRI Standard 820(I-P). Capacity based on 100% of total volume x 30 lb/ft3 average density of ice.



#### **DCM-500B**





### **CUBELET** Ice & Water Dispenser

Ice Machine/Dispenser Dimensions: 26"W X 22 1/2"D X 40"H

**Ice Bin Storage Capacity** Up to 40 Lbs.†

\$207

\$219

\$1,350

\$185

\$391

\$365

Model Number	Condenser	Lbs. of Ice per 24 hours 90°A / 70°W	Lbs. of Ice per 24 hours 70°A / 50°W	Electrical	kWh per 100 Lbs.	Shipping Weight	List F.O.B. Griffin
DCM-500BAH	Air-Cooled	450	618	115V/60/1	5.62	276 Lbs.	\$11,690
DCM-500BWH	Water-Cooled	512	590	115V/60/1	4.48	269 Lbs.	\$11,690

Accessories: LP-6P LEG Four 6" Painted Legs Package available

LP-6 LEG Four 6" Stainless Steel Legs Package available

**Equipment Stand** Leg Kits:

HS-2066 Seismic Wall Mount Kit

HS-2071 Leg Seismic Kit

H9320-51 Recommended Water Filtration - Single Configuration



26 x 22 1/2 x 40







Unit supplied without leas

†Rated in accordance with AHRI Standard 820(I-P)

Capacity based on 100% of total volume x 30 lb/ft3 average density of ice.

### DCM-751B H



### **CUBELET** Ice & Water Dispenser

Ice Machine/Dispenser Dimensions: 34 1/16"W X 28 1/2"D X 48 1/16"H

**Ice Bin Storage Capacity** Up to 95 Lbs.

Model Number	Condenser	Lbs. of Ice per 24 hours 90°A / 70°W	Lbs. of Ice per 24 hours 70°A / 50°W	Electrical	kWh per 100 Lbs.	Shipping Weight	List F.O.B. Griffin
DCM-751BAH	Air-Cooled	583	801	115V/60/1	5.94	345 Lbs.	\$16,240
DCM-751BWH	Water-Cooled	678	782	115V/60/1	4.76	345 Lbs.	\$16,240

Accessories: LP-6P LEG Four 6" Painted Legs Package available

LP-6 LEG Four 6" Stainless Steel Legs Package available

SD-750 **Equipment Stand** 

HS-2067 Seismic Wall Mount Kit Leg Kits: Leg Seismic Kit

HS-2072 Recommended Water Filtration - Single Configuration





Floor Model with Ontional Stand

\$207

\$219

\$1,700

\$232

\$391

\$365







Unit supplied without legs †Rated in accordance with AHRI Standard 820(I-P) Capacity based on 100% of total volume x 30 lb/ft3 average density of ice.

### **CUBELET** Ice & Water Opti-Serve<sup>™</sup> Dispenser

Counter-Ton

WxDxH

Hands-free sensor designed for use with opaque containers. Not intended for outdoor use - avoid placement in direct sunlight.



Ice Machine/Dispenser Dimensions: 16 9/16" W X 24 1/8"D X 31 11/16"H (4" Legs Included)

Ice Bin Storage Capacity Up to 10 Lbs.†

Model Number	Condenser	Lbs. of Ice per 24 hours 90°A / 70°W	Lbs. of Ice per 24 hours 70°A / 50°W	Electrical	kWh per 100 Lbs.	Shipping Weight	List F.O.B. Griffin
DCM-270BAH-OS	Air-Cooled	220	288	115V/60/1	7.3	170 Lbs.	\$7,750

Accessories: LP-4 LEG Four 4" Stainless Steel Legs Package available

SD-270 **Equipment Stand** HS-2070 Seismic Wall Mount Kit HS-2104 Wall Mount Kit

**H9320-51** Recommended Water Filtration - Single Configuration



Finnr Model with Optional Stand 16 9/16 x 24 1/8 x 66 7/8 WxDxH



Counter-Ton with 4" Legs 16 9/16 x 24 1/8 x 31 11/16

\$197

\$1,250

\$175

\$810

\$365







Four 4" Legs included †Rated in accordance with AHRI Standard 820(I-P).

Capacity based on 100% of total volume x 30 lb/ft3 average density of ice.



\$207 \$219

\$1,350

Ice Bin Storage Capacity

### DCM-300BAH-OS





### **CUBELET** Ice & Water Opti-Serve<sup>TM</sup> Dispenser Hands-free sensor designed for use with opaque containers. Not intended for outdoor use - avoid placement in direct sunlight.

	Ice Machine	Dispenser Dimensions: 26"W X 22 1/2"D X 40"H   Ice Bin Storage Capacity Up to 40 Lbs.†						
Model Number	Condenser	Lbs. of Ice per 24 hours 90°A / 70°W	Lbs. of Ice per 24 hours 70°A / 50°W	Electrical	kWh per 100 Lbs.	Shipping Weight	List F.O.B. Griffin	
DCM-300BAH-OS	Air-Cooled	232	321	115V/60/1	6.84	240 Lbs.	\$9,870	

Accessories: LP-6P LEG Four 6" Painted Legs Package available

LP-6 LEG Four 6" Stainless Steel Legs Package available SD-500 **Equipment Stand** HS-2066 Seismic Wall Mount Kit Lea Kits:

\$185 \$391 HS-2071 Leg Seismic Kit Recommended Water Filtration - Single Configuration \$365







Unit supplied without legs

†Rated in accordance with AHRI Standard 820(I-P). Capacity based on 100% of total volume x 30 lb/ft3 average density of ice.



WxDxH





Floor Model with Optional Stand 26 x 22 1/2 x 72 1/2 WxDxH

Ice Bin Storage Capacity

\$207

\$219

\$1,350

\$185

\$391

\$365

### **DCM-500B H-0S**





### **CUBELET** Ice & Water Opti-Serve<sup>TM</sup> Dispenser Hands-free sensor designed for use with opaque containers. Not intended for outdoor use - avoid placement in direct sunlight.

Ice Machine/Dispenser Dimensions: 26"W X 22 1/2"D X 40"H Up to 40 Lbs.† Lbs. of Ice per 24 Lbs. of Ice per 24 Shipping List F.O.B. kWh per **Model Number** Condenser **Electrical** hours 70°A / 50°W 100 Lbs. Weight Griffin hours 90°A / 70°W DCM-500BAH-OS Air-Cooled 450 618 115V/60/1 5.62 276 Lbs. \$11,790 DCM-500BWH-0S Water-Cooled 512 590 115V/60/1 4.48 269 Lbs. \$11,790

Accessories: LP-6P LEG Four 6" Painted Legs Package available

LP-6 LEG Four 6" Stainless Steel Legs Package available

SD-500 **Equipment Stand** 

HS-2066 Seismic Wall Mount Kit Leg Kits:

Leg Seismic Kit HS-2071

H9320-51 Recommended Water Filtration - Single Configuration



Unit supplied without legs

†Rated in accordance with AHRI Standard 820(I-P). Capacity based on 100% of total volume x 30 lb/ft3 average density of ice.

NSE



Counter-Top 26 x 22 1/2 x 40 WxDxH



WxDxH

Floor Model with Optional Stand x 22 1/2 x 72 1/2 W x D x H



### DCM-751B\_H-0S



### **CUBELET** Ice & Water Opti-Serve™ Dispenser Hands-free sensor designed for use with opaque containers. Not intended for outdoor use - avoid placement in direct sunlight. Ice Machine/Dispenser Dimensions: 34 1/16"W X 28 1/2"D X48 1/16"H

Up to 95 Lbs.† Lbs. of Ice per 24 Lbs. of Ice per 24 **Shipping** List F.O.B. **Model Number** Condenser Electrical hours 90°A / 70°W hours 70°A / 50°W 100 Lbs. Weight Griffin 583 5.94 DCM-751BAH-OS Air-Cooled 801 345 Lbs. \$16,340 115V/60/1 DCM-751BWH-OS Water-Cooled 678 782 115V/60/1 4.76 345 Lbs. \$16,340

Accessories: LP-6P LEG Four 6" Painted Legs Package available Four 6" Stainless Steel Legs Package available

SD-750 **Equipment Stand** Leg Kits: HS-2067 Seismic Wall Mount Kit

Leg Seismic Kit HS-2072 H9320-51 Recommended Water Filtration - Single Configuration





†Rated in accordance with AHRI Standard 820(I-P).





Capacity based on 100% of total volume x 30 lb/ft3 average density of ice.

Counter-Top 34 1/16 x28 1/2x48 1/16



Counter-Top with Optional 6" Legs 34 1/16 x28 1/2x54 1/16



Ice Bin Storage Capacity

Floor Model with Optional Stand 34 1/16 x28 1/2x80 1/2 WxDxH

\$318

\$197

\$219

\$318

\$207

\$219

\$1,700

\$232

\$391

\$365

### **DB-130H**





Unit supplied without legs

### KM*Edge* DB Dispenser

Dispenser Dimensions: 22"W X 30"D X 53"H (6" Legs Included)

Model Number	Application Dispensing Ice Storage Capacity Rate		Electrical	lcemaker kWh per 100 lbs.	Shipping Weight	List F.O.B. Griffin
DB-130H	130 Lbs.	20 lbs. / min.	115V/60/1	N/A	215 Lbs.	\$5,120

Accessories: LP-6 FLANGE LEG Four 6" Stainless Steel Legs Package available Chute & grill replacement kit







CANADIAN ENERGY

PERFORMANCE VERIFIED
RENDEMENT ENERGETIQUE VERIFIE





KM-350/520/660M Cuber sold separately 22 x 30 x 81

**DB-200H** 





### KM*Edge* DB Dispenser

Dispenser Dimensions: 30"W X 30"D X 53\*"H (6" Legs Included)

Model Number	Application Dispensing Ice Storage Capacity Rate		Electrical	lcemaker kWh per 100 lbs.	Shipping Weight	List F.O.B. Griffin
DB-200H	200 Lbs.	13 lbs. / min.	115V/60/1	N/A	240 Lbs.	\$5,760

Top Kit for KM-350M, KM-520M or KM-660M LP-6 LEG Four 6" Stainless Steel Legs Package available

> HS-2109 Chute & grill replacement kit







CANADIAN ENERGY PERFORMANCE VERIFIED
RENDEMENT ENERGETIQUE VERIFIE

Four Painted 6" Flange Legs included Note: 90 Day Warranty on accessory parts Ice dispensing area is ADA compliant





KMI -325/500 Cuber sold separately WxDxH



KMI -700 Cuber sold separately 30 x 30 x 79 WxDxH



### DKM-500B J





### KMEdge DKM Dispenser

Ice Machine/Dispenser Dimensions: 30"W X 28"D X 77"H (6" Legs Included)

Model Number	Lbs. of Ice per 24 hours 70°A / 50°W	Application Ice Storage Capacity	Dispensing Rate	Electrical	lcemaker kWh per 100 lbs.	Shipping Weight	List F.O.B. Griffin
*DKM-500BAJ	545 Lbs.	200 Lbs.	13 lbs. / min.	115V/60/1	5.56	410 Lbs.	\$11,820
DKM-500BWJ	540 Lbs.	200 Lbs.	13 lbs. / min.	115V/60/1	4.79	372 Lbs.	\$11,820

Accessories: HS-3586

6" Casters - Set of 4

**H9320-51** Recommended Water Filtration - Single Configuration

\$448 \$365







Rated in accordance with AHRI Standard 820

Four 6" Legs included

DKM-500B - Ice dispensing area is ADA compliant

\*ENERGY STAR qualified

### DM-200B





### KM*Edge* DM Dispenser

Dispenser Dimensions: 30"W X 28"D X 36 3/8"H

Model Number	Application Ice Storage Capacity	Dispensing Rate	Electrical	Icemaker Production per 24 hrs.	lcemaker kWh per 100 lbs.	Shipping Weight	List F.O.B. Griffin
DM-200B	200 lbs.	7.5 lbs. / min.	115-120V/60/1	N/A	N/A	240 Lbs.	\$5,920

Accessories: HS-2036

Top Kit for KM-340M, KM-515M or KM-650M DM Legs

Four 4" Black Die Cast Legs Kit

**Equipment Stand** SD-200

\$197 \$165 \$1,680





Unit supplied without legs



CANADIAN ENERGY PERFORMANCE VERIFIED
RENDEMENT ENERGETIQUE VERIFIE





### DM-4420N





### **CUBELET** Ice & Water Dispenser

Dimensions: 22"W X 30 1/2"D X 40"H

Model Number	Application Ice Storage Capacity	Dispensing Rate	Electrical	Icemaker Production per 24 hrs.	lcemaker kWh per 100 lbs.	Shipping Weight	List F.O.B. Griffin
DM-4420N	200 lbs.	N/A	115-120V/60/1	N/A	N/A	185 Lbs.	\$6,430

Accessories: HS-5329

Top Kit for for FS-1022M HS-5330

Top Kit for for FD-650M & FD-1002M

\$129 \$385





CANADIAN ENERGY PERFORMANCE VERIFIED
RENDEMENT ENERGETIQUE VERIFIE



# ICE STORAGE BINS

**HOSHIZAKIIce Storage Bins** are available with either stainless steel or vinyl clad exterior for easy cleaning and long lasting attractive appearance. Sturdy construction for side-by-side or stacked installations and non-corrosive bin liner provide safe, sanitary storage of cubed or flaked ice. Foamed-in-place polyurethane insulation in all bin walls and bottom provides dependable ice storage. H-GUARD Plus® Antimicrobial Agentadds extra protection to the ice scoop. (included)





CANADIAN ENERGY PERFORMANCE VERIFIED RENDEMENT ENERGETIQUE VERIFIE





B-300PF / SF

Model Number	Exterior Finish	Application Ice Storage Capacity	Dimensions W x D x H (Height includes 6" legs)	Shipping Weight	List F.O.B. Griffin
B-250PF	Vinyl Clad	250 Lbs.	30" x 32 <sup>1/2</sup> " x 33 <sup>3/8</sup> "	130 Lbs.	\$1,670

#### Accessories

LP-6 LEG Four 6" Stainless Steel Legs Package availableHS-2033 Order 8" Top Kit to accommodate 22"W ice machines

Four 6" Painted Legs included

Refer to Top Kit Matrix for necessary configurations

BD-300PF / SF**

Model Number	Exterior Finish	Application Ice Storage Capacity	Dimensions W x D x H (Height includes 6" legs)	Shipping Weight	List F.O.B. Griffin
B-300SF	Stainless Steel	300 Lbs.	22" x 32 <sup>1/2</sup> " x 46"	135 Lbs.	\$1,910
B-300PF	Vinyl Clad	300 Lbs.	22" x 32 <sup>1/2</sup> " x 46"	135 Lbs.	\$1,800

#### Accessories

LP-6 FLANGE LEG Four 6" Stainless Steel Flange Legs Package available

Four 6" Painted Legs included

Refer to Top Kit Matrix for necessary configurations

Model Number	Exterior Finish	Application Ice Storage Capacity	Dimensions W x D x H (Height includes 6" legs)	Shipping Weight	List F.O.B. Griffin
BD-300SF	Stainless Steel	300 Lbs.	22" x 32 <sup>1/2</sup> " x 46"	135 Lbs.	\$1,950
BD-300PF	Vinyl Clad	300 Lbs.	22" x 32 <sup>1/2</sup> " x 46"	135 Lbs.	\$1,840

#### Accessories

LP-6 FLANGE LEG Four 6" Stainless Steel Flange Legs Package available

For use with KMD-410M, KMS-822M, FD-650M-C, FD-1001M-C

\*\*BD Bins fit 24" to 24 1/2" deep Ice Machines without Top Kit extension

Four 6" Flange Legs included



Model Number	Exterior Finish	Application Ice Storage Capacity	Dimensions W x D x H (Height includes 6" legs)	Shipping Weight	List F.O.B. Griffin
B-500SF	Stainless Steel	500 Lbs.	30" x 32 <sup>1/2</sup> " x 46"	155 Lbs.	\$2,100
B-500PF	Vinyl Clad	500 Lbs.	30" x 32 <sup>1/2</sup> " x 46"	155 Lbs.	\$1,990

#### Accessorie

LP-6 LEG Four 6" Stainless Steel Legs Package available

HS-2033 Order 8" Top Kit to accommodate 22"W ice machines

**HS-2129** Top Kit: KMD application

Four 6" Painted Legs included

Refer to Top Kit Matrix for necessary configurations



Model Number	Exterior Finish	Application Ice Storage Capacity	Dimensions W x D x H (Height includes 6" legs)	Shipping Weight	List F.O.B. Griffin
BD-500SF	Stainless Steel	500 Lbs.	30" x 32 <sup>1/2</sup> " x 46"	155 Lbs.	\$2,120
BD-500PF	Vinyl Clad	500 Lbs.	30" x 32 <sup>1/2</sup> " x 46"	155 Lbs.	\$2,010

#### Accessories

LP-6 LEG Four 6" Stainless Steel Legs Package available

\$219

\$219

\$207

\$262

\$219

\$207

\$262

\$262

For use with KMD-460M, KMD-530M, KMD-860M

\*\*BD Bins fit 24" to 24 1/2" deep Ice Machines without Top Kit extension

Four 6" Painted Legs included



\$219

\$219

# ICE STORAGE BINS

B-700PF / SF
77

Model Number	Exterior Finish	Application Ice Storage Capacity	Dimensions W x D x H (Height includes 6" legs)	Shipping Weight	List F.O.B. Griffin
B-700SF	Stainless Steel	700 Lbs.	44" x 32 <sup>1/2</sup> " x 46"	200 Lbs.	\$2,530
B-700PF	Vinyl Clad	700 Lbs.	44" x 32 <sup>1/2</sup> " x 46"	200 Lbs.	\$2,360

#### **Accessories**

HS-2034 Propriet Top Kit to accommodate 22"W ice machines
HS-2034 Order 14" Top Kit to accommodate 30"W ice machines
HS-2036 Top Kit: KMD application

\$219

Condenses

\$229

Condenses

\$232

Condenses

\$243

Condenses

\$244

Condenses

\$257

Co

Four 6" Painted Legs included

Refer to Top Kit Matrix for necessary configurations



Model Number	Exterior Finish	Application Ice Storage Capacity	Dimensions W x D x H (Height includes 6" legs)	Shipping Weight	List F.O.B. Griffin
B-800SF	Stainless Steel	800 Lbs.	48" x 32 <sup>1/2</sup> " x 46"	210 Lbs.	\$2,770
B-800PF	Vinyl Clad	800 Lbs.	48" x 32 <sup>1/2</sup> " x 46"	210 Lbs.	\$2,600

#### Accessories

LP-6 LEG Four 6" Stainless Steel Legs Package available
HS-2035 22" Top Kit & HS-2032 - 4" Top Kit to accommodate 22"W ice machines
HS-2032 4" Top Kit to accommodate (2) 22"W ice machines
HS-2034 Order 14" Top Kit & HS-2032 - 4" Top Kit to accommodate 30"W machines
HS-2131 Top Kit: KMD application

\$219

\$429

\$470

\$429

\$470

\$429

\$470

\$446

\$446

\$446

\$446

Four 6" Painted Legs included

Refer to Top Kit Matrix for necessary configurations



Model Number	Exterior Finish	Application Ice Storage Capacity	Dimensions W x D x H (Height includes 6" legs)	Shipping Weight	List F.O.B. Griffin
B-900SF	Stainless Steel	900 Lbs.	52" x 32 <sup>1/2</sup> " x 46"	220 Lbs.	\$2,980
B-900PF	Vinyl Clad	900 Lbs.	52" x 32 <sup>1/2</sup> " x 46"	220 Lbs.	\$2,820

#### Accessories

LP-6 LEGFour 6" Stainless Steel Legs Package available\$219HS-2035Order 22" Top Kit to accommodate 30"W ice machines\$232HS-203522" Top Kit & HS-2033 - 8" Top Kit to accommodate 22"W ice machines\$439HS-20338" Top Kit to accommodate (2) 22"W machines\$207HS-20324" Top Kit to accommodate 48"W ice machines\$197HS-2132Top Kit: KMD application\$438

Four 6" Painted Legs included

Refer to Top Kit Matrix for necessary configurations



B-1500SS / B-165

Model Number	Exterior Finish	Application Ice Storage Capacity	Dimensions W x D x H (Height includes 6" legs)	Shipping Weight	List F.O.B. Griffin
B-1150SS	Stainless Steel	1148 Lbs.	48" x 41" x 60"	345 Lbs.	\$5,830
B-1300SS	Stainless Steel	1304 Lbs.	48" x 41" x 66"	365 Lbs.	\$5,950

#### Accessories

LP-6 LEG Four 6" Stainless Steel Legs Package available

\*Depth including 10" for door installation

Four 6" Die-cast Legs included, baffle design increases ice accessibility by 30%

Universal top included - Check Top Kit Application Guide for detail



5088	Model Number	Exterior Finish	Ice Storage Capacity	(Height includes 6" legs)	Shipping Weight	Griffin	
	B-1500SS	Stainless Steel	1500 Lbs.	60" x 41" x 62"	395 Lbs.	\$6,650	
	B-1650SS	Stainless Steel	1605 Lbs.	60" x 41" x 66"	415 Lbs.	\$6,940	

#### Accessories

LP-6 LEG Four 6" Stainless Steel Legs Package available

\*Depth including 10" for door installation

Four 6" Die-cast Legs included, baffle design increases ice accessibility by 30%

Universal top included - Check Top Kit Application Guide for detail



# DISPENSER STAND

	Model Number	Use with Ice Machine / Dispenser Model	Dimensions W x D x H (Height includes 6" legs)	Shipping Weight	List F.O.B. Griffin
	SD-200	DM-200B	30" x 28" x 32 <sup>13/16</sup> "	125 lbs.	\$1,680
	SD-270	DCM-270 (-OS)	$16^{1/2}$ " x 24" x $35^{3/16}$ "	95 lbs.	\$1,250
SD STANDS	SD-500	DCM-300 (-OS) / DCM-500 (-OS)	25 <sup>7/8</sup> " x 22" x 32 <sup>3/4</sup> "	100 lbs.	\$1,350
DM and DCM Series	SD-750	DCM-751 (-OS)	34" x 28" x 32 <sup>3/4</sup> "	125 lbs.	\$1,700
Dispensers	Accessories LP-6 FLANGE LEG Four 6" Stainless Steel Flange Legs Package available (optional)				\$262
	9				
	Four 6" Painted Legs in	cluded			

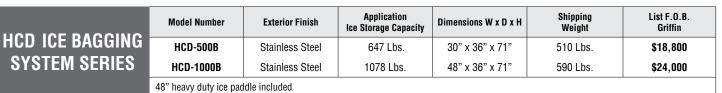
SD-200	SD-270	SD-500	SD-750
11		11	11
TY IY	TTTT	T II	YY YY

- Heavy duty stands for floor model ice machines/dispensers
- Easy cleaning and maintenance





- Attractive stainless steel exterior
- · Locking doors standard





## TOP KIT MATRIX



	22" Width KM-350M KM-515/520M KM-650/660M F-450M F-801M F-1001M F-1002M	22" Width KMD-410M† KMS-822M† FD-650M-C† FD-1002M-C† FS-1022M-C	30" Width KM-901M KM-1100M KM-1340M KM-1601M KML Series F-1501M F-2001M	30" Width KMD-460M‡ KMD-530M‡ KMD-860M‡ KMS-1402M KMS-2000M	44" Width 2 KM-350M 2 KM-515/520M 2 KM-650/660M 1M-500S 2 F-450M 2 F-801M 2 F-1001M	44" Width 2 KMD-410M 2 KMS-822M 2 FD-650M-C 2 FD-1002M-C	48" Width KM-1301S KM-1601S KM-1900S KM-2100S KM-2600S	60" Width 2 KM-901M" 2 KM-1100M 2 KM-1340M 2 KM-1601M 2 KML Series 2 F-1501M 2 F-2001M 2 KMD-860M
22" Width B-300PF/SF DB-130H	NO TOP KIT NEEDED (DB-130H-KM Only)	HS-5424 (DB-130H-KMD Only)	N/A	N/A	N/A	N/A	N/A	N/A
30" Width B-250PF B-500PF/SF	HS-2033	HS-2033 & HS-2129	NO TOP KIT NEEDED	HS-2129	N/A	N/A	N/A	N/A
44" Width B-700PF/SF	HS-2035	HS-2035 & HS-2130	HS-2034	HS-2130 & HS-2034	NO TOP KIT NEEDED	HS-2130	N/A	N/A
48" Width B-800PF/SF	HS-2035 & HS-2032	HS-2035, HS-2032 & HS-2131	HS-2034 & HS-2032	HS-2131, HS-2034 & HS-2032	HS-2032	HS-2032 & HS-2131	NO TOP KIT NEEDED	N/A
48" Width B-1150SS B-1300SS	UNIVERSAL TOP KIT INCLUDED	N/A	UNIVERSAL TOP KIT INCLUDED	UNIVERSAL TOP KIT INCLUDED HS-2147	HS-5397 (IM-500 Only)	N/A	UNIVERSAL TOP KIT INCLUDED	N/A
52" Width B-900PF/SF	HS-2035 & HS-2033	HS-2035 & HS-2033/2132	HS-2035	HS-2132 & HS-2035	HS-2033	HS-2033 & HS-2132	HS-2032	N/A
60" Width B-1500SS B-1650SS	N/A	N/A	UNIVERSAL TOP KIT INCLUDED HS-2111	N/A	UNIVERSAL TOP KIT INCLUDED (HS-5397 for IM-500)	N/A	UNIVERSAL TOP KIT INCLUDED	UNIVERSAL TOP KIT INCLUDED
30" Width DB-200H DM-200B	HS-2036 (KM Units Only)	N/A	NO TOP KIT NEEDED (KML Units Only)	N/A	N/A	N/A	N/A	N/A

 $<sup>^{\</sup>dagger}$  BD-300PF/SF: bin fits KMD-410M, KMS-822M, FD-650M-C, & FD-1002M-C without a top kit extension

#### Any KMS§ FD on bin need Top Kit Extension:

Model Number	For Use With	List F.O.B. Griffin
HS-2129	B-500 bins	\$262
HS-2130	B-700 bins	\$297
HS-2131	B-800 bins	\$360
HS-2132	B-900 bins	\$438
HS-2147	B-1150 & 1300 bins	\$232

<sup>§</sup>Excludes KMS-830MLH

BD Bin Applications - See Ice Storage Bins KMH-2000/2100S - Kloppenberg Bins Only

Model Number	Description	List F.O.B. Griffin
HS-2032	4" ABS Top Kit	\$197
HS-2033	8" ABS Top Kit	\$207
HS-2034	14" ABS Top Kit	\$219
HS-2035	22" ABS Top Kit	\$232
HS-2036*	(2) 4" ABS Top Kits for DB applications	\$197
HS-2111	11.3" x 26.2" Stainless Cover/Separator	FREE
HS-2148	30" x 3.1" Stainless Cover	\$165
HS-2160**	2 KM-901M Stainless Cover/Separator	\$835
HS-5397	Top Kit for IM-500 on B-1150/1300/1500/1650	\$200

 $<sup>^{\</sup>dagger}$  BD-500PF/SF: bin fits KMD-460M, KMD-530M, & KMD-860M without a top kit extension



## REMOTE CONDENSER

### AIR-COOLED REMOTE CONDENSERS - URC / SRC / SRK

An Ice Machine with a **Remote Air Condenser** provides quiet operation at the icemaker location, improves efficiency, and saves energy with cooler operation. Sturdy construction and weather-resistant cabinet finish provides long life operation. Remote condensers may be installed outdoors up to 55 feet from the icemaker. For installations exceeding 55 feet, contact a Factory Technical Service Representative at 800-233-1940.

URC-5F, URC-9F, URC-14F, SRK-8H	SRK-10J, SRK-12J, SRK-12J3 SRK-15J, SRK-15J3, SRK-20J, SRK-20J3	SRC-10J SRC-14J	URC-22F URC-26J
			THE CONTRACTOR OF THE CONTRACT

Model Number	For Use With	Electrical	Dimensions W x D x H (Height includes legs)	Shipping Weight	List F.O.B. Griffin	
URC-5F	KM-520MRJ, KMD-530MRH, KM-660MRJ, FD-650MRH-C, FD-1002MRJ-C, F-1002MRJ(-C)	115/60/1	21 <sup>15/16</sup> " x 14 <sup>1/8</sup> " x 32 <sup>13/16</sup> "	60 Lbs.	\$1,550	
R404-3546-2	Accessories Tubing Kit: R404-2046-2 - 20' Pre-charged R-404A R404-3546-2 - 35' Pre-charged R-404A  HS-2150 - Quick-Connect Kit (not required if line set is ordered)					

Model Number	For Use With	Electrical	Dimensions W x D x H (Height includes legs)	Shipping Weight	List F.O.B. Griffin
SRK-8H	KMS-830MLH	230/60/1**	35 <sup>11/16</sup> " x 25 <sup>3/8</sup> " x 37"	206 Lbs.	\$3,040
Accessories Tubing Kit: <b>HS-0250</b> - 25' B <b>HS-0251</b> - 35' B <b>HS-0252</b> - 55' B		\$395 \$505 \$635			

Model Number	For Use With	Electrical	Dimensions W x D x H (Height includes legs)	Shipping Weight	List F.O.B. Griffin
URC-9F	KML-700MRJ, KMD-860MRJ	115/60/1	35 <sup>11/16</sup> " x 14 <sup>1/16</sup> " x 36 <sup>1/2</sup> "	95 Lbs.	\$1,700
Accessories Tubing Kit: R404-2068-2 - 20' Pre-charged R-404A R404-3568-2 - 35' Pre-charged R-404A R404-5568-2 - 55' Pre-charged R-404A					\$400 \$505 \$650
HS-2150 - Quick-Connect	\$207				

Model Number	For Use With	Electrical	Dimensions W x D x H (Height includes legs)	Shipping Weight	List F.O.B. Griffin
SRC-10J	FS-1001MLJ-C, FS-1022MLJ-C	230/60/1	38" x 29" x 37"	270 Lbs.	\$3,570
	Brazing Required R-404A Brazing Required R-404A Brazing Required R-404A				\$395 \$505 \$635



## REMOTE CONDENSER

Model Number	For Use With	Electrical	Dimensions W x D x H (Height includes legs)	Shipping Weight	List F.O.B. Griffin
SRK-10J	KMS-822MLJ	230/60/1**	38" x 29" x 37"	226 Lbs.	\$3,530
Accessories Tubing Kit: HS-0250 - 25' Brazing Required R-404A HS-0251 - 35' Brazing Required R-404A HS-0252 - 55' Brazing Required R-404A					
**3 wire with neutral for 1	15V				

Model Number	For Use With	Electrical	Dimensions W x D x H (Height includes legs)	Shipping Weight	List F.O.B. Griffin
SRK-12J	KMS-1122MLJ	230/60/1**	50" x 19 <sup>1/2</sup> " x 43"	273 Lbs.	\$3,790
SRK-12J3	KMS-1122MLJ	230/60/3	50" x 19 <sup>1/2</sup> " x 43"	273 Lbs.	\$3,900
Accessories Tubing Kit: HS-0250 - 25' HS-0251 - 35' HS-0252 - 55'  **3 wire with neutral for 1		\$395 \$505 \$635			

Model Number	For Use With	Electrical	Dimensions W x D x H (Height includes legs)	Shipping Weight	List F.O.B. Griffin	
SRC-14J	FS-1500MLJ-C	230/60/1	37 <sup>3/4</sup> " x 26 <sup>5/8</sup> " x 37"	235 Lbs.	4,290	
Accessories Tubing Kit: HS-5323 - 25' HS-5324 - 35' HS-5325 - 55'	\$395 \$505 \$635					
**3 wire with neutral for 115V						

Model Number	For Use With	Electrical	Dimensions W x D x H (Height includes legs)	Shipping Weight	List F.O.B. Griffin	
SRK-15J	KMS-1402MLJ	230/60/1**	50" x 19 <sup>1/2</sup> " x 43"	275 Lbs.	\$4,450	
SRK-15J3	KMS-1402MLJ	230/60/3	50" x 19 <sup>1/2</sup> " x 43"	275 Lbs.	\$4,570	
Accessories Tubing Kit: HS-0250 - 25' Brazing Required R-404A \$395 HS-0251 - 35' Brazing Required R-404A \$505 HS-0252 - 55' Brazing Required R-404A \$635  **3 wire with neutral for 115V						

Model Number	Number For Use With		Dimensions W x D x H (Height includes legs)	Shipping Weight	List F.O.B. Griffin
URC-14F	KM-901MRJ(3), KM-1100MRJ, KM-1301SRJ(3), KM-1340MRJ(3), F-1501MRJ(-C)	115/60/1	35 <sup>11/16</sup> " x 14 <sup>1/16</sup> " x 36 <sup>1/2</sup> "	110 Lbs.	\$1,780
	- 20' Pre-charged R-404A - 35' Pre-charged R-404A - 55' Pre-charged R-404A				\$400 \$505 \$650
<b>HS-2150</b> - Quick-Connect Kit (not required if line set is ordered) <b>HS-5102</b> - Hail Guard Kit					\$207 \$185



## REMOTE CONDENSER

Model Number	For Use With			Shipping Weight	List F.O.B. Griffin
SRK-20J SRK-20J3	KMS-2000MLJ KMS-2000MLJ	230/60/1** 230/60/3	59 <sup>9/16</sup> " x 19 <sup>1/2</sup> " x 45" 59 <sup>9/16</sup> " x 19 <sup>1/2</sup> " x 45"	325 Lbs. 325 Lbs.	\$9,030 \$9,150
	Brazing Required R-404A Brazing Required R-404A Brazing Required R-404A				\$395 \$505 \$680

\*\*3 wire with neutral for 115V

Model Number	For Use With	For Use With Electrical Dimensions W x D x H Shipping (Height includes legs) Weight			List F.O.B. Griffin
URC-22F	KM-1601MRJ(3), KM-1601SRJ(3), KM-1900SRJ(3), KM-2200SRJ3, KMH-2100SRJ(3), F-2001MRJ(-C)	115/60/1	46 <sup>3/8</sup> " x 14 <sup>1/6</sup> " x 40 <sup>1/2</sup> "	165 Lbs.	\$2,460
URC-26J	KM-2600SRJ3	115/60/1	46 <sup>3/8</sup> " x 14 <sup>1/6</sup> " x 40 <sup>1/2</sup> "	273 Lbs.	\$3,230
R404-35610	Accessories Tubing Kit: R404-20610 - 20' Pre-charged R-404A R404-35610 - 35' Pre-charged R-404A R404-55610 - 55' Pre-charged R-404A				
HS-2150 - Quick-Connect Kit (not required if line set is ordered) HS-5095 - Hail Guard Kit				\$207 \$175	

### REMOTE CONDENSER MATRIX

– Line Sets - PRE-CHARGED –

			<del></del>		
Remote Condenser	Ice Machines	Shipping Weight	20' Length	35' Length	55' Length
URC-5F	KM-520MRJ, KMD-530MRH, KM-660MRJ, FD-650MRH-C, FD-1001MRJ-C, F-1001MRJ(-C), F-1002MRJ(-C)	60 Lbs.	R404-2046-2	R404-3546-2	N/A
URC-9F	KML-700MRJ, KMD-860MRJ	95 Lbs.	R404-2068-2	R404-3568-2	R404-5568-2
URC-14F	KM-901MRJ(3), KM-1100MRJ, KM-1301SRJ(3), KM-1340MRJ(3), F-1501MRJ(-C)	110 Lbs.	R404-2068-2	R404-3568-2	R404-5568-2
URC-22F	KM-1601MRJ(3), KM-1601SRJ(3), KM-1900SRJ(3), KM-2200SRJ3, KMH-2100SRJ(3), F-2001MRJ(3)(-C)	165 Lbs.	R404-20610	R404-35610	R404-55610
URC-26J	KM-2600SRJ3	273 Lbs.	R404-20610	R404-35610	R404-55610

- Line Sets - BRAZING REQUIRED -

Remote Condenser	Ice Machines	Shipping Weight	25' Length	35' Length	55' Length
SRC-10J	FS-1001MLJ-C, FS-1022MLJ-C	270 Lbs.	HS-5299*	HS-5300*	HS-5301*
SRK-8H	KMS-830MLH	206 Lbs.	HS-0250*	HS-0251*	HS-0252*
SRK-10J	KMS-822MLJ	226 Lbs.	HS-0250*	HS-0251*	HS-0252*
SRK-12J SRK-12J3	KMS-1122MLJ	275 Lbs.	HS-0250*	HS-0251*	HS-0252*
SRC-14J	FS-1500MLJ-C	235 Lbs.	HS-5323*	HS-5324*	HS-5325*
SRK-15J SRK-15J3	KMS-1402MLJ	275 Lbs.	HS-0250*	HS-0251*	HS-0252*
SRK-20J SRK-20J3	KMS-2000MLJ	325 Lbs.	HS-0243*	HS-0244*	HS-0245*

<sup>\*</sup>Line sets require Refrigerant



## WATER FILTRATION

Model Number	Description	Undercounter KMs	KM Cubers	IM Cubers	Flakers / Cubelet	DCMs
<b>H9320-51</b> Use E-10 10" Prefilter	Single	AM-50, KM-80 KM-115, KM-160 KM-230, KM-300	KM-350, 515/520 KML-325, 500, 700 KMD-410, 460, 530 KMS-830 DKM-500	IM-200BAB IM-500SAA	All Models	All Models
<b>H9320-52</b> Use E-20 20" Prefilter	Twin	N/A	KM-660, 901, 1100, 1340, 1601, 1601S, 1900S, 2100S, 2200S KMD-860 KMS-822, 1122, 1401 KMH-2100S	N/A	N/A	N/A
<b>H9320-53</b> Use E-20 20" Prefilter	Triple	N/A	KM-1301S, 1340 KMS-2600S	N/A	N/A	N/A
H9655-11	Replacement Cartridge (1) One each					

Recommended water filter configurations based on average ice machine usage and regular filter replacement. If your operation has challenging water conditions or higher usage, then it may be necessary to use an additional filter or prefilter.

Water Filters	Description	Height of System (Manifold + Cartridge)	List F.O.B. Griffin
H9320-51	Single	18.4" H	\$365
H9320-52	Twin	19.11" H	\$625
H9320-53	Triple	19.15" H	\$870
H9655-11	Replacement Cartridge each		\$144
H9655-06	Replacement Cartridge (6 pk)		\$700

Prefilters	Description	Height of System (Manifold + Cartridge)	List F.O.B. Griffin
9534-26	E-20 Replacement Cartridges (6 pk)		\$166
9534-12	E-10 Replacement Cartridges (12 pk)		\$177
9534-20	E-20 Replacement Cartridges (20 pk)		\$365
9534-40	E-10 Replacement Cartridges (40 pk)		\$345
9795-80	E-10 Prefilter (10")		\$212
9795-90	E-20 Prefilter (20")		\$288



Triple Configuration Shown (Single and Twin Configurations Available)



## EcO3 Ice OZONE SYSTEM

Model Number	Description Flow Rate (Gal. per min.)	Undercounter KMs	KM Cubers	IM Cubers	Flakers / Cubelet	DCMs
HS-5282	Low Flow (.34 GPM)	AM-50B KM-80B KM-160B	N/A	N/A	All Models	N/A
HS-5283	Standard Flow (1.3 GPM)	КМ-230В КМ-300В	KM-350M KML-325M, 500M KMD-410M DKM-500B	IM-200BAB IM-500SAA	N/A	N/A
HS-5284	Fast Flow (4.2 GPM)	N/A	KM 515/520M, 660M, 901M, 1301S, 1340M, 1601M, 1601S, 1900S, 2200S, 2600S KMD 460M, 530M, 860M, 901M KML-700M KMS 822M, 830M, 1122M, 1401M, 2000M KMH-2100S	N/A	N/A	N/A
HS-5285	Replacement Cartridge (1) One each					

Model Number	del Number Description Overall Di Model W		List F.O.B. Griffin
HS-5282	Low Flow (.34 GPM)	3.8" x 3.6" x 8.0"	\$800
HS-5283	Standard Flow (1.3 GPM)	3.8" x 3.6" x 8.0"	\$800
HS-5284	Fast Flow (4.2 GPM)	5.98" x 3.6" x 9.28"	\$800
HS-5285	Replacement Cartridge each		\$400



 ${
m HS-5282}$  -  ${
m EcO_3}$ lce Low Flow Ozone System  ${
m HS-5283}$  -  ${
m EcO_4}$ lce Standard Flow Ozone System



HS-5284 EcO<sub>3</sub>Ice Fast Flow Ozone System

The compact EcO<sub>3</sub>Ice ozone device uses a unique, synthetic diamond-based technology that continuously treats incoming water used by ice machines, killing bacteria, yeast and mold in the ice-making path from beginning to end. Reduces biofilm build-up, greatly extending required time between cleanings. With each cycle, EcO3Ice creates a small, safe but effective amount of pure ozone - nature's own sanitizer - which continuously treats the machine interior, storage bin, dispenser and drains.



HS-5285 EcO<sub>3</sub>Ice Ozone System Replacement Cartridge



## SUSHI CASES



### Features & Benefits of HOSHIZAKI Sushi Cases

- NEW Energy efficient LED lights with on/off switch
- Elegant curved front glass design enhances product on display
- Condenser airflow comes in the back and out the side
- Large diameter 1" drain at front, vinyl hose included
- NSF approved thermometer
- · Easy to clean ceiling
- Plate space on top of unit, 5.6 inches
- Larger front to back interior, 11 inches
- Interior floor has a radius at all four sides
- Self-contained refrigeration unit easy to install
- Large diameter upper evaporator with tin plating
- Slightly taller doors with plastic seal at end, opposite of the handle
- Solid food plates with radius groove to fit sushi foods



Model Number	Condenser	Refrigeration Unit Location (Front View)	Dimensions W x D x H	Shipping Dimensions W x D x H	Electrical	Shipping Weight	List F.O.B. Griffin
HNC-120BA-R-SL	Air-Cooled	Right Side	47 <sup>1/4</sup> " x 13 <sup>5/8</sup> x 11	51 <sup>1/4</sup> " x 16 <sup>7/8</sup> " x 20 <sup>3/8</sup> "	115V/60/1	104 Lbs.	\$4,610
HNC-120BA-L-SL	Air-Cooled	Left Side	47 <sup>1/4</sup> " x 13 <sup>5/8</sup> x 11	51 <sup>1/4</sup> " x 16 <sup>7/8</sup> " x 20 <sup>3/8</sup> "	115V/60/1	104 Lbs.	\$4,610
HNC-150BA-R-SL	Air-Cooled	Right Side	59 <sup>1/16</sup> x 13 <sup>5/8</sup> x 11	63" x 16 <sup>7/8</sup> " x 20 <sup>3/8</sup> "	115V/60/1	126 Lbs.	\$4,980
HNC-150BA-L-SL	Air-Cooled	Left Side	59 <sup>1/16</sup> x 13 <sup>5/8</sup> x 11	63" x 16 <sup>7/8</sup> " x 20 <sup>3/8</sup> "	115V/60/1	126 Lbs.	\$4,980
HNC-180BA-R-SL	Air-Cooled	Right Side	70 <sup>7/8</sup> x 13 <sup>5/8</sup> x 11	74 <sup>13/16</sup> " x 16 <sup>7/8</sup> " x 20 <sup>3/8</sup> "	115V/60/1	139 Lbs.	\$5,570
HNC-180BA-L-SL	Air-Cooled	Left Side	70 <sup>7/8</sup> x 13 <sup>5/8</sup> x 11	74 <sup>13/16</sup> " x 16 <sup>7/8</sup> " x 20 <sup>3/8</sup> "	115V/60/1	139 Lbs.	\$5,570
HNC-210BA-R-SL	Air-Cooled	Right Side	82 <sup>11/16</sup> x 13 <sup>5/8</sup> x 11	86 <sup>5/8</sup> " x 16 <sup>7/8</sup> " x 20 <sup>3/8</sup> "	115V/60/1	157 Lbs.	\$6,160
HNC-210BA-L-SL	Air-Cooled	Left Side	82 <sup>11/16</sup> x 13 <sup>5/8</sup> x 11	86 <sup>5/8</sup> " x 16 <sup>7/8</sup> " x 20 <sup>3/8</sup> "	115V/60/1	157 Lbs.	\$6,160

<sup>&</sup>quot;R" - Condensing Unit is on RIGHT from front view





<sup>&</sup>quot;L" - Condensing Unit is on LEFT from front view Not intended for overnight storage. NSF Standard 7







**HOSHIZAKI'S Steelheart Series** is a commercial line engineered for durability, performance and efficiency. As anyone that runs a commercial kitchen knows, only the strong survive. Just like our legendary ice makers, we've designed our new refrigeration series to survive conditions that would send lesser equipment to the scrap yard. Without compromising performance, Hoshizaki seeks natural solutions such as sustainable materials and hydrocarbon refrigerants for a clean and healthy environment. Combined with Hoshizaki's unique ducted airflow technology, food products remain fresh, nutritious, and safe as a result of uniform temperatures and quick recovery.

- All Stainless construction inside and out.
- Durable and easy to clean.
- Designed to be reliable.
- Fewer parts and non-critical features means less service calls.
- Top mount refrigeration is easier to clean and creates more interior and exterior storage space.
- Uprights accommodate full-size tray pans and roll through standard entryways with casters.
- Uses environmentally friendly R290 hydrocarbon refrigerant
- Endlessly configurable to meet workflow needs
- Maintains NSF safe temperatures in 100° environments.
- Air circulates evenly, even when over-stuffed. Zero hot spots.







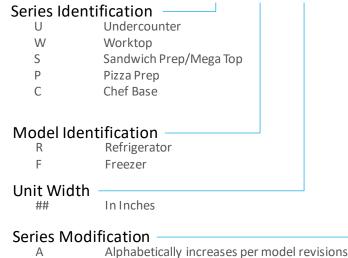
## REFRIGERATION MODEL NUMBER IDENTIFICATION CODE





### HORIZONTAL REFRIGERATION | MODEL NUMBER IDENTIFICATION CODE





### **SR48A-18MD2**

Mega Top Prep Table, Refrigerator, 48" Wide,

Revision A\*,

(18) %-Sized Pan Capacity in Rail, Door and 2 Drawers

\* The series modification letter can be generally ignored when talking about the unit, this letter is only important if you are getting Tech Support or ordering service parts.

### **Options Configuration**

-LP / -D Low Profile / Drawers

-#/-#D# Number of %-Sized Pan Capacity / Number of %-Sized Pan Capacity with Number of Drawers in Sandwich Prep -#M / -#MD# Number of %-Sized Pan Capacity / Number of %-Sized Pan Capacity with Number of Drawers in Mega Top

-01 Unit with Cylinder Lock

### **UPRIGHT REFRIGERATION | MODEL NUMBER IDENTIFICATION CODE**

	<u>R</u> <u>1</u> <u>A</u> - <u>FS</u>
Model Ident	ification  Refrigerator  Freezer
Number of S	One, Two, or Three Sections
Series Modi	fication Alphabetically increases per model revisions
Door Config	guration

-FS / -HS Full Height or Half Height Stainless Door

-FG / -HG Full Height or Half Height Glass Door

-FSL / -HSL Full Height or Half Height Stainless Door, Left Hand Hinge

### R1A-FS

Upright Refrigerator,
One Section,

Revision A\*,

Full Stainless Door

\* The series modification letter can be generally ignored when talking about the unit, this letter is only important if you are getting Tech Support or ordering service parts.



## WARRANTY

### **EFFECTIVE:** January 1, 2019

Supersedes all previous price lists

### TERMS and CONDITIONS

Prices are F.O.B. Factory. All prices and specifications are subject to change without notice. HOSHIZAKI reserves the right to determine point of shipment.

#### TERMS:

Terms are such as the Company may extend to the purchaser.

#### LOST OR DAMAGED SHIPMENTS:

Whenever seller shall deliver or cause to be delivered to a common carrier any goods ordered by consignee, whether the particular common carrier shall have been designated in the shipping instructions of the consignee or not, seller shall not be responsible for any delays or damage in shipment and the common carrier to which seller shall deliver goods shipped to the consignee is hereby declared to the agent of the consignee. Therefore it is the responsibility of the consignee to file claim with the carrier for lost or damaged shipments.

### WARRANTY

All units to be free from manufacturing defects, covered by:

#### **Commercial Series Refrigerators & Freezers**

3-Year - Parts & Labor on entire machine.

5-Year - Parts on Compressor.

#### Compact Undercounter Refrigerator - HR24B

3-Year - Parts & Labor on entire machine.

### **Back Bar Refrigerators & Glass Door Merchandisers**

3-Year - Parts & Labor on entire machine.

5-Year - Parts on Compressor.

#### Warranty

Warranty valid in United States, Canada, Puerto Rico, & U.S. Territories only. Contact Factory for Warranty in other Countries. Refer to manufacturer's full warranty for complete details. Suggested List Prices are intended only as a guide. This does not restrict the price seller may establish due to market conditions.

### AGENCY LISTINGS and MARKS





















## UPRIGHT REFRIGERATORS



- Stainless steel interior and exterior front, sides and top
- Unique ducted air distribution system, achieves uniform cabinet temperatures even when full
- Energy efficient thermostatic expansion valve
- Self-closing stainless steel doors with spring assist hinges, stay open feature and locks
- 4" Heavy duty stem casters standard

	STEELHEART	STEELHEART	STEELHEART	STEELHEART		
Model Number	R1A-FS(L)	R1A-HS(L)	R2A-FS	R2A-HS	CR3S-FS	CR3S-HS
Interior Storage Capacity (AHAM)	23.10 ft³	23.10 ft <sup>3</sup>	50.37 ft <sup>3</sup>	50.37 ft <sup>3</sup>	(L) 47.2 ft <sup>3</sup> (R) 20.9 ft <sup>3</sup>	(L) 47.0 ft <sup>3</sup> (R) 20.8 ft <sup>3</sup>
Overall Dimensions (W x D x H including 4" casters)	27.5" x 33.5" x 79.5"	27.5" x 33.5" x 79.5"	55" x 335" x 79.5"	55" x 335" x 79.5"	83" x 34" x 79.5"	83" x 34" x 79.5"
Depth with doors open at 90°	59.25"	59.25"	59.25"	59.75"	59.75"	59.75"
Interior Door opening width	21.75"	21.75"	21.75"	21.75"	22"	22"
Interior Door opening height	59.25"	59.25"	59.25"	79.5"	59.25"	27.75"
Adjustable Shelves	3	3	6	6	6 (L) / 3 (R)	6 (L) / 3 (R)
Shelf Dimensions (W x D)	21.25" x 26"	21.25" x 26"	21.25" x 26"	21.25" x 26"	(L) 24" x 24.75" (R) 21.25" x 26"	(L) 24" x 24.75" (R) 21.25" x 26"
Crated Shipping Weight	345 lbs.	345 lbs.	562 lbs.	562 lbs.	895 lbs.	895 lbs.
Crated Shipping Dimensions (L x W x H)	37.5" x 31.5" x 81"	37.5" x 31.5" x 81"	58" x 37.5" x 81"	58" x 37.5" x 81"	86" x 36.5" x 83"	86" x 36.5" x 83"
Voltage	115V/60/1	115V/60/1	115V/60/1	115V/60/1	115V/60/1	115V/60/1
Amperage (AMP)	4.3	4.3	7.1	7.1	12	12
HACR Breaker (AMP)	15	15	15	15	20	20
*Energy Consumption (kWh / day) ENERGY STAR / DOE	1.25	1.25	3.47	2.48	4.03	3.77
*Heat Rejection (BTU / hr)	317	317	513	513	595 (L) / 367 (R)	595 (L) / 367 (R)
Voltage Range	104 - 126	104 - 126	104 - 126	104 - 126	104 - 126	104 - 126
Ambient Temp. Range	45° - 100°F	45° - 100°F				
Control Set Point Range	33° - 52°F	33° - 52°F	31° - 52°F	31° - 52°F	33° - 52°F	33° - 52°F
Refrigerant	R290	R290	R290	R290	R-134a	R-134a
List F.O.B. Griffin	\$5,980	\$7,140	\$7,960	\$9,670	\$14,340	\$16,390

<sup>\*</sup>Based on 100°F ambient cycling at set point

See Refrigeration Accessories on pages 76-79 for options and prices









## UPRIGHT REFRIGERATORS









- Stainless steel interior and exterior front, sides and top
- Energy efficient thermostatic expansion valve/self contained refrigeration system
- Unique ducted air distribution system, achieves a uniform cabinet temperatures even when full
- Glass doors are energy efficient multi pane, argon filled with locks
- FG models come with energy efficient vertical LED lights
- 4" Heavy duty stem casters standard

STEELHEART

STEELHEART

Model Number	R1A-FG	R1A-HG	CR2S-FG	CR3S-FG
Interior Storage Capacity (AHAM)	23.10 ft³	20.9 ft <sup>3</sup>	47.2 ft³	68.1 ft <sup>3</sup> Total; 47.2 ft <sup>3</sup> (L) / 20.1 ft <sup>3</sup> (R)
Overall Dimensions (W x D x H including 4" casters)	27.5" x 34.5" x 79.5"	27.5" x 34.5" x 79.5"	55" x 34.75" x 79.5"	83" x 34.75" x 79.5"
Depth with doors open at 90°	57"	57"	57.25"	57.25"
Interior Door opening width	21.75"	21.75"	22"	22"
Interior Door opening height	59.25"	59.25"	59.5"	59.5"
Adjustable Shelves	3	3	6	9 Total; 6 (L) / 3 (R)
Shelf Dimensions (W x D)	21.25" x 26"	21.25" x 26"	24" x 24.75"	(L) 24" x 24.75" (R) 21.25" x 26"
Crated Shipping Weight	350 lbs.	345 lbs.	540 lbs.	895 lbs.
Crated Shipping Dimensions (L x W x H)	37.5" x 31.5" x 81"	37.5" x 31.5" x 81"	58" x 36.5" x 83"	86" x 37.5" x 83"
Voltage	115V/60/1	115V/60/1	115V/60/1	115V/60/1
Amperage (AMP)	4.7	4.7	7	12
HACR Breaker (AMP)	15	15	15	20
*Energy Consumption (kWh / day) ENERGY STAR / DOE	2.47	2.56	4.85	4.85 (L) / 2.56 (R)
*Heat Rejection (BTU / hr)	639	639	928	928 (L) / 570 (R)
Voltage Range	104 - 126	104 - 126	104 - 126	104 - 126
Ambient Temp. Range	45° - 100°F	45° - 100°F	45° - 100°F	45° - 100°F
Control Set Point Range	31° - 52°F	31° - 52°F	31° - 52°F	31° - 52°F
Refrigerant	R290	R290	R-134a	R-134a
List F.O.B. Griffin	\$7,430	\$8,925	\$10,200	\$20,330

\*Based on 100°F ambient cycling at set point See Refrigeration Accessories on pages 76-79 for options and prices



## TO SHIZA

## UPRIGHT FREEZERS



- Stainless steel interior and exterior front, sides and top
- 4" Heavy duty stem casters standard
- Unique ducted air distribution system, achieves a uniform cabinet temperatures even when full
- Energy efficient thermostatic expansion valve
- Self-closing stainless steel doors with spring assist hinges, stay open feature and locks

STEELHEART	STEELHEART	STEELHEART
OTELETICATIT	OTELLITERITI	OTELETICATIT

Model Number	F1A-FS(L)	CF1S-HS(L)	F2A-FS	F2A-HS	CF3S-FS	CF3S-HS
Interior Storage Capacity (AHAM)	23.1 ft³	20.8 ft <sup>3</sup>	50.37 ft <sup>3</sup>	47.0 ft <sup>3</sup>	68.1 ft <sup>3</sup>	67.8 ft <sup>3</sup>
Overall Dimensions (W x D x H including 4" casters)	27.5" x 33.5" x 79.5"	27.5" x 34" x 79.5"	55" x 33.5" x 79.5"	55" x 34" x 79.5"	83" x 34" x 79.5"	83" x 34" x 79.5"
Depth with doors open at 90°	59.25"	59.75"	59.25"	59.75"	59.75"	59.75"
Interior Door opening width	21.75"	22"	21.75"	21.75"	22"	22"
Interior Door opening height	59.25"	27.75"	59.25"	27.75"	59.25"	27.75"
Adjustable Shelves	3	3	6	6	6 (L) / 3 (R)	6 (L) / 3 (R)
Shelf Dimensions (W x D)	21.25" x 26"	21.25" x 26"	21.25"x26"	21.25" x 26"	(L) 24" x 24.75" (R) 21.25" x 26"	(L) 24" x 24.75" (R) 21.25" x 26"
Crated Shipping Weight	345 lbs.	360 lbs.	562 lbs.	562 lbs.	905 lbs.	905 lbs.
Crated Shipping Dimensions (L x W x H)	31.5" x 37.5" x 81"	31.5" x 37.5" x 83"	58" x 36.5" x 83"	58" x 37.5" x 81"	86" x 36.5" x 83"	86" x 36.5" x 83"
Voltage	115V/60/1	115V/60/1	115V/60/1	115V/60/1	230/115V/60/1	230/115V/60/1
Amperage (AMP)	8.46	9.0	8.7	8.7	9.5	9.5
HACR Breaker (AMP)	15	15	15	15	20	20
*Energy Consumption (kWh / day) ENERGY STAR / DOE	6.25	5.48	12.16	12.16	15.94	15
*Heat Rejection (BTU / hr)	1178	1704	1820	1820	2148 (L) / 1589 (R)	2148 (L) / 1589 (R)
Voltage Range	104 - 126	104 - 126	104 - 126	104 - 126	104 - 126	104 - 126
Ambient Temp. Range	45° - 100°F	45° - 100°F	45° - 100°F	45° - 100°F	45° - 100°F	45° - 100°F
Control Set Point Range	-10° - +12°F	-10° - +12°F	-10° - +12°F	-10° - +12°F	-10° - +12°F	-10° - +12°F
Refrigerant	R290	R-404A	R290	R290	R-404A	R-404A
List F.O.B. Griffin	\$7,470	\$8,500	\$10,480	\$11,960	\$16,070	\$17,830

<sup>\*</sup>Based on 100°F ambient cycling at set point

See Refrigeration Accessories on pages 76-79 for options and prices









## **UPRIGHT FREEZERS**





CF2S-FG

- Stainless steel interior and exterior front, sides and top
- Energy efficient thermostatic expansion valve
- Unique ducted air distribution system, achieves a uniform cabinet temperatures even when full
- Glass doors are energy efficient multi pane, argon filled with locks
- FG models come with energy efficient vertical LED lights
- 4" Heavy duty stem casters standard

STEELHEART

Model Number	F1A-FG	CF2S-FG	
Nominal Storage Capacity	23.3 ft³	51.0 ft³	
Interior Storage Capacity (AHAM)	23.10 ft <sup>3</sup>	47.2 ft <sup>3</sup>	
Overall Dimensions (W x D x H including 4" casters)	27.5" x 34.5" x 79.5"	55" x 34.75" x 79.5"	
Depth with doors open at 90°	57"	57.25"	
Interior Door opening width	21.75"	22"	
Interior Door opening height	59.25	59.5"	
Adjustable Shelves	3	6	
Shelf Dimensions (W x D)	21.25" x 26"	24" x 24.75"	
Crated Shipping Weight	365 lbs.	545 lbs.	
Crated Shipping Dimensions (L x W x H)	31.5" x 37.5" x 81"	58" x 37.5" x 83"	
Voltage	115V/60/1	115V/60/1	
Amperage (AMP)	8.5	11	
HACR Breaker (AMP)	15	15	
*Energy Consumption (kWh / day) ENERGY STAR / DOE	7.73	14.21	
*Heat Rejection (BTU / hr)	806	2122.5	
Voltage Range	104 - 126	104 - 126	
Ambient Temp. Range	45° - 100°F	45° - 80°F	
Control Set Point Range	-10° - +12°F	-10° - +12°F	
Refrigerant	R290	R-404A	
List F.O.B. Griffin	\$11,000	\$15,550	

<sup>\*</sup>Based on 100°F ambient cycling at set point

See Refrigeration Accessories on pages 76-79 for options and prices

## COMPACT UNDERCOUNTER REFRIGERATOR







#### HR24B ENERGY STAR Qualified

- · Stainless steel exterior
- UL approval for outdoor use
- · ADA Compliant
- Energy efficient, one piece ABS interior liner
- Door is stainless steel exterior, aluminum interior and is field reversible
- Ducted air flow for even air distribution throughout cabinet
- Built-in cabinet installation with louvered trim

Model Number	HR24B		
Interior Storage Capacity (AHAM)	4.0 ft <sup>3</sup>		
Overall Dimensions (W x D x H including legs)	23.4" x 24.5" x 31.5"		
Depth with doors open at 90°	51.5"		
Interior Door opening width	18.1"		
Adjustable Shelves	3		
Shelf Dimensions (W x D)	(1) 19.13" x 17" (2) 19.13" x 12"		
Crated Shipping Weight	115 lbs		
Crated Shipping Dimensions (L x W x H)	24" x 26" x 36.6"		
Voltage	115V/60/1		
Amperage (AMP)	1.15		
HACR Breaker (AMP)	15		
Energy Consumption (kWh / day) ENERGY STAR / DOE	0.51		
Voltage Range	104 - 127		
Ambient Temp. Range	60° - 95°F		
Control Set Point Range	34° - 52°F		
Refrigerant	R600a		
List F.O.B. Griffin	\$2,850		

ACCESSORIES:

**HS-5057** - Tempered Glass Shelves, 3 pack

\$200











## UNDERCOUNTER REFRIGERATORS



- Stainless steel interior and exterior front, sides and top
- Engineered to maintain NSF-7 temperatures in 100°F ambient
- Field reversible doors

- Cabinet and doors are insulated with 2" foamed in place polyurethane
- 4" Stem casters standard (2.25" casters LP model)
- Electronic controls

Model Number	UR27A UR27A-01** (01 Cylinder Door Lock)	UR27A-LP Low Profile unit meets ADA requirements	UR36A UR36A-01** (01 Cylinder Door Lock)	UR48A UR48A-01** (01 Cylinder Door Lock)	UR60A UR60A-01** (01 Cylinder Door Lock)	UR72A UR72A-01** (01 Cylinder Door Lock)
Nominal Storage Capacity	7.21 ft³	7.2 ft³	9.9 ft³	13.66 ft³	17.55 ft³	21.25 ft³
Interior Storage Capacity (AHAM)	6.22 ft <sup>3</sup>	6.22 ft <sup>3</sup>	8.7 ft <sup>3</sup>	12 ft³	15.38 ft³	18.63 ft <sup>3</sup>
Overall Dimensions (W x D x H including 4" casters)	27" x 30" x 33.63"	27" x 30" x 32.25"	36" x 30" x 33.63"	48" x 30" x 33.63"	60" x 31" x 33.63"	72" x 30" x 33.63"
Depth with doors open at 90°	55.5"	55.5"	58.5"	52.5"	57.5"	51.5"
Interior Door opening width	N/A	22.75"	25.5"	19.5"	25.5"	19.5"
Interior Door opening height	22.6"	22.9"	23"	23"	23"	23"
Adjustable Shelves	1	1	1	2	2	3
Shelf Dimensions (W x D)	27"x16"	22" x 16"	31" x 16"	21.5" x 16"	27.25" x 16"	22" x 16"
Crated Shipping Weight	156 lbs.	156 lbs.	157 lbs.	222 lbs.	272 lbs.	317 lbs.
Crated Shipping Dimensions (L x W x H)	31.5"x 34" x 36.5"	31.5" x 34" x 36.5"	40.5" x 34" x 36.5"	52.5" x 34" x 36.5"	62.5" x 34" x 36.5"	74" x 34" x 40.5"
Voltage	115V/60/1	115V/60/1	115V/60/1	115V/60/1	115V/60/1	115V/60/1
Amperage (AMP)	2.5	2.5	2.4	2.6	3.1	3.0
HACR Breaker (AMP)	15	15	15	15	15	15
Energy Consumption (kWh / day) ENERGY STAR / DOE	2.5	.63	.54	0.8	0.89	1.3
Heat Rejection (BTU / hr)	190	190	222	215	291	263.5
Voltage Range	104 - 126	104 - 126	104 - 126	104 - 126	104 - 126	104 - 126
Ambient Temp. Range	45° - 100°F	45° - 100°F	45° - 100°F	45° - 100°F	45° - 100°F	45° - 100°F
Temperature Range	32° - 52°F	32° - 52°F	32° - 52°F	32° - 52°F	32° - 52°F	32° - 52°F
Refrigerant	R290	R290	R290	R290	R290	R290
List F.O.B. Griffin	\$3,580 **\$3,830	\$3,580	\$4,900 **\$5,150	\$5,380 **\$5,880	\$5,970 **\$6,470	\$6,840 **\$7,590

<sup>\*\*</sup>SPECIAL ORDER - Please contact your local HOSHIZAKI Sales Representative for availability. See Refrigeration Accessories on pages 76-79 for options and prices







# UNDERCOUNTER GLASS DOOR REFRIGERATORS & FREEZER







UR27A-GLP01 ENERGY STAR Qualified



UR48A-GLP01 ENERGY STAR Qualified



UF27A-GLP01 ENERGY STAR Qualified

- Stainless steel interior and exterior front, sides and top
- Standard 2.25" casters (2 with brakes)
- Engineered to maintain NSF-7 temperatures in 100°F ambient
- Field reversible glass doors

- Energy efficient LED interior lights with on/off switch
- Meets ADA requirements
- Glass doors with locks are energy efficient multi pane, argon filled

Model Number	UR27A-GLP01	UR48A-GLP01	UF27A-GLP01	
Nominal Storage Capacity	7.21 ft³	13.66 ft <sup>3</sup>	7.21 ft³	
Interior Storage Capacity (AHAM)	6.22 ft <sup>3</sup>	12 ft³	6.22 ft <sup>3</sup>	
Overall DimensionsW x D x H includ- ing 2.25" casters)	27" x 32.5" x 31.9"	48" x 31.5" x 31.9"	27" x 31" x 31.9"	
Depth with doors open at 90°	55.5"	52"	55.5"	
Interior Door opening width	22.6"	19.5"	22.6"	
Interior Door opening height	23"	23"	23"	
Adjustable Shelves	1	1	1	
Shelf Dimensions (W x D)	22" x 16"	21.38" x 16"	22" x 16"	
Crated Shipping Weight	179 lbs.	265 lbs.	156 lbs.	
Crated Shipping Dimensions (L x W x H)	29.25" x 36" x 35.5"	52.5" x 36" x 35.5"	36" x 31.5" x 35.5"	
Voltage	115V/60/1	115V/60/1	115V/60/1	
Amperage (AMP)	2.9	2.6	2.5	
HACR Breaker (AMP)	15	15	15	
Energy Consumption (kWh / day) ENERGY STAR / DOE	.86	1.15	3.66	
Heat Rejection (BTU / hr)	463	465	463	
Voltage Range	104 - 126	104 - 126	104 - 126	
Ambient Temp. Range	45° - 100°F	45° - 100°F	45° - 100°F	
Temperature Range	32° - 52°F	32° - 52°F	-10° - 10°F	
Refrigerant	R290	R290	R290	
List F.O.B. Griffin	\$5,320	\$7,780	\$5,700	

Made to order: Please contact your local Hoshizaki Sales Representaive for availability. See Refrigeration Accessories on pages 76-79 for options and prices









## UNDERCOUNTER FREEZERS









- Stainless steel interior and exterior front, sides and top
- Engineered to maintain NSF-7 temperatures in 100°F ambient
- Field reversible doors

- Cabinet and doors are insulated with 2" foamed in place polyurethane
- 4" Stem casters standard (2.25" casters LP model)
- Electronic controls

Model Number	UF27A UF27A-01** (01 Cylinder Door Lock)	UF27A-LP Low Profile unit meets ADA requirements	UF48A UF48A-01** (01 Cylinder Door Lock)	UF60A UF60A-01** (01 Cylinder Door Lock)
Nominal Storage Capacity	7.2 ft <sup>3</sup>	7.2 ft³	13.66 ft <sup>3</sup>	17.55 ft³
Interior Storage Capacity (AHAM)	6.22 ft <sup>3</sup>	6.22 ft <sup>3</sup>	11.95 ft³	15.38 ft³
Overall Dimensions (W x D x H including 4" casters)	27" x 30" x 33.63"	27" x 30" x 32.25"	48" x 30" x 33.63"	60" x 30" x 33.63"
Depth with doors open at 90°	54.5"	55.5"	52.5"	58.5"
Interior Door opening width	22.75"	22.75"	19.5"	25.5"
Interior Door opening height	23"	23"	23"	23"
Adjustable Shelves	1	1	2	2
Shelf Dimensions (W x D)	22" x 16"	22" x 16"	21.5" x 16"	27.25" x 16"
Crated Shipping Weight	156 lbs.	156 lbs.	222 lbs.	268 lbs.
Crated Shipping Dimensions (L x W x H)	31.5" x 34" x 36.5"	31.5" x 34" x 36.5"	52.5" x 34" x 36.5"	62" x 34" x 36.5"
Voltage	115V/60/1	115V/60/1	115V/60/1	115V/60/1
Amperage (AMP)	2.5	2.3	5.9	5.6
HACR Breaker (AMP)	15	15	15	15
Energy Consumption (kWh / day) ENERGY STAR / DOE	2.08	2.49	3.64	4.22
Heat Rejection (BTU / hr)	463	492	656	804.2
Voltage Range	104 - 126	104 - 126	104 - 126	104 - 126
Ambient Temp. Range	45° - 100°F	45° - 100°F	45° - 100°F	45° - 100°F
Temperature Range	-10° - +10°F	-10° - +10°F	-10° - +10°F	-10° - +10°F
Refrigerant	R290	R290	R290	R290
List F.O.B. Griffin	\$4,190 **\$4,580	\$4,310	\$6,240 **\$6,780	\$7,750 **\$8,200

<sup>\*\*</sup>SPECIAL ORDER - Please contact your local HOSHIZAKI Sales Representative for availability. See Refrigeration Accessories on pages 76-79 for options and prices







# UNDERCOUNTER REFRIGERATORS with DRAWERS







ENERGY STAR Qualified



ENERGY STAR Qualified





UR60A-D4 ENERGY STAR Qualified

UR72A-D6 ENERGY STAR Qualified

- Stainless steel interior and exterior front, sides and top
- Cabinet and drawers are insulated with 2" foamed in place polyurethane
- Engineered to maintain NSF-7 temperatures in 100°F ambient
- Heavy duty drawers with removeable gaskets
- 4" Stem casters standard
- Electronic controls

Model Number	UR27A-D2	UR48A-D4	UR60A-D4	UR72A-D6
Nominal Storage Capacity	7.21 ft³	13.66 ft <sup>3</sup>	17.55 ft³	21.25 ft <sup>3</sup>
Interior Storage Capacity (AHAM)	6.22 ft <sup>3</sup>	12 ft³	15.38 ft <sup>3</sup>	18.63 ft <sup>3</sup>
Overall Dimensions (W x D x H including 4" casters)	27" x 30" x 33.63"	48" x 30" x 33.63"	60" x 30" x 33.63"	72" x 30" x 33.63"
Depth with Drawer Fully Open	51"	52"	52"	52"
Drawer opening width	22.6"	19.5"	25.5"	19.5"
Drawer opening height	22.9"	22.9"	22.9"	23"
Drawer Pan Capacity (pans by others)	(1) 12" x 20" x 6" deep pan per drawer	(1) 1/2 and (1) 1/3 size pan per drawer, 6" deep	(1) 12" x 20" x 6" deep pan per drawer	(1) 1/2 and (1) 1/3 size pan per drawer, 6" deep
Pan Capacity (# of 1/6 size x 4" deep)	N/A	N/A	N/A	N/A
Crated Shipping Weight	176 lbs.	262 lbs.	308 lbs.	372 lbs.
Crated Shipping Dimensions (L x W x H)	31.5" x 34" x 36.5"	52.5" x 34" x 36.5"	62" x 34" x 36.5"	74" x 34" x 36.5"
Voltage	115V/60/1	115V/60/1	115V/60/1	115V/60/1
Amperage (AMP)	2.5	2.6	3.3	3.5
HACR Breaker (AMP)	15	15	15	15
Energy Consumption (kWh / day) ENERGY STAR / DOE / NSF	1.34	1.4	2.6	2.8
Heat Rejection (BTU / hr)	190	203	370	398
Voltage Range	104 - 126	104 - 126	104 - 126	104 - 126
Ambient Temp. Range	45° - 100°F	45° - 100°F	45° - 100°F	45° - 100°F
Temperature Range	32° - 52°F	32° - 52°F	32° - 52°F	32° - 52°F
Refrigerant	R290	R290	R290	R290
List F.O.B. Griffin	\$5,710	\$9,500	\$10,640	\$13,830





See Refrigeration Accessories on pages 76-79 for options and prices



# UNDERCOUNTER FREEZERS WITH DRAWERS





- Stainless steel interior and exterior front, sides and top
- Cabinet and drawers are insulated with 2" foamed in place polyurethane
- Engineered to maintain NSF-7 temperatures in 100°F ambient
- · Heavy duty drawers with removeable gaskets
- 4" Stem casters standard
- Electronic controls

Model Number	UF27A-D2	UF48A-D4
Nominal Storage Capacity	7.21 ft³	13.66 ft <sup>3</sup>
Interior Storage Capacity (AHAM)	6.22 ft³	12 ft³
Overall Dimensions (W x D x H including 4" casters)	27" x 30" x 33.63"	48" x 30" x 33.63
Depth with Drawer Fully Open	52"	52"
Drawer Pan Capacity (pans by others)	(1) 12" x 20" x 6" deep pan per drawer	(1) 1/2 size and (1) 1/3 Size, 6" deep
Crated Shipping Weight	176 lbs.	262 lbs.
Crated Shipping Dimensions (L x W x H)	34" x 31.5" x 36.5"	52.5" x 34" x 36.5"
Voltage	115V/60/1	115V/60/1
Amperage (AMP)	2.5	5.9
HACR Breaker (AMP)	15	15
Energy Consumption (kWh / day) ENERGY STAR / DOE / NSF	4.41	5.9
Heat Rejection (BTU / hr)	627	864
Voltage Range	104 - 126	104 - 126
Ambient Temp. Range	45° - 100°F	45° - 100°F
Temperature Range	-10° - +10°F	-10° - +10°F
Refrigerant	R290	R290
List F.O.B. Griffin	\$6,780	\$10,340





## **WORKTOP REFRIGERATORS**











Qualified

WR27A(-01) ENERGY STAR Qualified

WR36A(-01)
ENERGY STAR
Qualified

WR48A(-01) ENERGY STAR Qualified

• Stainless steel interior and exterior front, sides and top

- Cabinet and doors are insulated with 2" foamed in place polyurethane
- Engineered to maintain NSF-7 temperatures in 100°F ambient
- Field reversible doors
- Electronic controls
- 6" Stem casters standard

Model Number	WR27A WR27A-01** (01 Cylinder Door Lock)	WR36A WR36A-01** (01 Cylinder Door Lock)	WR48A WR48A-01** (01 Cylinder Door Lock)	WR60A WR60A-01** (01 Cylinder Door Lock)	WR72A WR72A-01** (01 Cylinder Door Lock)
Nominal Storage Capacity	7.21 ft³	9.9 ft³	13.66 ft³	17.55 ft³	21.25 ft³
Interior Storage Capacity (AHAM)	6.22 ft³	8.7 ft <sup>3</sup>	12 ft³	15.38 ft³	18.63 ft³
Overall Dimensions (W x D x H including 6" casters)	27" x 30" x 40"	36" x 30" x 40"	48" x 30" x40"	60" x 30" x 40"	72" x 30" x 40"
Depth with doors open at 90°	55.5"	58.5"	52.5"	58.5"	51.5"
Interior Door opening width	22.6"	25.5"	19.5"	25.5"	19.5"
Interior Door opening height	23"	23"	23"	23"	23"
Adjustable Shelves	1	1	2	2	3
Shelf Dimensions (W x D)	22" x 16"	31" x 16"	21.38" x 16"	27.25" x 16"	22" x 16"
Crated Shipping Weight	156 lbs.	187 lbs.	223 lbs.	272 lbs.	317 lbs.
Crated Shipping Dimensions (L x W x H)	31.5" x 34" x 40.5"	40.5" x 34" x 40.5"	52.5" x 34" x 40.5"	62.5" x 34" x 40.5"	74.5" x 34" x 40.75"
Voltage	115V/60/1	115V/60/1	115V/60/1	115V/60/1	115V/60/1
Amperage (AMP)	2.5	2.4	2.6	3.1	4.2
HACR Breaker (AMP)	15	15	15	15	15
Energy Consumption (kWh / day) ENERGY STAR / DOE	.63	.54	.80	.89	1.3
Heat Rejection (BTU / hr)	190	222	215	291	263.5
Voltage Range	104 - 126	104 - 126	104 - 126	104 - 126	104 - 126
Ambient Temp. Range	45° - 100°F				
Temperature Range	32° - 52°F				
Refrigerant	R290	R290	R290	R290	R290
List F.O.B. Griffin	\$3,750 **\$4,000	\$5,170 **\$5,420	\$5,630 **\$6,130	\$6,250 **\$6,750	\$7,170 **\$7,920

<sup>\*\*</sup>SPECIAL ORDER - Please contact your local HOSHIZAKI Sales Representative for availability. See Refrigeration Accessories on pages 76-79 for options and prices









## **WORKTOP FREEZERS**







- Stainless steel interior and exterior front, sides and top
- Cabinet and doors are insulated with 2" foamed in place polyurethane
- Engineered to maintain NSF-7 temperatures in 100°F ambient
- Field reversible doors
- Electronic controls
- 6" Stem casters standard

Model Number	WF27A         WF48A           Model Number         WF27A-01**         WF48A-01*           (01 Cylinder Door Lock)         (01 Cylinder Door Lock)		WF60A WF60A-01** (01 Cylinder Door Lock)
Nominal Storage Capacity	7.2 ft <sup>3</sup>	13.66 ft <sup>3</sup>	17.55 ft³
Interior Storage Capacity (AHAM)	6.2 ft <sup>3</sup>	12 ft³	15.38 ft³
Overall Dimensions (W x D x H including 6" casters)	27" x 30" x 40"	48" x 30" x 40"	60" x 30" x 40"
Depth with doors open at 90°	55.5"	52.5"	58.5"
Interior Door opening width	22.75"	19.5"	25.5"
Interior Door opening height	23"	23"	23"
Adjustable Shelves	1	2	2
Shelf Dimensions (W x D)	22" x 16.0"	21.3" x 16"	27.25" x 16"
Crated Shipping Weight	156 lbs.	223 lbs.	272 lbs.
Crated Shipping Dimensions (L x W x H)	31.5" x 34" x 40.5"	52.5" x 34" x 40.5"	62" x 34" x 40.5"
Voltage	115V/60/1	115V/60/1	115V/60/1
Amperage (AMP)	2.5	5.9	5.6
HACR Breaker (AMP)	15	15	15
Energy Consumption (kWh / day) ENERGY STAR / DOE	2.08	3.64	4.22
Heat Rejection (BTU / hr)	463	656	804.2
Voltage Range	104 - 126	104 - 126	104 - 126
Ambient Temp. Range	45° - 100°F	45° - 100°F	45° - 100°F
Temperature Range	-10° - +10°F	-10° - +10°F	-10° - +10°F
Refrigerant	R290	R290	R290
List F.O.B. Griffin	\$4,400 **\$4,620	\$6,520 **\$6,980	\$8,070 **\$8,520

<sup>\*\*</sup>SPECIAL ORDER - Please contact your local HOSHIZAKI Sales Representative for availability. See Refrigeration Accessories on pages 76-79 for options and prices







# WORKTOP REFRIGERATORS with DRAWERS









**ENERGY STAR** 

Qualified



Qualified

- Stainless steel interior and exterior front, sides and top
- Cabinet and drawers are insulated with 2" foamed in place polyurethane
- Engineered to maintain NSF-7 temperatures in 100°F ambient
- Heavy duty drawers with removeable gaskets
- 6" Stem casters standard
- Electronic controls

Model Number	WR27A-D2	WR48A-D4	WR60A-D4	WR72A-D6
Nominal Storage Capacity	7.21ft³	13.66 ft <sup>3</sup>	17.55 ft³	21.25 ft³
Interior Storage Capacity (AHAM)	6.22 ft <sup>3</sup>	12 ft³	15.38 ft³	18.63 ft <sup>3</sup>
Overall Dimensions (W x D x H including 6" casters)	27" x 30" x 40"	48" x 30" x 40"	60" x 30" x 40"	72" x 30" x 40"
Depth with Drawer Fully Open	51"	52"	52"	52"
Drawer opening width	22"	19.5"	25.5"	19.5"
Drawer opening height	23"	22.9"	22.9"	23"
Drawer Pan Capacity (pans by others)	(1) 12" x 20" x 6" deep pan per drawer	(1) 1/2 and (1) 1/3 size pan per drawer, 6" deep	(1) 12" x 20" x 6" deep pan per drawer	(1) 1/2 and (1) 1/3 size pan per drawer, 6" deep
Pan Capacity (# of 1/6 size x 4" deep)	N/A	N/A	N/A	N/A
Crated Shipping Weight	176 lbs.	263 lbs.	312 lbs.	377 lbs.
Crated Shipping Dimensions (L x W x H)	31.5" x 34" x 40.5"	52.5" x 34" x 40.5"	62.5" x 34" x 40.5"	74" x 34" x 40.5"
Voltage	115V/60/1	115V/60/1	115V/60/1	115V/60/1
Amperage (AMP)	2.6	2.6	3.3	3.5
HACR Breaker (AMP)	15	15	15	15
Energy Consumption (kWh / day) ENERGY STAR / DOE / NSF	1.34	2.6	2.6	2.8
Heat Rejection (BTU / hr)	190	203	370	398
Voltage Range	104 - 126	104 - 126	104 - 126	104 - 126
Ambient Temp. Range	45° - 100°F	45° - 100°F	45° - 100°F	45° - 100°F
Temperature Range	32° - 52°F	32° - 52°F	32° - 52°F	32° - 52°F
Refrigerant	R290	R290	R290	R290
List F.O.B. Griffin	\$5,830	\$9,660	\$10,860	\$14,310

<sup>\*\*</sup>SPECIAL ORDER - Please contact your local HOSHIZAKI Sales Representative for availability. See Refrigeration Accessories on pages 76-79 for options and prices









# WORKTOP FREEZER with DRAWERS





- Stainless steel interior and exterior front, sides and top
- Cabinet and drawers are insulated with 2" foamed in place polyurethane
- 6" Stem casters standard

- Heavy duty drawers with removeable gaskets
- Engineered to maintain NSF-7 temperatures in 100°F ambient
- Electronic controls

Model Number	WF27A-D2	WF48A-D4
Nominal Storage Capacity	7.21 ft³	13.66 ft <sup>3</sup>
Interior Storage Capacity (AHAM)	6.22 ft³	12 ft³
Overall Dimensions (W x D x H including 6" casters)	27" x 30" x 40"	48" x 30" x 40"
Depth with Drawer Fully Open	52"	52"
Drawer Pan Capacity (pans by others)	(1) 12" x 20" x 6" deep pan per drawer	(1) 1/2 Size and (1) 1/3 Size, 6" deep
Crated Shipping Weight	176 lbs.	263 lbs.
Crated Shipping Dimensions (L x W x H)	34" x 31.5" x 40.5"	52.5" x 34" x 40.5"
Voltage	115V/60/1	115V/60/1
Amperage (AMP)	2.5	5.9
HACR Breaker (AMP)	15	15
Energy Consumption (kWh / day) ENERGY STAR / DOE	4.41	6.08
Heat Rejection (BTU / hr)	627	864
Voltage Range	104 - 126	104 - 126
Ambient Temp. Range	45° - 100°F	45° - 100°F
Temperature Range	-10° - +10°F	-10° - +10°F
Refrigerant	R290	R290
List F.O.B. Griffin	\$7,080	\$10,660

See Refrigeration Accessories on pages 76-79 for options and prices



# DRAWER / DOOR COMBINATIONS







- Stainless steel interior and exterior front sides and top
- Door/Drawer configuration can be located in any cabinet section
- Engineered to maintain NSF-7 temperatures in 100°F ambient.
- Cabinet and drawers are insulated with 2" foamed in place polyurethane
- · Enamel coated evaporator coil
- Field reversible doors

Model Number	UR48A-D2	UR60A-D2	WR48A-D2	WR60A-D2
Nominal Storage Capacity	13.66 ft <sup>3</sup>	17.55 ft³	13.66 ft <sup>3</sup>	17.55 ft³
Interior Storage Capacity (AHAM)	12 ft³	15.38 ft <sup>3</sup>	12 ft³	15.38 ft³
Overall Dimensions (L x W x H)	48" x 30" x 33.63" (including 4" casters)	60" x 30" x 33.63" (including 4" casters)	48" x 30" x 40" (including 4" casters)	60" x 30" x 40" (including 4" casters)
Depth with Door Open at 90°	51.5"	58.5"	51.5"	58.5"
Depth with drawer fully open	52"	52"	52"	52"
Door opening width	19.5"	25.5"	19.5"	25.5"
Door opening height	23"	23"	23"	23"
Adjustable Shelves / Shelf Dimensions (WxD)	(1) 21.38" x 16"	(1) 27.25" x 16"	(1) 21.38" x 16"	(1) 27.25" x 16"
Drawer Pan Capacity (pans by others)	(1) 1/2 and (1) 1/3 size pans, 6" deep	(1) full size pan, 6" deep	(1) 1/2 and (1) 1/3 size pans, 6" deep	(1) full size pan, 6" deep
Crated Shipping Weight	241 lbs.	288 lbs.	241 lbs.	288 lbs.
Crated Shipping Dimensions (L x W x H)	52.5" x 34" x 36.5"	62.5" x 34" x 36.5"	52.5" x 34" x 40.5"	62.5" x 34" x 40.5"
Voltage	115V/60/1	115V/60/1	115V/60/1	115V/60/1
Amperage (AMP)	2.6	3.3	2.6	3.3
HACR Breaker (AMP)	15	15	15	15
Energy Consumption (kWh / day) ENERGY STAR / DOE	1.4	2.6	1.4	2.6
Heat Rejection (BTU / hr)	203	370	203	370
Voltage Range	104 - 126	104 - 126	104 - 126	104 - 126
Ambient Temp. Range	45° -100°F	45° -100°F	45° -100°F	45° -100°F
Temperature Range	32° - 52°F	32° - 52°F	32° - 52°F	32° - 52°F
Refrigerant	R290	R290	R290	R290
List F.O.B. Griffin	\$7,530	\$8,150	\$7,730	\$8,370

Made to order: Allow 4-6 week lead time. Door and drawer configuration is customizable. See Refrigeration Accessories on pages 76-79 for options and prices











## PREP TABLES - SALAD SANDWICH TOP REFRIGERATORS









- Stainless steel interior and exterior front, sides and top
- Provided with full complement of polycarbonate plastic 1/6th size pans 4" deep
- Engineered to maintain NSF-7 temperatures in 100°F ambient.
- Cabinet and doors are insulated with 2" foamed in place polyurethane
- 1/2" x 10" Cutting board standard
- Field reversible doors

Model Number	SR27A-8	SR36A-10	SR48A-8	SR48A-12
Nominal Storage Capacity	7.21 ft <sup>3</sup>	9.9 ft <sup>3</sup>	13.66 ft <sup>3</sup>	13.66 ft <sup>3</sup>
Interior Storage Capacity (AHAM)	6.22 ft <sup>3</sup>	8.7 ft <sup>3</sup>	11.95 ft³	11.95 ft³
Overall Dimensions (W x D x H including 6" casters)	27"x 30" x 44.25"	36" x 30" x 44.25"	48" x 30" x 44.25"	48" x 30" x 44.25"
Depth with Cutting Board installed	30.7"	30.7"	30.7"	30.7"
Depth with doors open at 90°	55.5"	56.5"	51.5"	51.5"
Interior Door opening width	22.6"	25.5"	19.5"	19.5"
Interior Door opening height	23"	23"	23"	22.9"
Adjustable Shelves	1	1	2	2
Shelf Dimensions (W x D)	22" x 16"	31" x 16"	21.3" x 16"	21.25" x 16"
Pan Capacity (# of 1/6 size x 4" deep)	8	10	8	8/12
Crated Shipping Weight	185 lbs.	225 lbs.	222 lbs.	225 lbs.
Crated Shipping Dimensions (L x W x H)	32" x 31.5" x 46.5"	40.5" x 32" x 46.5"	52.5" x 32" x 45.75"	52.5" x 32" x 45.75"
Voltage	115V/60/1	115V/60/1	115V/60/1	115V/60/1
Amperage (AMP)	2.4	2.7	2.5	2.6
HACR Breaker (AMP)	15	15	15	15
Energy Consumption (kWh / day) ENERGY STAR / DOE	1.9	2.6	4	4
Heat Rejection (BTU / hr)	270	364.1	567	567
Voltage Range	104 - 126	104 - 126	104 - 126	104 - 126
Ambient Temp. Range	45° - 100°F	45° - 100°F	45° - 100°F	45° - 100°F
Temperature Range	32° - 52°F	32° - 52°F	32° - 52°F	32° - 52°F
Refrigerant	R290	R290	R290	R290
List F.O.B. Griffin	\$4,110	\$5,830	\$5,750	\$6,470



## PREP TABLES - SALAD / SANDWICH TOP REFRIGERATORS







- Stainless steel interior and exterior front, sides and top
- Provided with full complement of polycarbonate plastic 1/6th size pans 4" deep
- Engineered to maintain NSF-7 temperatures in 100°F ambient.
- Cabinet and doors are insulated with 2" foamed in place polyurethane
- 1/2" x 10" Cutting board standard
- Field reversible doors

Model Number	SR60A-8	SR60A-12	SR60A-16	SR72A-12	SR72A-16	SR72A-18
Nominal Storage Capacity	17.55 ft <sup>3</sup>	17.55 ft³	17.55 ft <sup>3</sup>	21.25 ft <sup>3</sup>	21.25 ft <sup>3</sup>	21.25 ft <sup>3</sup>
Interior Storage Capacity (AHAM)	15.38 ft <sup>3</sup>	15.38 ft³	15.38 ft <sup>3</sup>	18.63 ft <sup>3</sup>	18.63 ft <sup>3</sup>	19.7 ft³
Overall Dimensions (W x D x H including 6" casters)	60" x 30" x 44.25"	60" x 30" x 44.25"	60" x 30" x 44.25"	72" x 30" x 44.25"	72" x 30" x 44.25"	72" x 30" x 44.25"
Depth with Cutting Board installed	30.7"	30.7"	30.7"	30.7"	30.7"	30.7"
Depth with doors open at 90°	58.5"	58.5"	58.5"	51.5"	52.5"	52.5"
Interior Door opening width	25.5"	25.5"	25.5"	19.5"	19.5"	19.5"
Interior Door opening height	23"	23"	23"	23"	23"	23"
Adjustable Shelves	2	2	2	3	2	2
Shelf Dimensions (W x D)	27.25" x 16"	27.25" x 16"	27.25" x 16"	22" x 16"	22" x 16"	22" x 16"
Pan Capacity (# of 1/6 size x 4" deep)	8	2	8	12	16	18
Crated Shipping Weight	323 lbs.	323 lbs.	323 lbs.	432 lbs.	432 lbs.	432 lbs.
Crated Shipping Dimensions (L x W x H)	62.5" x 32" x 46.5	64.5" x 32" x 46.5"	62.5" x 32" x 46.5	74" x 32" x 46.5"	74" x 32" x 46.5"	74" x 32" x 46.5"
Voltage	115V/60/1	115V/60/1	115V/60/1	115V/60/1	115V/60/1	115V/60/1
Amperage (AMP)	6	6	6	6.2	6.3	6.3
HACR Breaker (AMP)	15	15	15	15	15	15
Energy Consumption (kWh / day) ENERGY STAR / DOE	4.3	4.3	4.3	6.2	6.2	6.2
Heat Rejection (BTU / hr)	613	613	613	911	876	876
Voltage Range	104 - 126	104 - 126	104 - 126	104 - 126	104 - 126	104 - 126
Ambient Temp. Range	45° - 100°F	45° - 100°F	45° - 100°F	45° - 100°F	45° - 100°F	45° - 100°F
Temperature Range	32° - 52°F	32° - 52°F	32° - 52°F	32° - 52°F	32° - 52°F	32° - 52°F
Refrigerant	R290	R290	R290	R290	R290	R290
List F.O.B. Griffin	\$7,020	\$7,130	\$6,750	\$8,250	\$8,330	\$7,940







## PREP TABLES - SALAD / SANDWICH TOP REFRIGERATORS with DRAWERS







- Stainless steel interior and exterior front, sides and top
- Provided with full complement of polycarbonate plastic 1/6th size pans 4" deep
- Engineered to maintain NSF-7 temperatures in 100°F ambient.
- Cabinet and drawers are insulated with 2" foamed in place polyurethane
- 1/2" x 10" Cutting board standard
- 6" Stem casters standard

Model Number	SR27A-8D2	SR48A-12D4	SR48A-12D2
Nominal Storage Capacity	7.21 ft³	13.66 ft³	13.66 ft <sup>3</sup>
Interior Storage Capacity (AHAM)	6.22 ft <sup>3</sup>	11.95 ft³	11.95 ft³
Overall Dimensions (W x D x H including 6" casters)	27" x 30" x 44.25"	48" x 30" x 44.25"	48" x 30" x 44.25"
Depth with Cutting Board installed	30.7"	30.7"	30.7"
Depth with Door Open at 90°	N/A	N/A	52.5"
Depth with drawer fully open	52"	52"	50.25"
Door/Drawer opening width	19.5"	19.5"	19.5"
Door opening height	N/A	N/A	23"
Adjustable Shelves / Shelf Dimensions (WxD)	N/A	N/A	(1) 21.25" x 16"
Drawer Pan Capacity (pans by others)	8	(1) 1/2 and (1) 1/3 size pan per drawer, 6" deep	(1) 1/2 and (1) 1/3 size pans 6" deep
Pan Capacity (# of 1/6 size x 4" deep)	12 (6" max. pan depth)	12 (6" max. pan depth)	12 (6" max. pan depth)
Crated Shipping Weight	205 lbs	262 lbs.	262 lbs.
Crated Shipping Dimensions (L x W x H)	31.5"x 32" x 46.5"	52.5" x 32" x 45.75"	52.5" x 32" x 45.75"
Voltage	115V/60/1	115V/60/1	115V/60/1
Amperage (AMP)	2.4	2.5	2.5
HACR Breaker (AMP)	15	15	15
Energy Consumption (kWh / day) ENERGY STAR / DOE	1.9	3.2	3.2
Heat Rejection (BTU / hr)	270	452.3	452.3
Voltage Range	104 - 126	104 - 126	104 - 126
Ambient Temp. Range	45° - 100°F	45° - 100°F	45° -100°F
Temperature Range	32° -52°F	32° - 52°F	32° - 52°F
Refrigerant	R290	R290	R290
List F.O.B. Griffin	\$6,570	\$10,510	\$8,910

<sup>\*\*</sup>Made to order: Allow 4-6 week lead time. Door and drawer configuration is customizable. See Refrigeration Accessories on pages 76-79 for options and prices



## PREP TABLES - MEGA TOP REFRIGERATORS











- Stainless steel interior and exterior front, sides and top
- Provided with full complement of polycarbonate plastic 1/6th size pans
- Engineered to maintain NSF-7 temperatures in 100°F ambient.
- Cabinet and doors insulated with 2" foamed in place polyurethane
- 1/2" x 10" Cutting board with extended top for greater stability
- 6" Stem casters standard

Model Number	SR27A-12M	SR48A-12M	SR36A-15M	SR48A-18M
Nominal Storage Capacity	7.2 ft³	13.66 ft³	9.9 ft³	13.66 ft³
Interior Storage Capacity (AHAM)	6.22 ft <sup>3</sup>	11.95 ft³	8.7 ft³	11.95 ft³
Overall Dimensions (W x D x H including 6" casters)	27" x 34" x 44.25"	48" x 34" x 44.25"	36" x 37.5" x 44.25"	48" x 37.5" x 44.25"
Depth with Cutting Board installed	37.3"	37.3"	N/A	N/A
Depth with doors open at 90°	52.5"	52.5"	57.5"	51.75"
Interior Door opening width	22"	19.5"	25.5"	19.5"
Interior Door opening height	44.25"	23"	23"	23"
Adjustable Shelves	1	2	1	2
Shelf Dimensions (W x D)	22" x 16"	21.25" x 16"	N/A	N/A
Pan Capacity (# of 1/6 size x 4" deep)	12	12	15	18
Crated Shipping Weight	185 lbs.	225 lbs.	225 lbs.	225 lbs.
Crated Shipping Dimensions (L x W x H)	36" x 31.5" x 46.5	52.5" x 42" x 45.75"	40.5" x 36" x 46.5"	52.5"x 42" x 45.75"
Voltage	115V/60/1	115V/60/1	115V/60/1	115V/60/1
Amperage (AMP)	2.4	2.5	2.7	2.5
HACR Breaker (AMP)	15	15	15	15
Energy Consumption (kWh / day) ENERGY STAR / DOE	1.9	3.2	2.6	3.2
Heat Rejection (BTU / hr)	270	452.3	364.1	452.3
Voltage Range	104 - 126	104 - 126	104 - 126	104 - 126
Ambient Temp. Range	45° - 100°F	45° - 100°F	30° - 52°F	45° - 100°F
Temperature Range	32° - 52°F	32° - 52°F	32° - 52°F	32° -52°F
Refrigerant	R290	R290	R290	R290
List F.O.B. Griffin	\$4,930	\$7,500	\$6,350	\$7,180



## PREP TABLES - MEGA TOP REFRIGERATORS



- Stainless steel interior and exterior front, sides and top
- Provided with full complement of polycarbonate plastic 1/6th size pans
- Engineered to maintain NSF-7 temperatures in 100°F ambient.
- Cabinet and doors are insulated with 2" foamed in place polyurethane
- 1/2" x 10" Cutting board with extended top for greater stability
- 6" Stem casters standard

Model Number	SR60A-12M	SR60A-18M	SR60A-24M	SR72A-18M	SR72A-24M	SR72A-30M
Nominal Storage Capacity	17.55 ft³	17.55 ft <sup>3</sup>	17.55 ft <sup>3</sup>	21.25 ft <sup>3</sup>	21.25 ft <sup>3</sup>	21.25 ft <sup>3</sup>
Interior Storage Capacity (AHAM)	15.386 ft <sup>3</sup>	15.38 ft <sup>3</sup>	15.38 ft <sup>3</sup>	19.7 ft <sup>3</sup>	19.7 ft <sup>3</sup>	19.7 ft <sup>3</sup>
Overall Dimensions (W x D x H including 6" casters)	60" x 30" x 44.25"	60" x 34" x 44.25"	60" x 34" x 44.25"	72" x 34" x 44.25"	72" x 30" x 44.25"	72" x 34" x 44.25"
Depth with Cutting Board installed	30.7"	37.3"	37.3"	37.3"	37.3"	37.3"
Depth with doors open at 90°	57.5"	57.5"	57.5"	52.5"	51.5"	52.5"
Interior Door opening width	25.5"	25.5"	25.5"	19.5"	19.5"	19.5"
Interior Door opening height	23"	23"	23"	23"	87423"	23"
Adjustable Shelves	2	2	2	2	3	2
Shelf Dimensions (W x D)	27.25" x 16"	27.25" x 16"	27.25" x 16"	22" x 16"	22" x 16"	22" x 16"
Pan Capacity (# of 1/6 size x 4" deep)	12	18	24	18	24	30
Crated Shipping Weight	323 lbs.	323 lbs.	323 lbs.	432 lbs.	432 lbs.	432 lbs.
Crated Shipping Dimensions (L x W x H)	62.5" x 34" x 45.75"	62.5" x 36" x 46.5"	62.5" x 36" x 46.5"	74" x 36" x 46.5"	74" x 34" x 45.75"	74" x 36" x 46.5"
Voltage	115V/60/1	115V/60/1	115V/60/1	115V/60/1	115V/60/1	115V/60/1
Amperage (AMP)	6.0	6.0	6.0	6.1	6.0	6.1
HACR Breaker (AMP)	15	15	15	15	15	15
Energy Consumption (kWh / day) ENERGY STAR / DOE	4.3	4.3	4.3	6.1	6.5	6.1
Heat Rejection (BTU / hr)	597.5	613	613	874	874	874
Voltage Range	104 - 126	104 - 126	104 - 126	104 - 126	104 - 126	104 - 126
Ambient Temp. Range	45° - 100°F	45° - 100°F	45° - 100°F	45° - 100°F	45° - 100°F	45° - 100°F
Temperature Range	32° - 52°F	32° - 52°F	32° - 52°F	32° - 52°F	32° - 52°F	32° - 52°F
Refrigerant	R290	R290	R290	R290	R290	R290
List F.O.B. Griffin	\$7,130	\$8,360	\$7,960	\$9,530	\$9,690	\$9,190





## PREP TABLES - MEGA TOP REFRIGERATORS with DRAWERS







- Stainless steel interior and exterior front, sides and top
- Provided with full complement of polycarbonate plastic 1/6th size pans 4" deep
- Engineered to maintain NSF-7 temperatures in 100°F ambient.
- Cabinet and drawers are insulated with 2" foamed in place polyurethane
- 1/2" x 10" Cutting board with extended top for greater stability
- 6" Stem casters standard

Model Number	SR27A-12MD2	SR48A-18MD4	SR60A-24MD4	SR72A-30MD6
Nominal Storage Capacity	7.21 ft³	13.66 ft <sup>3</sup>	17.55 ft <sup>3</sup>	21.25 ft <sup>3</sup>
Interior Storage Capacity (AHAM)	6.22 ft <sup>3</sup>	11.95 ft <sup>3</sup>	15.4 ft³	19.7 ft³
Overall Dimensions (W x D x H including 6" casters)	27" x 34" x 44.25"	48" x 34" x 44.25"	60" x 34" x 44.25"	72" x 34" x 44.25"
Depth with Cutting Board installed	37.3"	37.3"	37.3"	37.3"
Depth with Drawer Fully Open	49.25"	52"	52"	52"
Drawer opening width	19.5"	19.5"	19.5"	19.5"
Drawer opening height	23"	23"	23"	23"
Drawer Pan Capacity (pans by others)	(1) 12" x 20" x 6" deep pan per drawer	(1) 1/2 and (1) 1/3 size pan per drawer, 6" deep	(1) 12" x 20" x 6" deep pan per drawer	(1) 1/2 and (1) 1/3 size pan per drawer, 6" deep
Pan Capacity (# of 1/6 size x 4" deep)	12 (6" max. pan depth)	18 (6" max. pan depth)	18 (6" max. pan depth)	30 (6" max. pan depth)
Crated Shipping Weight	205 lbs.	242 lbs.	323 lbs.	530 lbs.
Crated Shipping Dimensions (L x W x H)	31.5" x 34" x 45.75"	52.5" x 42" x 45.75"	60" x 34" x 44.25"	74" x 36" x 46.5"
Voltage	115V/60/1	115V/60/1	115V/60/1	115V/60/1
Amperage (AMP)	2.6	2.56	6	6.1
HACR Breaker (AMP)	15	15	15	15
Energy Consumption (kWh / day) ENERGY STAR / DOE	1.6	3.2	4.3	6.1
Heat Rejection (BTU / hr)	230	452.3	613	874
Voltage Range	104 - 126	104 - 126	104 - 126	104 - 126
Ambient Temp. Range	45° -100°F	45° -100°F	45° -100°F	45° -100°F
Temperature Range	32° - 52°F	32° - 52°F	32° - 52°F	32° - 52°F
Refrigerant	R290	R290	R290	R290
List F.O.B. Griffin	\$7,980	\$11,340	\$13,660	\$16,700







## PREP TABLES - MEGA TOP DRAWER / DOOR COMBINATIONS



- Stainless steel interior and exterior front sides and top
- Cabinet and drawers are insulated with 2" foamed in place polyurethane
- Engineered to maintain NSF-7 temperatures in 100°F ambient.
- Provided with full complement of polycarbonate plastic 1/6th size pans 4" deep
- Door/Drawer configuration can be located in any cabinet section
- Field reversible doors

Model Number	SR48A-18MD2	SR60A-24MD2	SR72A-30MD2	SR72A-30MD4
Nominal Storage Capacity	13.66 ft <sup>3</sup>	17.6 ft³	21.25 ft³	21.25 ft³
Interior Storage Capacity (AHAM)	11.95 ft³	15.4 ft³	19.7 ft³	19.7 ft³
Overall Dimensions (W x D x H including 6" casters)	48" x 34" x 44.25"	60" x 34" x 44.25"	72" x 34" x 44.25"	72" x 34" x 44.25"
Depth with Cutting Board installed	37.3"	37.3"	37.3"	37.3"
Depth with Door Open at 90°	51"	58.5"	52.5"	52.5"
Depth with Drawer Fully Open	51"	52"	52.5"	52.5"
Door opening width	19.5"	25.5"	19.5"	19.5"
Door opening height	23"	23"	23"	23"
Adjustable Shelves / Shelf Dimensions (WxD)	(1) 21.25" x 16"	(1) 27.25" x 16"	(2) 22" x 16"	(1) 22" x 16"
Drawer Pan Capacity (pans by others)	(1) 1/2 and (1) 1/3 size pan per drawer, 6" deep	(1) full size pan 6" deep	(1) 1/2 and (1) 1/3 size pan per drawer, 6" deep	(1) 1/2 and (1) 1/3 size pan per drawer, 6" deep
Pan Capacity (# of 1/6 size x 4" deep)	18 (6" max. pan depth)	24 (6" max. pan depth)	30 (6" max. pan depth)	30 (6" max. pan depth)
Crated Shipping Weight	242 lbs.	323 lbs.	497 lbs.	497 lbs.
Crated Shipping Dimensions (L x W x H)	52.5" x 42" x 45.75"	62.5" x 36" x 46.5"	73.75" x 36" x 46.5"	73.75" x 36" x 46.5"
Voltage	115V/60/1	115V/60/1	115V/60/1	115V/60/1
Amperage (AMP)	2.5	6.0	6.1	6.1
HACR Breaker (AMP)	15	15	15	15
Energy Consumption (kWh / day) ENERGY STAR / DOE	3.2	4.3	6.1	6.1
Heat Rejection (BTU / hr)	452.3	613	874	874
Voltage Range	104 - 126	104 - 126	104 - 126	104 - 126
Ambient Temp. Range	45° -100°F	45° -100°F	45° -100°F	45° -100°F
Temperature Range	32° - 52°F	32° - 52°F	32° - 52°F	32° - 52°F
Refrigerant	R290	R290	R290	R290
List F.O.B. Griffin	\$9,890	\$12,260	\$13,400	\$14,980

Made to order: Allow 4-6 week lead time. Door and drawer configuration is customizable. See Refrigeration Accessories on pages 76-79 for options and prices





## PREP TABLES - PIZZA REFRIGERATORS











- Stainless steel interior and exterior front, sides and top
- Solid state digital controller with temperature alarms and LED display (Fahrenheit or Celsius)
- Engineered to maintain NSF-7 temperatures in 100°F ambient.

- Adjustable ducted air distribution for rail/cabinet
- Full complement of 1/3rd size pans are standard
- 1/2" x 19" Cutting board standard

Model Number	PR46A	PR67A	PR93A
Nominal Storage Capacity	11.0 ft³	19.9 ft³	30 ft <sup>3</sup>
Overall Dimensions (W x D x H including 6" casters)	46" x 32.25" x 43.5"	67" x 32.25" x 43.5"	93" x 32.25" x 43.5"
Depth with Cutting Board installed	35"	35"	35"
Depth with doors open at 90°	60.5"	56.75"	57.75"
Interior Door opening width	22.5"	22.5"	22.5"
Interior Door opening height	23"	23"	23"
Adjustable Shelves	2	4	6
Shelf Dimensions (W x D)	22" x 16"	24.75" x 25.5"	24.75" x 25.5"
an Capacity (# of 1/3 size x 4" deep)	6 (6" max. pan depth)	9 (6" max. pan depth)	12 (6" max. pan depth)
Crated Shipping Weight	312 lbs.	420 lbs.	577 lbs.
Crated Shipping Dimensions (L x W x H)	48.75" x 34.75" x 45"	69" x 34.75" x 44"	95" x 34.75" x 45"
Voltage	115V/60/1	115V/60/1	115V/60/1
Amperage (AMP)	6	6	6.5
HACR Breaker (AMP)	15	15	15
Energy Consumption (kWh / day) @ NSF	4.8	5.4	6.2
Heat Rejection (BTU / hr)	688	767	877
Voltage Range	104 - 126	104 - 126	104 - 126
Ambient Temp. Range	45° -100°F	45° -100°F	45° -100°F
Control Set Point Range	14° - 45°F	14° - 45°F	14° - 45°F
Refrigerant	R290	R290	R290
List F.O.B. Griffin	\$7,990	\$11,070	\$14,800



## PREP TABLES - PIZZA REFRIGERATORS with DRAWERS







- Stainless steel interior and exterior front, sides and top
- Solid state digital controller with temperature alarms and LED display (Fahrenheit or Celsius)
- Provided with full complement of polycarbonate plastic 1/3rd size pans 4" deep
- Engineered to maintain NSF-7 temperatures in 100°F ambient

- Adjustable ducted air distribution for rail/cabinet
- Cabinet and drawers are insulated with 2" foamed in place polyurethane
- 1/2" x 19" Cutting board standard

Model Number	PR46A-D2	PR67A-D4	PR93A-D6
Nominal Storage Capacity	11 ft³	19.9 ft³	30 ft <sup>3</sup>
Overall Dimensions (W x D x H including casters)	46" x 32.25" x 43.5"	67" x 32.25" x 43.5"	93" x 32.25" x 43.5"
Depth with Cutting Board installed	36"	36"	36"
Depth with Drawer Fully Open	56.5"	57.5"	57.5"
Drawer Pan Capacity (pans by others)	(2) 12" x 20" x 6" deep pans	(2) 12" x 20" x 6" deep pans	(2) 12" x 20" x 6" deep pans
Pan Capacity (# of 1/3 size x 4" deep)	6	9	12
Crated Shipping Weight	365 lbs.	505 lbs.	693 lbs.
Crated Shipping Dimensions (L x W x H)	48.75" x 34.75" x 45"	69" x 34.75" x 45"	95" x 34.75" x 45"
Voltage	115V/60/1	115V/60/1	115V/60/1
Amperage (AMP)	6	6	6.5
HACR Breaker (AMP)	15	15	15
Energy Consumption (kWh / day) ENERGY STAR / DOE	4.8	5.4	6.2
Heat Rejection (BTU / hr)	688	767	877
Voltage Range	104 - 126	104 - 126	104 - 126
Ambient Temp. Range	45° -100°F	45° -100°F	45° -100°F
Control Set Point Range	14° - 45°F	14° - 45°F	14° - 45°F
Refrigerant	R290	R290	R290
List F.O.B. Griffin	\$10,330	\$16,040	\$22,170



## PREP TABLES - PIZZA DRAWER / DOOR COMBINATIONS







- Stainless steel interior and exterior front sides and top
- Provided with full complement of polycarbonate plastic 1/3rd size pans 4" deep
- · Enamel coated evaporator coil
- Engineered to maintain NSF-7 temperatures in 100°F ambient.

- Cabinet and drawers are insulated with 2" foamed in place polyurethane
- Door/Drawer configuration can be located in any cabinet section
- · Field reversible doors

Model Number	PR67A-D2	PR93A-D2	PR93A-D4
Interior Storage Capacity (AHAM)	19.9 ft³	30 ft³	30 ft <sup>3</sup>
Overall Dimensions (W x D x H including 6" casters)	67" x 32.25" x 43.5"	93" x 32.25" x 43.5"	93" x 32.25" x 43.5"
Depth with Cutting Board installed	35"	35"	35"
Depth with Door Open at 90°	56.75"	56.75"	56.75"
Depth with Drawer Fully Open	56.75"	56.75"	56.75"
Door opening width	22.5"	22.5"	22.5"
Door opening height	23"	23"	23"
Adjustable Shelves / Shelf Dimensions (WxD)	(2) 24.75" x 25.5"	(2) 24.75" x 25.5"	(2) 24.75" x 25.5"
Drawer Pan Capacity (pans by others)	(2) 12" x 20" x 6" deep pans	(2) 12" x 20" x 6" deep pans	(2) 12" x 20" x 6" deep pans
Pan Capacity (# of 1/3 size x 4" deep)	9	12	12
Crated Shipping Weight	462 lbs.	547 lbs.	654 lbs.
Crated Shipping Dimensions (L x W x H)	69" x 34.75" x 44"	95" x 34.75" x 45"	95" x 34.75" x 45"
Voltage	115V/60/1	115V/60/1	115V/60/1
Amperage (AMP)	6	6.5	6.5
HACR Breaker (AMP)	15	15	15
Energy Consumption (kWh / day) ENERGY STAR / DOE	5.4	6.2	6.2
Heat Rejection (BTU / hr)	767	877	877
Voltage Range	104 - 126	104 - 126	104 - 126
Ambient Temp. Range	45° -100°F	45° -100°F	45° -100°F
Temperature Range	14° - 45°F	14° - 45°F	14° - 45°F
Refrigerant	R290	R290	R290
List F.O.B. Griffin	\$13,800	\$17,680	\$20,040

Made to order: Allow 4-6 week lead time. Door and drawer configuration is customizable. See Refrigeration Accessories on pages 76-79 for options and prices







- Stainless steel interior and exterior front, sides and top
- 16 gauge stainless steel top with marine edge front and rear and 1" turn-up at each end
- Solid state digital controller with temperature alarms and LED display (Fahrenheit or Celsius) Electronic controls
- Top is provided with an exclusive, built in, ceramic heat shield
- Standard with (4-8) 4" casters all with brakes

Model Number	CR36A	CR49A	CR60A	CR72A	CR85A	CR98A	CR110A
Overall Dimensions (W x D x H including 4" casters)	36.5" x 33.25" x 26"	49" x 33.25" x 26"	60.5" x 32.25" x 26"	72.52" x 33.25" x 26"	85" x 32.25" x 26"	98" x 32.25" x 26"	110.5" x 33.25" x 26"
Depth with Drawer Fully Open	54.75"	54.25"	54.75"	55.75"	55.75"	54.75"	54.75"
Maximum Pan Depth	6"	6"	6"	6"	6"	6"	6"
Worktop Maximum Load Capacity	700 lbs	700 lbs	700 lbs	1200 lbs	1200 lbs	1500 lbs	1500 lbs
Drawer Pan Capacity (pans by others)	(1) 12" x 20" x 6" deep pans and (1) 1/2 long pan 6"deep (pans by others)	(2) 12" x 20" x 6" deep pans	(2) 12" x 20" x 6" deep pans	(2) 12" x 20" x 6" deep pans	Left drawers: (3) 12" x 20" x 6" deep pans Right drawers: (2) 12" x 20" x 6" deep pans	(3) 12" x 20" x 6" deep pans	(3) 12" x 20" x 6" deep pans
Pan Capacity (12" x 20")	2	2.5	2.5	8	10	12	12
Crated Shipping Weight	260 lbs.	339 lbs.	396 lbs.	500 lbs.	567 lbs.	646 lbs.	675 lbs.
Crated Shipping Dimensions (L x W x H)	38" x 34.5" x 30.5"	51" x 34.5" x 28.75"	62.5" x 34.5" x 30.5"	74" x 34.5" x 30.5"	87" x 34.5" x 30.5"	100" x 34.5" x 30.5"	112" x 34.5" x 30.5"
Voltage	115V/60/1	115V/60/1	115V/60/1	115V/60/1	115V/60/1	115V/60/1	115V/60/1
Amperage (AMP)	2.2	2.7	2.7	3.0	3.0	3.0	3.0
HACR Breaker (AMP)	15	15	15	15	15	15	15
Energy Consumption (kWh / day) NSF	1.6	2.1	2.1	2.78	2.9	3.69	3.69
Heat Rejection (BTU / hr) @ NSF	223	303	303	395	415	525	525
Voltage Range	104 - 126	104 - 126	104 - 126	104 - 126	104 - 126	104 - 126	104 - 126
Ambient Temp. Range	45° - 100°F	45° - 100°F	45° - 100°F	45° - 100°F	45° - 100°F	45° - 100°F	45° - 100°F
Control Set Point Range	32° - 52°F	32° - 52°F	32° - 52°F	32° - 52°F	32° - 52°F	32° - 52°F	32° - 52°F
Refrigerant	R290	R290	R290	R290	R290	R290	R290
List F.O.B. Griffin	\$11,110	\$12,110	\$12,560	\$14,410	\$16,810	\$18,710	\$19,280

See Refrigeration Accessories on pages 76-79 for options and prices





## BACK BAR REFRIGERATOR









- Stainless steel interior with LED lights
- Heavy duty 18-gauge stainless steel top
- Maximum product storage capacity with the ability to store tall boys three high per section
- Black vinyl coated or stainless steel exterior front, sides, and rear
- Doors come with a stainless steel interior liner are self-closing and include locks
- Engineered to maintain NSF-7 temperatures in 100°F ambient

Model Number	HBB-2-59(-S*)	HBB-3-69(-S*)	HBB-3-80(-S*)	HBB-4-95(-S*)
Cabinet Dimensions W x D x H	59.5" x 29" x 36.88"	69.5 x 29" x 36.88"	80" x 29" x 36.88"	95.5" x 29" x 36.88"
Capacity (AHAM) cu ft	18.56 ft <sup>3</sup>	22.17 ft³	28.74 ft³	32.4 ft³
Capacity 12oz. cans	852	1014	1092	1302
Door(s)	2	2	3	3
Shelves	4	4	6	6
Capacity 1/2 Barrels	3	3	4	5
НР	1/3	1/3	1/3	1/3
Voltage	115V/60/1	115V/60/1	115V/60/1	115V/60/1
Amperage (AMP)	5.2	5.2	5.2	5.2
NEMA Plug	8 ft. 5-15P	8 ft. 5-15P	8 ft. 5-15P	8 ft. 5-15P
Shipping Dimensions W x D x H	63.5" x 33" x 42"	73.5" x 33" x 42"	84" x 33" x 42"	101" x 33" x 42"
Shipping Weight	307 lbs.	332 lbs.	396 lbs.	429 lbs.
List F.O.B. Griffin	\$5,040 *\$6,000	\$5,510 *\$6,610	\$6,360 *\$8,220	\$6,480 *\$8,340

<sup>\*(-</sup>S) Stainless Steel Exterior option available - Made to order. See Refrigeration Accessories on pages 76-79 for options and prices





# BACK BAR REFRIGERATOR with GLASS DOORS









HBB-2G-LD-59(-S\*)

HBB-3G-LD-69(-S\*)

HBB-3G-LD-80(-S\*)

HBB-4G-LD-95(-S\*)

- · Stainless steel interior with LED lights
- Heavy duty 18-gauge stainless steel top
- Maximum product storage capacity with the ability to store tall boys three high per section
- · Black vinyl coated or stainless steel exterior front, sides, and rear
- Energy efficient Low-E Multi pane glass self-closing doors come standard with barrel locks
- Engineered to maintain NSF-7 temperatures in 100°F ambient

Model Number	HBB-2G-LD-59(-S*)	HBB-3G-LD-69(-S*)	HBB-3G-LD-80(-S*)	HBB-4G-LD-95(-S*)
Cabinet Dimensions W x D x H	59.5" x 29" x 36.88"	69.5 x 29" x 36.88"	80" x 29" x 36.88"	95.5" x 29" x 36.88"
Capacity (AHAM) cu ft	18.45 ft³	22.14 ft³	26.74 ft <sup>3</sup>	32.53 ft <sup>3</sup>
Capacity 12oz. cans	852	1014	1092	1302
Door(s)	2	2	3	3
Shelves	4	4	6	6
Capacity 1/2 Barrels	3	3	4	5
HP	1/3	1/3	1/3	1/3
Voltage	115V/60/1	115V/60/1	115V/60/1	115V/60/1
Amperage (AMP)	5.2	5.2	5.2	5.2
NEMA Plug	8 ft. 5-15P	8 ft. 5-15P	8 ft. 5-15P	8 ft. 5-15P
Shipping Dimensions W x D x H	63.5" x 33" x 42"	73.5" x 33" x 42"	84" x 33" x 42"	101" x 33" x 42"
Shipping Weight	332 lbs.	357 lbs.	396 lbs.	429 lbs.
List F.O.B. Griffin	\$5,270 *\$6,080	\$5,960 *\$6,930	\$7,040 *\$8,450	\$7,160 *\$8,840

<sup>\*(-</sup>S) Stainless Steel Exterior option available - Made to order. See Refrigeration Accessories on pages 76-79 for options and prices

## SLIDE TOP BOTTLE COOLERS



- · Stainless steel interior
- Heavy duty 18-gauge stainless steel top
- Front breathing, side mount refrigeration is easily accessible by sliding out front for cleaning and service
- · Black vinyl coated or stainless steel exterior front, sides, and rear
- Durable stainless steel slide top lids including locks
- Engineered to maintain NSF-7 temperatures in 100°F ambient

Model Number	HBC-50(-S*)	HBC-65(-S*)	HBC-80(-S*)	HBC-95(-S*)
Cabinet Dimensions† W x D x H	50.5" x 26.5" x 33.38"	65.5" x 26.5" x 33.38"	80" x 26.5" x 33.38"	95" x 26.5" x 33.38"
Capacity (AHAM) cu ft	14.4 ft³	19.6 ft³	24.67 ft <sup>3</sup>	27.98 ft³
Capacity 12oz. / 20oz. Cans	704 / 286	890 / 360	1150 / 547	1408 / 672
Lids	2	2	3	3
Bin Dividers	3	4	6	7
НР	1/4	1/3	1/3	1/2
Voltage	115V/60/1	115V/60/1	115V/60/1	115V/60/1
Amperage (AMP)	5.9	6.2	6.2	6.5
NEMA Plug	8 ft. 5-15P	8 ft. 5-15P	8 ft. 5-15P	8 ft. 5-15P
Shipping Dimensions W x D x H	54.5" x 33" x 42"	69.5" x 33" x 42"	84" x 33" x 42"	101" x 33" x 42"
Shipping Weight	236 lbs.	275 lbs.	315 lbs.	379 lbs.
List F.O.B. Griffin	\$4,270 *\$5,110	\$4,750 *\$5,550	\$5,990 *\$6,860	\$6,330 *\$7,270



<sup>\*(-</sup>S) Stainless Steel Exterior option available - Made to order.
† Does not include 1" rear cabinet bumper or bottle cap catcher depth See Refrigeration Accessories on pages 76-79 for options and prices



## DIRECT DRAW REFRIGERATOR



- · Stainless steel interior
- Heavy duty 18-gauge stainless steel top
- Polished stainless-steel insulated towers with plated brass faucet
- Black vinyl coated or stainless steel exterior front, sides, and rear
- Stainless steel threshold protects door frame from damage when loading and unloading
- Keg cushions standard to protect floor and increase air flow around kegs

Model Number	HDD-1-24(-S*)	HDD-2-59(-S*)	HDD-3-69(-S*)	HDD-3-80(-S*)	HDD-4-95(-S*)
Cabinet Dimensions W x D x H	24.88" x 30" x 39.38"	59.5" x 29" x 36.88"	69.5" x 29" x36.88"	80" x 29" x 36.88"	95.5" x 29" x 36.88"
Capacity (AHAM) cu ft	7.46 ft <sup>3</sup>	18.45 ft <sup>3</sup>	22.14 ft <sup>3</sup>	26.79 ft <sup>3</sup>	32.53 ft <sup>3</sup>
Door(s)	1	2	2	3	3
Tower(s)	1	2	2	2	2
Tap(s)	1	3	3	4	4
Capacity 1/2 Barrels	1	3	3	4	5
НР	1/6	1/3	1/3	1/3	1/3
Voltage	115V/60/1	115V/60/1	115V/60/1	115V/60/1	115V/60/1
Amperage (AMP)	2.5	5.2	5.2	5.2	5.2
NEMA Plug	5-15P	5-15P	5-15P	5-15P	5-15P
Shipping Dimensions W x D x H	28" x 33" x 43"	63.5" x 33" x 42"	73.5" x 33" x 42"	84" x 33" x 42"	101" x 33" x 42"
Shipping Weight	165 lbs.	343 lbs.	370 lbs.	396 lbs.	429 lbs.
List F.O.B. Griffin	\$3,670 **\$4,670	\$6,140 *\$7,260	\$6,760 *\$8,510	\$7,200 *\$8,750	\$7,320 *\$8,880

<sup>\*(-</sup>S) Stainless Steel Exterior option available - Made to order. See Refrigeration Accessories on pages 76-79 for options and prices



## GLASS DOOR MERCHANDISERS











RM-49

- Electronic controller with visual and audio high and low temperature alarms
- Forced air evaporator for quick temperature pull down
- Large glass door(s) is energy efficient low-E multi pane glass

- Doors mounted on heavy duty hinges with self-closing mechanism
- Three year parts and labor warranty & Five year compressor warranty
- 8 Foot cord and plug

Model Number	RM-7-HC	RM-10	RM-26	RM-45-SD	RM-49
Nominal Storage Capacity	5.97 ft³	10 ft³	26 ft <sup>3</sup>	45 ft³	49 ft³
Capacity	20 oz. bottles: 102 12 oz. bottles: 217	20 oz. bottles: 126 12 oz. bottles: 288	20 oz. bottles: 360 12 oz. bottles: 900	20 oz. bottles: 560 12 oz. bottles: 1260	20 oz. bottles: 630 12 oz. bottles: 1440
Overall Dimensions (W x D x H including 4" casters)	21.25" x 25" x 37.75"	25.5" x 23" x 55.5"	30" x 29.75" x 78"	51" x 30.25" x 78.25"	60" x 29.75" x 78"
Adjustable Shelves	2 adjustable, 1 floor shelf	3	5	5 per section	5 per section
Shelf Dimensions (W x D)	17.75" x 20.75" 18" x 9.25" (Floor)	21.25" x 17.5"	25.75" x 24"	23" x 20.5"	27" x 21.75"
Crated Shipping Weight	155 lbs.	206 lbs.	340 lbs.	545 lbs.	585 lbs.
Crated Shipping Dimensions (L x W x H)	30" x 30" x 42"	30" x 28" x 60"	34" x 34" x 82"	55" x 34" x 85"	64" x 34" x 84"
Voltage	115V/60/1	115V/60/1	115V/60/1	115V/60/1	115V/60/1
Amperage (AMP)	3.2	3.7	4.7	11.8	7.1
HACR Breaker (AMP)	15	15	15	15	15
Energy Consumption (kWh / day) ENERGY STAR / DOE	1.39	1.24	2.03	3.84	4.19
Approx. Nominal Compres BTU/HR (HP)	1/8HP	1/5HP	1/3HP	1/2HP	1/2HP
Voltage Range	104 - 126	104 - 126	104 - 126	104 - 126	104 - 126
Ambient Temp. Range	60° - 86°F	60° - 86°F	60° - 86°F	60° - 86°F	60° - 86°F
Control Set Point Range	34° - 40°F	34° - 40°F	34° - 40°F	34° - 40°F	34° - 40°F
Refrigerant	R-290	R-134a	R-134a	R-134a	R-134a
List F.O.B. Griffin	\$3,490	\$3,930	\$5,000	\$7,380	\$7,700

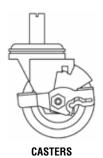
See Refrigeration Accessories on pages 76-79 for options and prices







# REFRIGERATION ACCESSORIES









FOOT PEDAL Door opener

SHELVES TRAY / PAN SLIDES

### **CASTERS & LEGS**

Model Number	Description	List F.O.B. Griffin
HS-3546	4" Casters - Set of four, two with brakes (1/2 Section Uprights)	\$370
HS-3547	4" Casters - Set of six, three with brakes (3 Section Uprights)	\$580
HS-5035	4" Casters - Set of four, two with brakes (1, 2 & 3 Section Horizontal Units)	\$100
HS-5036	6" Casters - Set of four, two with brakes (1, 2 & 3 Section Horizontal Units)	\$130
HS-5037	2 1/4" Casters - Set of four, two with brakes (1 & 2 Section Undercounters) for ADA Compliant dimensions	\$110
HS-5320	3 3/8" Casters - Set of four, two with brakes (for pizza prep tables) for ADA Compliant dimensions	\$100
HS-5321	3 3/8" Casters - Set of six, two with brakes (for pizza prep tables) for ADA Compliant dimensions	\$140

#### **FOOT PEDALS**

Model Number	Description	List F.O.B. Griffin
HS-5378	One Door Foot Pedal - Left Hand Hinge	\$280
HS-5379	One Door Foot Pedal - Right Hand Hinge	\$280
HS-5380	Two Door Foot Pedal	\$470

### DOOR REVERSAL KIT

Model Number	Description	List F.O.B. Griffin
HS-5258	Door Reversal Kit - Undercounter Glass Door Models (Right Hinge to Left Hinge)	\$180
HS-5259	Door Reversal Kit - Undercounter Glass Door Models (Left Hinge to Right Hinge)	\$180

### **FULL SHELVES**

Model Number	Description	For Use With	List F.O.B. Griffin
HS-5052	Industrial Strength Epoxy Coated Wire Shelf, Includes 4 Pilaster Clips	1,2,3 Section Uprights 1,2 dual temps	\$130
HS-5053	Industrial Strength Epoxy Coated Wire Shelf, 3 each, Includes 12 Pilaster Clips	1,2,3 Section Uprights 1,2 dual temps	\$270
HS-5054	Industrial Strength Stainless Steel Shelf, Includes 4 Pilaster Clips	1,2,3 Section Uprights 1,2 dual temps	\$280
HS-5058	Epoxy Coated Wire Shelf, Includes 4 Pilaster Clips	All 27" and 72" Undercounters, Worktops and Prep Tables	\$90
HS-5235	Epoxy Coated Wire Shelf, Includes 4 Pilaster Clips	All 36" Undercounters, Worktops and Prep Tables	\$140
HS-5059	Epoxy Coated Wire Shelf, Includes 4 Pilaster Clips	All 48" Undercounters, Worktops and Prep Tables	\$90
HS-5108	Epoxy Coated Wire Shelf, Includes 4 Pilaster Clips	All 60" Undercounters, Worktops and Prep Tables	\$110
HS-5116	Stainless Steel Shelf, Includes 4 Pilaster Clips	All 27" and 72" Undercounters, Worktops and Prep Tables	\$210
HS-5117	Stainless Steel Shelf, Includes 4 Pilaster Clips	All 48" Undercounters, Worktops and Prep Tables	\$260



HS-5118	Stainless Steel Shelf, Includes 4 Pilaster Clips	All 60" Undercounters, Worktops and Prep Tables	\$310
HS-5151	Epoxy Coated Wire Shelf, Includes 4 Pilaster Clips	CPT67/93	\$180
HS-5152	Epoxy Coated Wire Shelf, Includes 4 Pilaster Clips	PR46A	\$180
HS-5153	Stainless Steel Shelf, Includes 4 Pilaster Clips	CPT67/93	\$320
HS-5154	Stainless Steel Shelf, Includes 4 Pilaster Clips	PR46A	\$330

#### **OVERSHELVES**

Model Number	Description	For Use With	List F.O.B. Griffin
HS-5172†	Single Overshelf for 27" Cabinet	27" Undercounters, Worktops, Sandwich Top & Mega Top	\$590
HS-5237†	Single Overshelf for 36" Cabinet	36" Undercounters, Worktops, Sandwich Top & Mega Top	\$650
HS-5173†	Single Overshelf for 48" Cabinet	48" Undercounters, Worktops, Sandwich Top & Mega Top	\$680
HS-5174†	Single Overshelf for 60" Cabinet	60" Undercounters, Worktops, Sandwich Top & Mega Top	\$830
HS-5175†	Single Overshelf for 72" Cabinet	72" Undercounters, Worktops, Sandwich Top & Mega Top	\$1,000
HS-5163†	Double Overshelf for 27" Cabinet	27" Undercounters, Worktops, Sandwich Top & Mega Top	\$740
HS-5236†	Double Overshelf for 36" Cabinet	36" Undercounters, Worktops, Sandwich Top & Mega Top	\$820
HS-5164 <sup>†</sup>	Double Overshelf for 48" Cabinet	48" Undercounters, Worktops, Sandwich Top & Mega Top	\$1,050
HS-5165†	Double Overshelf for 60" Cabinet	60" Undercounters, Worktops, Sandwich Top & Mega Top	\$1,510
HS-5166†	Double Overshelf for 72" Cabinet	72" Undercounters, Worktops, Sandwich Top & Mega Top	\$1,950
HS-5229*‡	Single Overshelf for 46" / 93" Cabinet	46" / 93" Pizza Prep Tables 93" cabinets can accommodate (2) HS-5229 Single Overshelves	\$750
HS-5231‡	Single Overshelf for 67" Cabinet	67" Pizza Prep Tables	\$890
HS-5228*‡	Double Overshelf for 46" / 93" Cabinet	46" / 93" Pizza Prep Tables 93" cabinets can accommodate (2) HS-5228 Double Overshelves	\$1,130
HS-5230‡	Double Overshelf for 67" Cabinet	67" Pizza Prep Tables	\$1,470

### TRAY / PAN SLIDES

(16) Sets on 3" Centers per section is the recommended maximum capacity for Commercial Uprights. Units can hold as many as (24) sets on 2" Centers per section.

Model Number	Description	List F.O.B. Griffin
HS-3557	Stainless Steel Bottom Support Universal Pan Slides (1 Set)*, Includes 4 Pilaster Clips	\$170
HS-3558	Stainless Steel Bottom Support Universal Pan Slides (4 Sets)*, Includes 16 Pilaster Clips	\$550
HS-5092	Stainless Steel Bottom Support Wire Tray Slides (1 Set) for 18x26 Baker Pan Only, Includes 4 Pilaster Clips	\$120
HS-5093	Stainless Steel Bottom Support Wire Tray Slides (4 Sets) for 18x26 Baker Pan Only, Includes 16 Pilaster Clips	\$390

### **CPT PAN SLIDES**

Model Number	Description	List F.O.B. Griffin
HS-5315	Removable Tray Pan Rack For CPT- Accommodates (6) 18" x 26" Sheet Pans With 3" Spacing	\$850

<sup>†</sup>Compatible with models manufactured since March 2016. (Serial # FXXXXXC and after)
†Compatible with models manufactured since January 2017. (Serial # GXXXXXA and after)
\* 93" cabinets can accommodate (2) HS-5229 Single Overshelves or (2) HS-5228 Double Overshelves.

### FLAT LIFT OFF COVERS

Model Number	Description	For Use With	List F.O.B. Griffin
HS-5070	Flat Lift-Off Stainless Steel Cover - 12 pan Mega Top opening	SR27A-12M, CRMR48-12M, CRMR60-12M *CRMR60-24M, *SR72A-24M, CRMR27-12MD *CRMR60-24MD4 (*2 of each cover required per model)	\$270
HS-5279	Flat Lift-Off Stainless Steel Cover - 15 pan Mega Top opening	CRMR36-15M	\$270
HS-5071	Flat Lift-Off Stainless Steel Cover - 18 pan Mega Top opening	CRMR48-18M, CRMR60-18M, CRMR72-18M CRMR48-18MD4	\$270
HS-5072	Flat Lift-Off Stainless Steel Cover - CRMR27-8	CRMR27-8, CRMR27-8D	\$270
HS-5073	Flat Lift-Off Stainless Steel Cover - CRMR48-8	CRMR48-8, CRMR60-8	\$270
HS-5278	Flat Lift-Off Stainless Steel Cover - 10 pan Sandwich Top opening	WF27A-D2	\$270
HS-5074	Flat Lift-Off Stainless Steel Cover - 12 pan Sandwich Top opening	CRMR48-12, CRMR48-12MD4, CRMR60-12, SR72A-12	\$270
HS-5106	Flat Lift-Off Stainless Steel Cover - CRMR60-16, CRMR72-16	CRMR60-16, CRMR27-16	\$340
HS-5107	Flat Lift-Off Stainless Steel Cover - CRMR72-18	CRMR72-18	\$340
S-5070 + HS-5071	Flat Lift-Off Stainless Steel Cover - 12 pan Mega Top opening Flat Lift-Off Stainless Steel Cover - 18 pan Mega Top opening	CRMR72-30M, CRMR72-30M6 (1 of each cover required per model)	\$270 (Each Cover)

### COMPOSITE CUTTING BOARDS

Model Number	Description	For Use With	List F.O.B. Griffin
HS-5265	10" x 27" x 1/2" Composite Cutting Board	27" Sandwich Top & Mega Top	\$260
HS-5266	10" x 36" x 1/2" Composite Cutting Board	36" Sandwich Top & Mega Top	\$340
HS-5267	10" x 48" x 1/2" Composite Cutting Board	48" Sandwich Top & Mega Top	\$460
HS-5268	10" x 60" x 1/2" Composite Cutting Board	60" Sandwich Top & Mega Top	\$570
HS-5269	10" x 72" x 1/2" Composite Cutting Board	72" Sandwich Top & Mega Top	\$680
HS-5270	19" x 46" x 1/2" Composite Cutting Board	46" Pizza Prep Tables	\$830
HS-5271	19" x 67" x 1/2" Composite Cutting Board	67" Pizza Prep Table	\$1,260
HS-5272	19" x 93" x 1/2" Composite Cutting Board	93" Pizza Prep Table	\$1,750

### **GLASS DOOR MERCHANDISER ACCESSSORIES**

Model Number	Description	For Use With	List F.O.B. Griffin
HS-5446	Organizer Shelf With Tracks, Includes 4 Pilaster Clips	RM-10	\$135
HS-5291	Organizer Shelf With Tracks, Includes 4 Pilaster Clips	RM-26	\$150
HS-5293	Organizer Shelf With Tracks, Includes 4 Pilaster Clips	RM-45-SD	\$150
HS-5295	Organizer Shelf With Tracks, Includes 4 Pilaster Clips	RM-49	\$150
HS-5290	Price Tag Holder	RM-10	\$16
HS-5292	Price Tag Holder	RM-26	\$16
HS-5294	Price Tag Holder	RM-45-SD	\$16
HS-5296	Price Tag Holder	RM-49	\$16
HS-5316	Epoxy Shelf, Includes 4 Pilaster Clips	RM-10	\$100
HS-5317	Epoxy Shelf, Includes 4 Pilaster Clips	RM-26	\$130
HS-5318	Epoxy Shelf, Includes 4 Pilaster Clips	RM-45-SD	\$130
HS-5319	Epoxy Shelf, Includes 4 Pilaster Clips	RM-49	\$130
HS-5343	Epoxy Shelf, Includes 4 Pilaster Clips	RM-7	\$65
HS-5344	Epoxy Floor Shelf	RM-7	\$45
HS-5288	4" Casters-Set Of Four, Two With Brakes	RM-10, RM-26, RM-45-SD, RM-49	\$107

### **BACK BAR ACCESSORIES**

Model Number	Description	For Use With	List F.O.B. Griffin
HS-5408	Low Profile 3" Casters & Rail (2 rails, 4 casters & hardware)	HBB-2-59, HBB-3-69, HBB-2G-LD-59, HBB-3G-LD-69, HBC-50, HBC-65, HDD-2-59, HDD-3-69	\$400
HS-5409	Low Profile 3" Casters & Rail (3 rails, 6 casters & hardware)	HBB-3-80, HBB-4-95, HBB-3G-LD-80, HBB-4G-LD-95, HBC-80, HBC-95, HDD-3-80, HDD-4-95	\$700
HS-5410	Complete Door Assembly-Solid, Right Hinge	All Back Bar and Direct Draw Models except HDD-1-24	\$250
HS-5411	Complete Door Assembly-Solid, Left Hinge	All Back Bar and Direct Draw Models except HDD-1-24, HBB-3-80, HBB-3G-LD-80, HDD-3-80	\$250
HS-5412	Complete Door Left Section Assembly-Solid, Left Hinge 80"	HBB-3-80, HDD-3-80, HBB-3G-LD-80	\$250
HS-5413	Complete Door Assembly-Glass, Right Hinge	All Back Bar and Direct Draw Models except HDD-1-24	\$500
HS-5414	Complete Door Assembly-Glass, Left Hinge	HBB-2-59, HBB-3-69, HBB-4-95, HBB-2G-LD-59, HBB-3G-LD-69, HDD-2-59, HDD-3-69, HDD-4-95	\$500
HS-5415	Complete Door Left Section Assembly-Glass, Left Hinge 80"	HBB-3-80, HDD-3-80, HBB-3G-LD-80	\$500
HS-5417	Flat Shelf, 59"& Right 80" Cabinets, 21.25" x 21.4", Includes 4 SS pilaster clips	HBB-2-59, HBB-2G-LD-59, HDD-2-59, (Right Section) HBB-3-80, HBB-3G-LD-80, HDD-3-80	\$100
HS-5418	Flat Shelf, 69" & 95" Cabinets, 26" x 21.4", Includes 4 SS pilaster clips	HBB-3-69, HBB-3G-LD-69, HBB-4-95, HDD-3-69, HDD-4-95, HBB-4G-LD-95	\$100
HS-5419	Flat Shelf Center, 80" Cabinets, 23.1" x 21.4", Includes 4 SS pilaster clips	(Center) HBB-3-80, HBB-3G-LD-80, HDD-3-80	\$100
HS-5420	Flat Shelf Left, 80" Cabinets, 18" x 21.4", Includes 4 SS pilaster clips	(Left Section) HBB-3-80, HBB-3G-LD-80, HDD-3-80	\$100
HS-5421	Set of 4 Pilasters 20.2"	All Back Bar and Direct Draw Models	\$100

### MISCELLANEOUS ACCESSORIES

Model Number	Description	For Use With	List F.O.B. Griffin
HS-4007	Drawer Assembly Divider Bar (Accommodates 1/2, 1/3 and 1/6 Size Pans)	Undercounters, Worktops, Prep Tables with Drawers & CRES Models	\$40
HS-4009	12" Rail Divider Bar	Prep Tables	\$25
HS-5069	Sandwich Top Rail Adapter Bar - 12.6" x 1.0" (front to back)	Sandwich Top & Mega Top Prep Tables	\$25
HS-5280	Full Size Pan Adapter Bar for CRMR27-8 Rail	Sandwich Top Prep Tables	\$40
HS-5281	Full Size Pan Adapter Bar for SR36A-10 Rail	Sandwich Top Prep Tables	\$40
HS-5075	Stainless Back - 27" Horizontal Models (factory installed only)	Refrigerator	\$370
HS-5171	Stainless Back - 27" Horizontal Models (factory installed only)	Freezer & Prep	\$370
HS-5277	Stainless Back - 36" Horizontal Models (factory installed only)	Refrigerator, Freezer	\$430
HS-5076	Stainless Back - 48" Horizontal Models (factory installed only)	Refrigerator, Freezer & Prep	\$480
HS-5085	Stainless Back - 60" Horizontal Models (factory installed only)	Refrigerator	\$550
HS-5170	Stainless Back - 60" Horizontal Models (factory installed only)	Freezer & Prep	\$550
HS-5086	Stainless Back - 72" Horizontal Models (factory installed only)	Refrigerator & Prep	\$630
HS-5112	Stacking Kit - CRMR27 & CRMF27	Undercounters	\$390
HS-5184	All Mega Top divider front to back	Mega Top Prep Tables	\$35
HS-5185	All Mega Top & Sandwich Prep 27-8 divider side to side (outer)	Sandwich Top & Mega Top Prep Tables	\$25
HS-5186	Mega Top 18M & 30M divider side to side (center)	Mega Top Prep Tables	\$25
HS-5187	Sandwich Prep 27-8 divider front to back	Sandwich Top Prep Tables	\$25
HS-5188	Sandwich Prep 48-8 and 12, 16, 18 pan openings divider front to back	Sandwich Top Prep Tables	\$25
HS-5189	Sandwich Prep 48-8 and 12, 16, 18 pan openings side to side (outer)	Sandwich Top Prep Tables	\$25
HS-5190	Sandwich Prep 12 &16 pan openings side to side (center)	Sandwich Top Prep Tables	\$25
HS-5191	Sandwich Prep 18 pan openings side to side (outer)	Sandwich Top Prep Tables	\$40
HS-5192	Sandwich Prep 18 pan openings side to side (center)	Sandwich Top Prep Tables	\$40
HS-5453	Heated Condensate Pan Kit (Steelheart)	≥46" Undercounter, Worktop and Prep Tables	\$380



## HOSHIZAKI. BEYOND STRONG.

### HOSHIZAKI AMERICA, INC.

618 Hwy. 74, South, Peachtree City, GA 30269 TEL 800-438-6087 | FAX 800-345-1325 hoshizakiamerica.com

Item #40067 I 02-19-19

